Global Headquarters

GOOD WILL INSTRUMENT CO., LTD.

No.7-1, Jhongsing Road, Tucheng Dist., New Taipei City 236, Taiwan T +886-2-2268-0389 F +886-2-2268-0639 E-mail: marketing@goodwill.com.tw

China Subsidiary

GOOD WILL INSTRUMENT (SUZHOU) CO., LTD.

No. 521, Zhujiang Road, Snd, Suzhou Jiangsu 215011 China T +86-512-6661-7177 F +86-512-6661-7277 E-mail: marketing@instek.com.c

Malaysia Subsidiary

GOOD WILL INSTRUMENT (SEA) SDN. BHD.

No. 1-3-18, Elit Avenue, Jalan Mayang Pasir 3, 11950 Bayan Baru, Penang, Malaysia T +604-6111122 F +604-6115225 E-mail: sales@goodwill.com.my

Europe Subsidiary

GOOD WILL INSTRUMENT EURO B.V.

De Run 5427A, 5504DG Veldhoven, THE NETHERLANDS T +31 (0)40-2557790 F+31 (0)40-2541194

U.S.A. Subsidiary

INSTEK AMERICA CORP.

5198 Brooks Street Montclair, CA 91763, U.S.A. T +1-909-399-3535 F +1-909-399-0819 E-mail: sales@instekamerica.com

Japan Subsidiary

TEXIO TECHNOLOGY CORPORATION.

7F Towa Fudosan Shin Yokohama Bldg., 2-18-13 Shin Yokohama, Kohoku-ku, Yokohama, Kanagawa, 222-0033 Japan T +81-45-620-2305 F +81-45-534-7181

E-mail: info@texio.co.ip

Korea Subsidiary GOOD WILL INSTRUMENT KOREA CO., LTD.

Room No.503, Gyeonginro 775 (Mullae-Dong 3Ga, Ace Hightech-City B/D 1Dong), Yeongduengpo-Gu, Seoul 150093, Korea. T +82-2-3439-2205 F +82-2-3439-2207 E-mail: gwinstek@gwinstek.co.kr











PEL-3000/3000H Series

Programmable D.C. Electronic Load

FEATURES

- Operating Voltage (DC): 0~150V(PEL-3000)/0~800V(PEL-3000H)
- Operating Mode: C.C/C.V/C.R/C.P/C.C+C.V/C.R+C.V/C.P+C.V
- Parallel Connection of Inputs for Higher Capacity (Max: 9,450W)
- Support of High Slew Rate : Max 16A/μs(PEL-3000)/0.84A/μs(PEL-3000H)
- Run Program Function (Go/NoGo Test)
- Sequence Function for High Efficient Load Simulations
- Dynamic (Switching) Function: 0.0166Hz~20kHz
- Soft Start Function: Off/On (1~200ms, Res. 1ms)
- Adjustable OCP/OVP/OPP/UVP Setting
- Short Circuit Function
- Timer Function: Elapsed Time of Load on
- Cut Off Time (Auto Load Off Timer): 1s to 999h 59min 59s or Off
- External Channel Control/Monitoring Via Analog Control Connector
- Setup Memories: 100 sets
- 3.5 Inch TFT LCD Display
- Multi Interface : USB 2.0 Device/Host, RS-232, GPIB (Optional)



Flexible Power Combinations, High-Speed and Versatile Load Simulations

The PEL-3000 Series, a single-channel, programmable D.C. electronic load with 0.01mA current resolution and $16A/\mu$ s current Slew Rate, is very ideal for testing server power supply and SPS (Switching Power Supply) for commercial and industrial computers. For a heavy-duty device like cloud ecosystem running 24-hour nonstop operations, a stable and high-power power supply, ranging from 350W to 1500W, is required to maintain the normal operation of server, Hub, and the equipment of data storage and internet communications. Owing to the increasing demand of data transmission and large scale data storage of telecommunications systems, the infrastructure of internet communications is in the pace of rapid expansion. This has greatly boosted the market demand of telecommunications equipment powered by power supply of 2000W and above. The flexible power combination of PEL-3000 Series meets the test requirements of present high-power power supply. The PEL-3000H Series programmable DC Electronic load, which not only inherited functions and features from the PEL-3000 Series but providing three current ranges for all PEL-3000H Series and adding voltage monitor BNC terminals on the front panel. The PEL-3000H Series, a single-channel, programmable D.C. electronic load with 800V and $0.84A/\mu$ s current Slew Rate, is ideal for the test of the high voltage devices such as the EV & HEV in-vehicle chargers, DC/DC converters or high-voltage batteries. With respect to battery testing applications such as rechargeable battery for electrical tools, battery module and automobile battery, PEL-3000(H) Series has three stand-alone models to offer including 175W, 350W, 1050W and Booster. By connecting Booster 2100W units with master units, the maximum load capacity of the whole system can reach 9,450W. Hence, the PEL-3000(H) Series fulfills various power testing requirements including medium to low power or high-power power supply.

The PEL-3000(H) Series has seven operating modes and three operating functions. Among the seven operating modes, four of them are basic operating modes, including constant current, constant voltage, constant resistance, and constant power, and the other three are advanced operating modes including constant current + constant voltage, constant resistance + constant voltage, and constant power + constant voltage. Users must first select operating mode and then operating function based upon the test requirements. Static, Dynamic and Sequence operating functions can be applied to different testing conditions including a fixed load level, switching between two levels or switching among more than two levels. Sequence function is divided into Fast Sequence and Normal Sequence according to the test time of each step. Both Dynamic and Sequence are to assist users to simulate the genuine load change. For instance, PEL-3000(H) Series can simulate HEV current consumption to make sure that automobile battery can supply HEV with sufficient power need on the road. By so doing, manufacturers can elevate product quality and reliability.

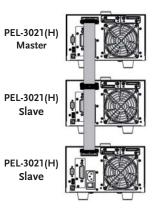
The Soft Start function of the PEL-3000(H) Series can set current rise time for the moment PEL-3000(H) Series is turned on to reduce the abnormal situation of the voltage drop of power supply under test. The adjustable Under Voltage Protection (UVP), GO/NO GO voltage input monitoring function, current monitoring function and Timer Function to control load activation time can be jointly applied to the characteristic tests of battery bleeding to avoid battery damage during bleeding operation. Based upon the functionalities described above, the PEL-3000(H) Series can test a vast variety of power supply ranging from the fundamental static sink current to complex dynamic load simulations so as to enhance product quality and reliability.

The single unit D.C Electronic Load of PEL-3000(H) Series

The PEL-3000(H) Series is a high speed, single channel and programmable D.C. electronic load and its power, functionality, parallel combination and size are listed on the following chart:

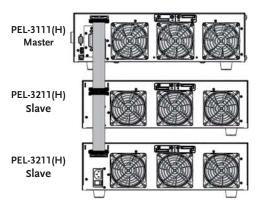
MODEL	PEL-3021(H)	PEL-3041(H)	PEL-3111(H)	PEL-3211(H)
Power	175W	350W	1,050W	2,100W Booster
Function	Full-function Single Unit	Full-function Single Unit	Full-function Single Unit	No control panel, can not be operated alone
Parallel	Parallel with same model, 5 units the	Parallel with same model, 5 units the	Parallel with same model, 5 units the maximum	Parallel with PEL-3111(H)
Combination	maximum	maximum	Parallel with the maximum of four PEL-3211 (H)s	
Size	Half Rack	Half Rack	Full Rack	Full Rack

OPERATING FUNCTION FOR MASTER AND SLAVE IN PARALLEL



Three PEL-3021(H) in Parallel

PEL-3000(H) Series connects with loads via MIL 20-pin interface and connecting cables to designate a master to control other slave units in parallel. One PEL-3111(H) and four PEL-3211(H) in parallel provide the maximum power of 9,450W.

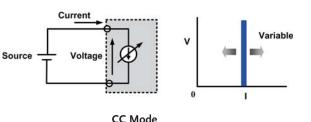


One PEL-3111(H) connects with two PEL-3211(H) in Parallel

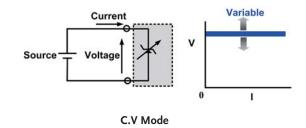
Parallel arrangement allows users to flexibly select and apply different power arrangement which enhances equipment utilization efficiency to save R&D cost.

B. OPERATING MODE

The PEL-3000(H) series provides four fundamental operating modes and three add-on modes of CC, CR and CP separately combining with CV. Users can set different load condition under different operating modes such as setting operating range for load level, Current Slew Rate, input voltage and load current.

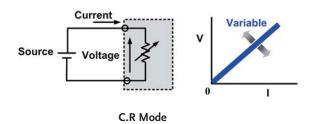


Under constant current mode, electronic load will sink the amount of current users has set. Different current settings via CC mode allow users to test the voltage changes of DC power supply which is called load regulation test.

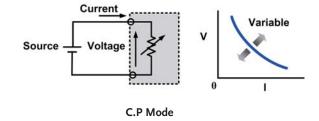


Under constant voltage mode, electronic load will sink sufficient current to regulate the voltage source to the set value. This mode allows users not only to test current limit function of power supply, but also to simulate battery operation in testing battery chargers.

The input voltage range has two levels - high and low. The load current operating range has three levels - high, medium and low current levels which possess different resolution to meet test requirements of different power product specifications.

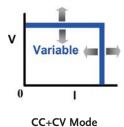


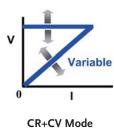
Under constant resistance mode, electronic load will sink load current, which is linearly direct proportion to input voltage. This mode can be utilized in testing voltage or the activation and current limit of power supply.

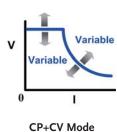


Under constant power mode, electronic load will sink load current, which is indirect proportion to input voltage to reach preset constant power requirement. Hence, the changes of input voltage will have indirect proportion effect on current sinking so as to reach constant power control.

Good Will Instrument Co., Ltd. | Simply Reliable | Good Will Instrument Co., Ltd. |







+CV mode can be selected under CC, CR or CP mode. When +CV mode function is turned on and electronic load sinks more current than the maximum current of power supply under test, electronic load will automatically switch to CV mode. It is because that the current sunk is the maximum current of power device. Therefore,

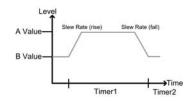
power supply will switch to CC mode and PEL-3000(H) will switch to CV mode to limit electronic load from sinking the total current of power supply so as to prevent power supply under test from damaging. Electronic load will cease operation once the voltage of DUT is lower than the set voltage under +CV mode.

C. THREE OPERATING FUNCTIONS

The PEL-3000(H) series, according to different test conditions, step or continuous changes, test speeds, and selectable modes, has three operating functions: Static, Dynamic and Sequence, which can be separately applied on a fixed load test; between two loads; or among more than two loads. Detailed descriptions of these functions are as follows:

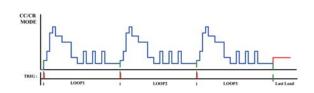
Static function provides a fixed load to test output stability of power supply. Switching load value A to B will be manually operated. Under Dynamic function, two test conditions can be switched automatically and every set of parameter includes Level, Timer and Slew Rate. Timer can be set to the fastest of 25µs to accommodate response time of different power supply and assist testing power supply output status when load is unstable in order to enhance products' reliability and quality.

Operation	Static	Dynamic	Sequence			
Function	Static	Dynamic	F	ast	Normal	
Operating Condition Selection	Single fixed condition	Selection between two conditions	Selection among more than two conditions		Selection from more than two conditions	
Operating Modes	All modes	Two conditions using same mode CR, CC,CP modes	Each condition must use same mode Support CC or CR mode		Each condition using different modeAll modes	
Adjustable Condition Setting	A/B ValueSlew Rate	• Level 1/Level 2 • Timer 1/Timer 2 (25µs) • Slew Rate 1/Slew Rate 2	LevelTimerSlew Rate	Others	LevelTimerSlew Rate	Others
Sequence Step Combination	N/A	N/A	• 1 Sequence • 1,000 steps	• 25µs/step • Res. 1µs	10 Sequence1,000 steps	• 10µs/step • Res. 10µs
Other Functions	N/A	N/A	Trigger Out fun	ction	Trigger Out fundRamp function	ction



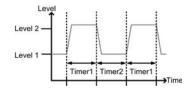
Static Mode

In Sequence function, waveforms of load current edited by Fast Sequence are steps and every step can reach the fastest of 25µs




Fast Sequence Diagram

Normal Sequence provides RAMP function to users, according to their requirements, to select between slope and step method under set time to sink current.



Dynamic Mode

to provide the high slew rate for electronic loads.

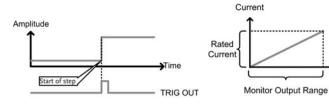


Normal Sequence Diagram

By applying a complete sequence editing function, users can control electronic load without using a computer or writing a program so as to save cost and time of R&D.

TRIGGER SIGNAL AND CURRENT MONITORING (IMON)





BNC connectors on the front panel

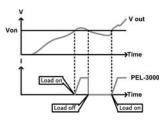
The front panel of PEL-3000(H), via BNC connectors provides two output signals, which are Trigger Signal and IMON. Under Dynamic or Sequence function, the moment the load current setting is changed BNC on the front panel will output a 4.5V and $2\mu s$ pulse voltage. This trigger signal can be set to open or close for every step. Users can use trigger signal to synchronize other devices inside the system.

TRIG OUT = ON

IMON OUTPUT

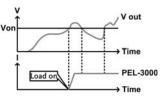
Current monitoring signals, using a BNC connector to compare with the full scale of real load current, output $0 \sim 1V(0\sim10V)$ for PEL-3000H) at high and low current levels and $0 \sim 0.1V(0\sim1V)$ for PEL-3000H) at medium current level. Therefore, users can monitor load current change without using current probe to save cost.

VON VOLTAGE AND VON LATCH FUNCTION



Von Latch = OFF

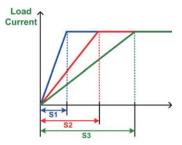
Von Voltage is the threshold voltage for electronic load to activate or terminate sinking current. When Von Latch is set to off, electronic load operation will be activated if input voltage is higher than Von Voltage and electronic load operation will be terminated if input voltage is lower than Von Voltage. When Von



Von Latch = ON

Latch is set to on, electronic load operation will be activated if input voltage is higher than Von Voltage and will continue operation even input voltage is lower than Von Voltage. Von Voltage function can test the transient maximum current capability provided by power supply.

F. SOFT START



Three different load waveforms of Soft Start Time

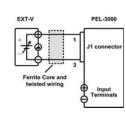
Soft Start regulates the time of current rising from 0 to preset value during the moment load is activated. This function is to prevent voltage from dropping due to the fast transient rising speed of load current. Sudden voltage drop will result in an unsuccessful activation of electronic load or DUT and a damaged DUT.

G. PROTECTION MODES

Protection Functions	ОСР	OVP	OPP	ОТР	UVP	RVP
Adjustable Thresholds	✓	1	✓	Fixed	✓	N/A
Load Off	✓	✓	✓	N/A	✓	Fixed
Limit Function	✓	N/A	✓	N/A	N/A	N/A

The PEL-3000(H) Series provides many protective functions including over current protection (OCP), over voltage protection (OVP), over power protection (OPP), over temperature protection (OTP) and under voltage protection (UVP). Except for OTP, all thresholds of protective functions are adjustable. When protective function is activated, electronic load will send out warning signal and terminate operation. Other than protective functions, Limit function can also be utilized to maintain electronic load in operation at a preset value. The related settings and selections are as above: Take UVP as an example. In battery bleeding tests, electronic load will cease operation if battery voltage is lower than the set protective threshold value in order to prevent battery from over bleeding.





Rear Panel

External Voltage Connection

function, which allows users to connect J1 and J2 MIL 20 pin standard connectors on the rear panel to input voltage or to connect resistance to control electronic load operation. Input voltage is limited to the range of 0 ~ 10V; connecting resistance

The PEL-3000(H) Series provides the external analog channel control is limited to the range of $0\Omega \sim 10 k\Omega$; and related to load level are 0~100%. For instance, when operating PEL-3021under CC mode and 35A, external input voltage is 1V and sink current is 3.5A. Users can integrate this function into test system and utilize signals generated from the test system to control PEL-3000(H) Series.

BATT TEST AUTOMATION







BATT Test Automation Editing

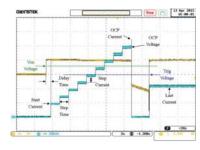
Waveform of TEST Result

Sample of Data Log

discharge applications with more flexible discharge stop time setting as well as rise and fall Slew Rate for discharge current settings. Under CP, CC or CR mode, the conditions for stop

The built-in BATT Test Automation of PEL-3000(H) provides battery discharge can be set respectively. For instance, set the input voltage for stop discharge current, the execution time for discharge current or total discharge current*time (AH) to satisfy the verification of battery capability.

OCP TEST AUTOMATION



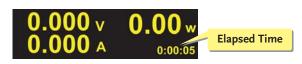
OCP test Automation for DUT(Power Supply), provide users with high resolution OCP measurement values to verify DUT's OCP activation point. It also provides users with measurement results so as to help them determine whether DUT's actual OCP activation point meets the regulations. It can test the value of OCP by setting load current increment from start current to stop current. OCP's activation point can be accurately measured.

OPP TEST AUTOMATION



OPP test Automation for DUT(Power Supply), provide users with high resolution OPP measurement values to verify DUT's OPP activation point. It also provides users with measurement results so as to help them determine whether DUT's actual OPP activation point meets the regulations. It can test the value of OPP by setting power increment from start power to stop power. OPP's activation point can be accurately measured.

TIMER FUNCTIONS



Elapsed Time

The PEL-3000(H) Series provides count time and cut off time functions. The display screen will show present activation time when electronic load is activated. When electronic load operation is terminated count time will stop and the total operation time will be shown on the display screen.

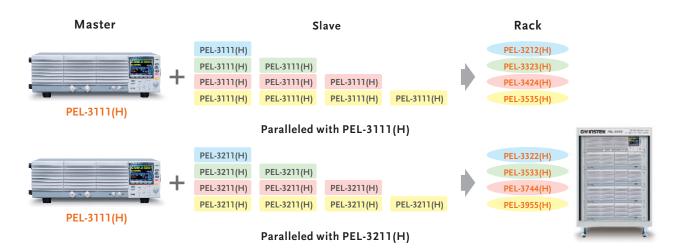
The activation time of cut off time can be set to the maximum length of 999h 59min 59s. When electronic load is activated

Cut Off Time Time Up **Voltage at Cut Off Time** Voltage: 5.1223V Enter

Voltage at Cut Off Time

this function will start counting time. Electronic load will cease operation (load off) and show the final input voltage on the screen when preset time is reached. Timer function can provides information and application related to time. Users can obtain the total time of limiting electronic load operation to increase the agility of electronic load tests.

MATER/SLAVE PARALLEL CONTROL



PEL-3111(H) can be used as either master or Slave. PEL-3111(H) can also be connected in parallel with PEL-3211(H) (Booster unit). Customers, based upon their DUT requirements, can collocate different models to meet their power requirements. The system collocation connection and terminals are all copper bar structure. System Rack is also available. When the Master/Slave control mode is selected, Master will automatically calculate current sunk as soon as load has been activated. The system will automatically

distribute current to each Master/Slave unit. For Master/Slave parallel collocation, users only enter settings and edit programs on Master. Logically speaking, Master/Slave parallel collocation can be regarded as one single load unit. Therefore, this collocation can safely provide load capacity with actual current and power in the respective level. Parallel collocation can also meet different current and power requirements.

RACK MODEL COLLOCATION AND RATED POWER

Model	PEL-3322	PEL-3533	PEL-3744	PEL-3955
Model	1 LL-3322	I EE-3333	1 66-37-44	I EE-3333
Watt	3150W	5250W	7350W	9450W
Current	0~630A	0~1050A	0~1470A	0~1890A
Collocation	PEL-3111+PEL-3211	PEL-3111+PEL-3211 x 2	PEL-3111+PEL-3211 x 3	PEL-3111+PEL-3211 x 4

Model				
Watt	2100W	3150W	4200W	5250W
Current	0~420A	0~630A	0~840A	0~1050A
Collocation	PEL-3111 x 2	PEL-3111 x 3	PEL-3111 x 4	PEL-3111 x 5


Model	PEL-3322H	PEL-3533H		
Watt	3150W	5250W	7350W	9450W
Current	0~157.5A	0~262.5A	0~367.5A	0~472.5A
Collocation	PEL-3111H+PEL-3211H	PEL-3111H+PEL-3211H x 2	PEL-3111H+PEL-3211H x 3	PEL-3111H+PEL-3211H x 4

Model				PEL-3535H
Watt	2100W	3150W	4200W	5250W
Current	0~105A	0~157.5A	0~210A	0~262.5A
Collocation	PEL-3111H x 2	PEL-3111H x 3	PEL-3111H x 4	PEL-3111H x 5

Good Will Instrument Co., Ltd. | Simply Reliable Simply Reliable | Good Will Instrument Co., Ltd.

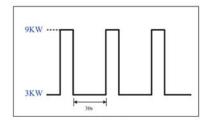
SUCCESS CASE OF HIGH POWER MODEL IN PARALLEL

Load's Waveform Shown on Right Diagram:



Connection Diagram of Application

Some large power supply system has a stable load of 3kW under the normal duty operation and its dynamic load of transient peak will reach 9kW. This system uses PEL-3955 to simulate load patterns so as to assist engineers in analyzing and testing DUT. The procedures:



Example the Waveform of Load

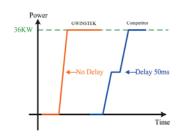
- * Select load mode as CC or CP
- * Select appropriate operational level: Both I & V range in High
- * Select operational mode as Dynamic mode or Sequence
- * Set related load arguments sequentially Level1, Level2, Slew Rate and Duration Time
- * If Sequence is selected, each segment's load condition must be set according to users' requirements
- * Execute load operation

P. HIGH POWER MODEL AUGMENTATION AND PARALLEL

To meet customers' larger sink current, larger power and flexible application of electronic load requirements, the design concept of the PEL-3000 series not only meets the requirement of low power products with high resolution, but also supports the measurement of high power and large current. Single unit of the series can satisfy various load conditions. For higher power

requirements, users can consider purchasing additional Slave control system to collocate the system in parallel through system connection. For operating PEL-3955 (1.5~150V/1890A/9.45kW), six units of PEL-3955 are arranged in parallel to reach load capacity of 56.7kW. Bus bar connection can guarantee the safety of large power and large current operations.

LARGER POWER MODEL DYNAMIC SYNCHRONIZATION CONTROL



Waveform of power load

To ensure each Rack can execute synchronized parallel load operation and to simulate the real dynamic load operation. The orange curve of the above diagram shows PEL-3955 executing dynamic synchronized control under external parallel. Comparing with other electronic loads in parallel, the PEL-3000 series does not delay. PEL-3955, with its superior performance and distinct characteristics, has been widely used as test and verification

equipment in the power test field. In addition to single unit electronic load of 1kW, larger power models have power outputs including 3kW/5kW/7kW/9kW/18kW/27kW/36kW/54kW, which provide the most important test and verification platform for R&D and QA in the fields of server power system, communications power system, hybrid power pack, solar power module.

PANEL INTRODUCTION

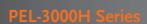






PFL-3000 Series

- 1. ON / STBY
- 2. LCD Display
- 3. Function Keys
- 4. Operation Key
- 5. Front Panel Input Terminals
- 6. I MON, TRIG OUT Terminals
- 7. Rear Panel Inputs Terminals
- 8. Frame Control Ports, J1, J2
- 9. GPIB
- 10. RS232C Port
- 11. USB Port



- 1. ON / STBY
- 2. LCD Display
- 3. Function Keys
- 4. Operation Key
- 5. Front Panel Input Terminals
- 6. VMON, I MON, TRIG OUT Terminals
- 7. Rear Panel Inputs Terminals
- 8. Frame Control Ports, J1, J2
- 9. GPIB
- 10. RS232C Port
- 11. USB Port
- 12. Variable Resistors

Good Will Instrument Co., Ltd. | Simply Reliable | Good Will Instrument Co., Ltd. | Simply Reliable

Model			PEL-3021	PEL-3041	PEL-3111	PEL-3211
Voltage			0V~150V	0V~150V	0V~150V	0V~150V
Current			35A	70A	210A	420A
Power Input Resistance			175W 500 kΩ	350W 500 kΩ	1050W 500 kΩ	2100W N/A
Min. Operating			0.75V@17.5A	0.75V@35A	0.75V@105A	0.75V@210A
Voltage(DC)(Typ.)			1.5V@35A	1.5V@70A	1.5V@210A	1.5V@420A
CONSTANT CURRENT MOD						
Operating Range	Н,М,		0~35A 0~3.5A 0~0.35A	0~70A 0~7A 0~0.7A	0~210A 0~21A 0~2.1A	420A
Accuracy of Setting	Н,М,		±(0.2 % of set + 0.1 % of f.s*1) + Vin ^{*2} /500 kΩ		±(1.2% of set+1.1% of f.s
Accuracy of Setting(Parallel)	Н,М,		\pm (1.2% of set +1.1% of f.s.*3)			±(1.2% of set+1.1% of f.s
Resolution	Н,М,	L	1mA 0.1mA 0.01mA	2mA 0.2mA 0.02mA	10mA 1mA 0.1mA	N/A
CR MODE			00.000.00	16.65705.000.5	7.40.007.55.0.4.5	
Operating Range		н	23.3336S~400μS (42.857mΩ~2.5kΩ)	46.6672S~800μS (21.428mΩ~1.25kΩ)	140.0016S~2.4mS (7.1427mΩ~416.6667Ω)	
		\vdash	2.33336S~40µS	4.6667S~80μS	14.0001S~242.4μS	28.0002s~484.8μs
	Range	М	$(428.566 \text{m}\Omega \sim 25 \text{k}\Omega)$	4.00073~80μ3 (214.28mΩ~12.5kΩ)	$(71.427 \text{m}\Omega \sim 4.16667 \text{k}\Omega)$	$(35.7135m\Omega {\sim} 2.08334\Omega)$
		\vdash	0.233336S~4µS	0.46667S~8µS	1.40001S~24.24µS	
		L	(4.28566Ω~250kΩ)	(2.1428Ω~125kΩ)	$(714.27 \text{m}\Omega \sim 41.6667 \text{k}\Omega)$	
Accuracy of Setting	Н,М,	\vdash	±(0.5 % of set*6 + 0.5 % of f.s	,	(**************************************	±(1.2% of set +1.1% of f.s)
Parallel	11,111,		$\pm (1.2 \% \text{ of set} + 1.1 \% \text{ of f.s}^{*3})$) + VIII /300K22		±(1.270 01 3ct 11.170 01 1.3)
	Н,М,	-	400μS 40μS 4μS	800μS 80μS 8μS	2.4mS 240μS 24μS	N/A
Resolution CONSTANT VOLTAGE MODE			400μ3 40μ3 4μ3	800μ3 80μ3 8μ3	2.4mS 240μS 24μS	N/A
CONSTANT VOLIAGE MODE	_	н	1.5V~150V			1.5V~150V
Operating Range	Range		1107 1207			
		L	1.5V~15V			1.5V~15V
Accuracy of Setting	H,L		\pm (0.1 % of set + 0.1 % of f.s)			N/A
Resolution	H,L		10mV/1mV			IN/A
CONSTANT POWER MODE						
Operating Range		Н	17.5W~175W	35W~350W	105W~1050W	210W~2100W
	Range	М	1.75W~17.5W	3.5W~35W	10.5W~105W	21W~210W
		L	0.175W~1.75W	0.35W~3.5W	1.05W~10.5W	2.1W~21W
Accuracy of Setting	Н,М,		±(0.6 % of set *5 + 1.4 % of f.s	:*3\		
Resolution	Н,М,		10mW 1mW 0.1mW	10mW 1mW 0.1mW	100mW 10mW 1mW	N/A
PARALLEL Mode	п, IVI,		TOTTIW TITIW O.TITIW	TORIW TRIW O.TRIW	TOOMW TOMW THIW	
Capacity			875W	1750W	5250W	PEL-3111 with 4 booster
				173011	3230W	units : Max 9.45kW
SLEW RATE						
Operation Mode			CC, CR	CC, CR	CC, CR	N/A
Setting Range		н	2.5mA/μs~2.5A/μs	5mA/μs~5A/μs	16mA/μs~16A/μs	16mA/μs~16A/μs
(CC mode)	Range	М	250μA/μs~250mA/μs	500μA/μs~500mA/μs	1.6mA/μs~1.6A/μs	1.6mA/μs~1.6A/μs
		L	25μA/μs~25mA/μs	50μA/μs~50mA/μs	160μA/μs~160mA/μs	N/A
						,
Setting Range	_	Н	250μA/μs~250mA/μs	500μA/μs~500mA/μs	1.6mA/μs~1.6A/μs	1.6mA/μs~1.6A/μs
(CR Mode)	Range	М	25μA/μs~25mA/μs	50μA/μs~50mA/μs	160μA/μs~160mA/μs	160μA/μs~160mA/μs
		L	2.5μA/μs~2.5mA/μs	5μA/μs~5mA/μs	16μA/μs~16mA/μs	N/A
Accuracy of Setting	H,M,L	.	±(10 % of set*9 + 5μs)			N/A
Resolution			1m / (250m / 25 / / -)	2mA(500mA~5A/μs)	6mA(1.6A~16A/μs)	
		- 1	1mA(250mA~2.5A/μs)		σιτικ(1.οκ-1οκ/μ3)	
			100μA(25mA~250mA/μs)	200μA(50mA~500mA/μs)	600μA(160mA~1.6A/μs)	
			100μA(25mA~250mA/μs) 10μA(2.5mA~25mA/μs)	200μA(50mA~500mA/μs) 20μA(5mA~25mA/μs)	600μA(160mA~1.6A/μs) 60μA(16mA~160mA/μs)	N/A
			100μA(25mA~250mA/μs) 10μA(2.5mA~25mA/μs) 1μA(250μA~2.5mA/μs)	200μA (50mA~500mA/μs) 20μA (5mA~25mA/μs) 2μA (500μA~5mA/μs)	600μA(160mA~1.6A/μs) 60μA(16mA~160mA/μs) 6μA(1.6mA~16mA/μs)	N/A
			100μA(25mA~250mA/μs) 10μA(2.5mA~25mA/μs) 1μA(250μA~2.5mA/μs) 100nA(25μA~250μA/μs)	200μλ(50mA~500mA/μs) 20μΑ(5mA~25mA/μs) 2μΑ(500μΑ~5mA/μs) 200nA(50μΑ~500μΑ/μs)	600μA(160mA~1.6A/μs) 60μA(16mA~160mA/μs) 6μA(1.6mA~16mA/μs) 600nA(160μA~1.6mA/μs)	N/A
METER			100μA(25mA~250mA/μs) 10μA(2.5mA~25mA/μs) 1μA(250μA~2.5mA/μs)	200μA (50mA~500mA/μs) 20μA (5mA~25mA/μs) 2μA (500μA~5mA/μs)	600μA(160mA~1.6A/μs) 60μA(16mA~160mA/μs) 6μA(1.6mA~16mA/μs)	N/A
METER Voltmeter	Accuracy		100μA(25mA~250mA/μs) 10μA(2.5mA~25mA/μs) 1μA(250μA~2.5mA/μs) 100nA(25μA~250μA/μs) 10nA(2.5μA~25μA/μs)	200μA(50mA~500mA/μs) 20μA(5mA~25mA/μs) 2μA(500μA~5mA/μs) 2μA(500μA~50μA/μs) 200nA(50μA~500μA/μs) 20nA(5μA~50μA/μs)	600μA(160mA~1.6A/μs) 60μA(16mA~160mA/μs) 6μA(1.6mA~16mA/μs) 600nA(160μA~1.6mA/μs)	N/A
Voltmeter Ammeter	Accuracy		100μA(25mA-250mA/μs) 10μA(2.5mA-25mA/μs) 1μA(250μA-2.5mA/μs) 100nA(25μA-250μA/μs) 10nA(2.5μA-25μA/μs) ±(0.1 % of rdg + 0.1 % of f.s) ±(0.2 % of rdg + 0.3 % of f.s)	200μA(50mA~500mA/μs) 20μA(5mA~25mA/μs) 2μA(500μA~5mA/μs) 200nA(50μA~500μA/μs) 20nA(5μA~50μA/μs)	600μA(160mA~1.6A/μs) 60μA(16mA~160mA/μs) 6μA(1.6mA~16mA/μs) 600nA(160μA~1.6mA/μs)	N/A
Voltmeter Ammeter Ammeter(Parallel Operation)	,		100μA(25mA-250mA/μs) 10μA(2.5mA-25mA/μs) 1μA(250μA-2.5mA/μs) 100nA(25μA-250μA/μs) 10nA(2.5μA-25μA/μs) ±(0.1 % of rdg + 0.1 % of f.s)	200μA(50mA~500mA/μs) 20μA(5mA~25mA/μs) 2μA(500μA~5mA/μs) 200nA(50μA~500μA/μs) 20nA(5μA~50μA/μs)	600μA(160mA~1.6A/μs) 60μA(16mA~160mA/μs) 6μA(1.6mA~16mA/μs) 600nA(160μA~1.6mA/μs)	
Voltmeter Ammeter Ammeter(Parallel Operation) DYNAMIC MODE	Accuracy		$\begin{array}{l} 100\mu\text{A}(25\text{mA}-250\text{mA}/\mu\text{s}) \\ 10\mu\text{A}(2.5\text{mA}-25\text{mA}/\mu\text{s}) \\ 1\mu\text{A}(250\mu\text{A}-2.5\text{mA}/\mu\text{s}) \\ 100\text{nA}(25\mu\text{A}-250\mu\text{A}/\mu\text{s}) \\ 100\text{nA}(2.5\mu\text{A}-25\mu\text{A}/\mu\text{s}) \\ 10\text{nA}(2.5\mu\text{A}-25\mu\text{A}/\mu\text{s}) \\ \\ \pm (0.1\%\ \text{of}\ \text{rdg} + 0.1\%\ \text{of}\ \text{f.s}) \\ \\ \pm (0.2\%\ \text{of}\ \text{rdg} + 0.3\%\ \text{of}\ \text{f.s}) \\ \\ \pm (1.2\%\ \text{of}\ \text{rdg} + 1.1\%\ \text{of}\ \text{f.s.}) \end{array}$	200μA(50mA~500mA/μs) 20μA(5mA~25mA/μs) 2μA(500μA~5mA/μs) 200nA(50μA~500μA/μs) 20nA(5μA~50μA/μs)	600μA(160mA~1.6A/μs) 60μA(16mA~160mA/μs) 6μA(1.6mA~16mA/μs) 600nA(160μA~1.6mA/μs)	
Voltmeter Ammeter Ammeter(Parallel Operation) DYNAMIC MODE Operation Mode	Accuracy		$\begin{array}{c} 100\mu\text{A}(25\text{mA}-250\text{mA}/\mu\text{s}) \\ 10\mu\text{A}(2.5\text{mA}-25\text{mA}/\mu\text{s}) \\ 1\mu\text{A}(250\mu\text{A}-2.5\text{mA}/\mu\text{s}) \\ 100\text{nA}(25\mu\text{A}-250\mu\text{A}/\mu\text{s}) \\ 100\text{nA}(2.5\mu\text{A}-25\mu\text{A}/\mu\text{s}) \\ \hline \pm (0.1\%\text{ of rdg} + 0.1\%\text{ of f.s}) \\ \pm (0.2\%\text{ of rdg} + 0.3\%\text{ of f.s}) \\ \pm (1.2\%\text{ of rdg} + 1.1\%\text{ of f.s.}) \\ \hline \text{CC and CR} \end{array}$	200μA(50mA~500mA/μs) 20μA(5mA~25mA/μs) 2μA(500μA~5mA/μs) 200nA(50μA~500μA/μs) 20nA(5μA~50μA/μs)	600μA(160mA~1.6A/μs) 60μA(16mA~160mA/μs) 6μA(1.6mA~16mA/μs) 600nA(160μA~1.6mA/μs)	
Voltmeter Ammeter Ammeter(Parallel Operation) DYNAMIC MODE Operation Mode T1 & T2	Accuracy		$\begin{array}{l} 100\mu\text{A}(25\text{mA}-250\text{mA}/\mu\text{s}) \\ 10\mu\text{A}(2.5\text{mA}-25\text{mA}/\mu\text{s}) \\ 10\mu\text{A}(2.5\text{mA}-2.5\text{mA}/\mu\text{s}) \\ 1\mu\text{A}(250\mu\text{A}-2.5\text{mA}/\mu\text{s}) \\ 100\text{nA}(25\mu\text{A}-250\mu\text{A}/\mu\text{s}) \\ 10\text{nA}(2.5\mu\text{A}-25\mu\text{A}/\mu\text{s}) \\ \\ \pm(0.1\ \%\ \text{of}\ \text{rdg} + 0.1\ \%\ \text{of}\ \text{f.s}) \\ \\ \pm(0.2\ \%\ \text{of}\ \text{rdg} + 0.3\ \%\ \text{of}\ \text{f.s}) \\ \\ \pm(1.2\%\ \text{of}\ \text{rdg} + 1.1\%\ \text{of}\ \text{f.s.}) \\ \\ \\ \text{CC}\ \text{and}\ \text{CR} \\ 0.025\text{mS}\sim10\text{mS}/\text{Res}: 1\mu\text{s}; 1 \\ \end{array}$	200μA(50mA~500mA/μs) 20μA(5mA~25mA/μs) 2μA(500μA~5mA/μs) 200nA(50μA~500μA/μs) 20nA(5μA~50μA/μs)	600μA(160mA~1.6A/μs) 60μA(16mA~160mA/μs) 6μA(1.6mA~16mA/μs) 600nA(160μA~1.6mA/μs)	
Voltmeter Ammeter Ammeter(Parallel Operation) DYNAMIC MODE Operation Mode T1 & T2 Accuracy	Accuracy		$\begin{array}{l} 100\mu\text{A}(25\text{mA}-250\text{mA}/\mu\text{s}) \\ 10\mu\text{A}(2.5\text{mA}-25\text{mA}/\mu\text{s}) \\ 10\mu\text{A}(2.5\text{mA}-2.5\text{mA}/\mu\text{s}) \\ 1\mu\text{A}(250\mu\text{A}-2.5\text{mA}/\mu\text{s}) \\ 100\text{nA}(25\mu\text{A}-250\mu\text{A}/\mu\text{s}) \\ 10\text{nA}(2.5\mu\text{A}-25\mu\text{A}/\mu\text{s}) \\ \\ \pm(0.1\ \%\ \text{of}\ \text{rdg} + 0.1\ \%\ \text{of}\ \text{f.s}) \\ \\ \pm(0.2\ \%\ \text{of}\ \text{rdg} + 0.3\ \%\ \text{of}\ \text{f.s}) \\ \\ \pm(1.2\%\ \text{of}\ \text{rdg} + 1.1\%\ \text{of}\ \text{f.s.}) \\ \\ \\ \text{CC}\ \text{and}\ \text{CR} \\ 0.025\text{mS}\sim10\text{mS}/\text{Res}:1\mu\text{s};1 \\ 1\mu\text{S}/1\text{ms} \pm100\text{ppm} \end{array}$	200μA(50mA~500mA/μs) 20μA(5mA~25mA/μs) 2μA(500μA~5mA/μs) 200nA(50μA~500μA/μs) 200nA(5μA~50μA/μs)	600μλ(160mA~1.6A/μs) 60μλ(16mA~160mA/μs) 6μλ(1.6mA~16mA/μs) 600nλ(160μA~1.6mA/μs) 60nλ(16μA~160μA/μs)	N/A
Voltmeter Ammeter Ammeter(Parallel Operation) DYNAMIC MODE Operation Mode T1 & T2 Accuracy Slew Rate	Accuracy Accuracy	Н	$\begin{array}{l} 100\mu\text{A}(25\text{mA}-250\text{mA}/\mu\text{s}) \\ 10\mu\text{A}(2.5\text{mA}-25\text{mA}/\mu\text{s}) \\ 10\mu\text{A}(2.5\text{mA}-2.5\text{mA}/\mu\text{s}) \\ 1\mu\text{A}(250\mu\text{A}-2.5\text{mA}/\mu\text{s}) \\ 100\text{nA}(25\mu\text{A}-250\mu\text{A}/\mu\text{s}) \\ 10\text{nA}(2.5\mu\text{A}-25\mu\text{A}/\mu\text{s}) \\ \\ \pm(0.1\ \%\ \text{of}\ \text{rdg} + 0.1\ \%\ \text{of}\ \text{f.s}) \\ \\ \pm(0.2\ \%\ \text{of}\ \text{rdg} + 0.3\ \%\ \text{of}\ \text{f.s}) \\ \\ \pm(1.2\%\ \text{of}\ \text{rdg} + 1.1\%\ \text{of}\ \text{f.s.}) \\ \\ \\ \text{CC}\ \text{and}\ \text{CR} \\ 0.025\text{mS}\sim10\text{mS}/\text{Res}: 1\mu\text{s}; 1 \\ 1\mu\text{S}/1\text{ms} \pm100\text{ppm} \\ \\ 2.5\text{mA}/\mu\text{s}\sim2.5\text{A}/\mu\text{s} \\ \end{array}$	200μA(50mA~500mA/μs) 20μA(5mA~25mA/μs) 2μA(500μA~5mA/μs) 200nA(50μA~500μA/μs) 200nA(5μA~50μA/μs) 20nA(5μA~50μA/μs)	600μλ(160mA~1.6A/μs) 60μλ(16mA~160mA/μs) 6μλ(1.6mA~16mA/μs) 600nλ(160μA~1.6mA/μs) 60nλ(16μA~160μA/μs)	N/A N/A 16mA/μs~16A/μs
Voltmeter Ammeter Ammeter(Parallel Operation) DYNAMIC MODE Operation Mode T1 & T2 Accuracy	Accuracy	H	$\begin{array}{l} 100\mu\text{A}(25\text{mA}-250\text{mA}/\mu\text{s}) \\ 10\mu\text{A}(2.5\text{mA}-25\text{mA}/\mu\text{s}) \\ 10\mu\text{A}(2.5\text{mA}-2.5\text{mA}/\mu\text{s}) \\ 1\mu\text{A}(250\mu\text{A}-2.5\text{mA}/\mu\text{s}) \\ 100\text{nA}(25\mu\text{A}-250\mu\text{A}/\mu\text{s}) \\ 100\text{nA}(2.5\mu\text{A}-25\mu\text{A}/\mu\text{s}) \\ \\ \hline \pm (0.1\ \%\ \text{of}\ \text{rdg} + 0.1\ \%\ \text{of}\ \text{f.s}) \\ \\ \pm (0.2\ \%\ \text{of}\ \text{rdg} + 0.3\ \%\ \text{of}\ \text{f.s}) \\ \\ \pm (1.2\%\ \text{of}\ \text{rdg} + 1.1\%\ \text{of}\ \text{f.s.}) \\ \\ \hline \text{CC}\ \text{and}\ \text{CR} \\ 0.025\text{mS}-10\text{mS}/\text{Res}: 1\mu\text{s}; 1 \\ 1\mu\text{S}/1\text{ms} \pm 100\text{ppm} \\ \\ 2.5\text{mA}/\mu\text{s}-2.5\text{A}/\mu\text{s} \\ \\ 250\mu\text{A}/\mu\text{s}-250\text{mA}/\mu\text{s} \\ \end{array}$	200μA(50mA~500mA/μs) 20μA(5mA~25mA/μs) 20μA(500μA~5mA/μs) 200nA(50μA~500μA/μs) 20nA(5μA~50μA/μs) 20nA(5μA~50μA/μs) ms~30s/Res : 1ms 5mA/μs~5A/μs 500μA/μs~500mA/μs	600μλ(160mA~1.6A/μs) 60μλ(16mA~160mA/μs) 6μλ(1.6mA~16mA/μs) 600nλ(160μA~1.6mA/μs) 60nλ(16μA~160μA/μs) 60nλ(16μA~160μA/μs)	N/A N/A 16mA/μs~16A/μs 1.6mA/μs~1.6A/μs
Voltmeter Ammeter Ammeter(Parallel Operation) DYNAMIC MODE Operation Mode T1 & T2 Accuracy Slew Rate (CC Mode)	Accuracy Accuracy	H M L	100μA(25mA~250mA/μs) 10μA(2.5mA~25mA/μs) 1μA(250μA~2.5mA/μs) 100nA(25μA~250μA/μs) 100nA(2.5μA~25μA/μs) 10nA(2.5μA~25μA/μs) ±(0.1 % of rdg + 0.1 % of f.s) ±(0.2 % of rdg + 0.3 % of f.s) ±(1.2% of rdg + 1.1% of f.s.) CC and CR 0.025mS~10mS/Res : 1μs ; 1 1μS/1ms ± 100ppm 2.5mA/μs~2.5A/μs 250μA/μs~250mA/μs	200μA(50mA~500mA/μs) 20μA(5mA~25mA/μs) 2μA(500μA~5mA/μs) 2μA(500μA~50μA/μs) 200nA(50μA~50μA/μs) 20nA(5μA~50μA/μs) ms~30s/Res : 1ms 5mA/μs~5A/μs 500μA/μs~50mA/μs	600μλ(160mA~1.6A/μs) 60μλ(16mA~160mA/μs) 6μλ(1.6mA~16mA/μs) 600nλ(160μA~1.6mA/μs) 60nλ(16μA~160μA/μs) 60nλ(16μA~160μA/μs)	N/A N/A 16mA/μs~16A/μs
Voltmeter Ammeter Ammeter(Parallel Operation) DYNAMIC MODE Operation Mode T1 & T2 Accuracy Slew Rate (CC Mode) Slew Rate	Accuracy Accuracy	H	100μA(25mA-250mA/μs) 10μA(2.5mA-25mA/μs) 10μA(2.5mA-25mA/μs) 1μA(250μA-2.5mA/μs) 100nA(25μA-250μA/μs) 10nA(2.5μA-25μA/μs) ±(0.1 % of rdg + 0.1 % of f.s) ±(0.2 % of rdg + 0.3 % of f.s) ±(1.2% of rdg + 1.1% of f.s.) CC and CR 0.025mS-10mS/Res: 1μs; 1 1μS/1ms ± 100ppm 2.5mA/μs-2.5A/μs 250μA/μs-250mA/μs 25μA/μs-250mA/μs	200μA(50mA~500mA/μs) 20μA(5mA~25mA/μs) 20μA(500μA~5mA/μs) 2μA(500μA~50μA/μs) 200nA(50μA~50μA/μs) 20nA(5μA~50μA/μs) ms~30s/Res : 1ms 5mA/μs~5A/μs 500μA/μs~50mA/μs 50μA/μs~50mA/μs	600μλ(160mA~1.6A/μs) 60μλ(16mA~160mA/μs) 6μλ(1.6mA~16mA/μs) 600nλ(160μA~1.6mA/μs) 60nλ(16μA~160μA/μs) 60nλ(16μA~160μA/μs)	N/A N/A 16mA/μs~16A/μs 1.6mA/μs~1.6A/μs
Voltmeter Ammeter Ammeter(Parallel Operation) DYNAMIC MODE Operation Mode T1 & T2 Accuracy Slew Rate (CC Mode)	Accuracy Accuracy	H M L	100μA(25mA~250mA/μs) 10μA(2.5mA~25mA/μs) 1μA(250μA~2.5mA/μs) 100nA(25μA~250μA/μs) 100nA(2.5μA~25μA/μs) 10nA(2.5μA~25μA/μs) ±(0.1 % of rdg + 0.1 % of f.s) ±(0.2 % of rdg + 0.3 % of f.s) ±(1.2% of rdg + 1.1% of f.s.) CC and CR 0.025mS~10mS/Res : 1μs ; 1 1μS/1ms ± 100ppm 2.5mA/μs~2.5A/μs 250μA/μs~250mA/μs	200μA(50mA~500mA/μs) 20μA(5mA~25mA/μs) 2μA(500μA~5mA/μs) 2μA(500μA~50μA/μs) 200nA(50μA~50μA/μs) 20nA(5μA~50μA/μs) ms~30s/Res : 1ms 5mA/μs~5A/μs 500μA/μs~50mA/μs	600μλ(160mA~1.6A/μs) 60μλ(16mA~160mA/μs) 6μλ(1.6mA~16mA/μs) 600nλ(160μA~1.6mA/μs) 60nλ(16μA~160μA/μs) 60nλ(16μA~160μA/μs)	N/A N/A 16mA/μs~16A/μs 1.6mA/μs~1.6A/μs
Voltmeter Ammeter Ammeter(Parallel Operation) DYNAMIC MODE Operation Mode T1 & T2 Accuracy Slew Rate (CC Mode) Slew Rate	Accuracy Accuracy Range	H M L	100μA(25mA-250mA/μs) 10μA(2.5mA-25mA/μs) 10μA(2.5mA-25mA/μs) 1μA(250μA-2.5mA/μs) 100nA(25μA-250μA/μs) 10nA(2.5μA-25μA/μs) ±(0.1 % of rdg + 0.1 % of f.s) ±(0.2 % of rdg + 0.3 % of f.s) ±(1.2% of rdg + 1.1% of f.s.) CC and CR 0.025mS-10mS/Res: 1μs; 1 1μS/1ms ± 100ppm 2.5mA/μs-2.5A/μs 250μA/μs-250mA/μs 25μA/μs-250mA/μs	200μA(50mA~500mA/μs) 20μA(5mA~25mA/μs) 20μA(500μA~5mA/μs) 2μA(500μA~50μA/μs) 200nA(50μA~50μA/μs) 20nA(5μA~50μA/μs) ms~30s/Res : 1ms 5mA/μs~5A/μs 500μA/μs~50mA/μs 50μA/μs~50mA/μs	600μλ(160mΑ~1.6A/μs) 60μλ(16mA~160mA/μs) 6μλ(1.6mA~16mA/μs) 600nλ(160μA~1.6mA/μs) 60nλ(16μΑ~160μA/μs) 60nλ(16μΑ~160μA/μs) 16mA/μs~16A/μs 1.6mA/μs~1.6A/μs 1.6mA/μs~160mA/μs	N/A 16mA/μs~16A/μs 1.6mA/μs~1.6A/μs N/A
Voltmeter Ammeter Ammeter(Parallel Operation) DYNAMIC MODE Operation Mode T1 & T2 Accuracy Slew Rate (CC Mode) Slew Rate (CR Mode)	Accuracy Accuracy Range	H M L H	100μA(25mA-250mA/μs) 10μA(2.5mA-250mA/μs) 10μA(2.5mA-25mA/μs) 1μA(250μA-2.5mA/μs) 100nA(25μA-250μA/μs) 100nA(2.5μA-25μA/μs) ±(0.1 % of rdg + 0.1 % of f.s) ±(0.2 % of rdg + 0.3 % of f.s) ±(1.2% of rdg + 1.1% of f.s.) CC and CR 0.025mS-10mS/Res : 1μs ; 1 1μ5/1ms ± 100ppm 2.5mA/μs-2.5A/μs 250μA/μs-250mA/μs 25μA/μs-250mA/μs 25μA/μs-250mA/μs 25μA/μs-25mA/μs	200μA(50mA~500mA/μs) 20μA(5mA~25mA/μs) 20μA(5mA~25mA/μs) 2μA(500μA~5mA/μs) 200nA(50μA~500μA/μs) 20nA(5μA~50μA/μs) 20nA(5μA~50μA/μs) ms~30s/Res: 1ms 5mA/μs~5A/μs 500μA/μs~50mA/μs 50μA/μs~50mA/μs 50μA/μs~50mA/μs 50μA/μs~50mA/μs 50μA/μs~50mA/μs 5μA/μs~50mA/μs	600μλ(160mA~1.6A/μs) 60μλ(16mA~160mA/μs) 6μλ(1.6mA~16mA/μs) 600nλ(160μA~1.6mA/μs) 600nλ(16μA~160μA/μs) 16mA/μs~16Α/μs 1.6mA/μs~1.6A/μs 1.6mA/μs~1.6A/μs 1.6mA/μs~1.6A/μs 1.6mA/μs~1.6A/μs	N/A 16mA/μs~16A/μs 1.6mA/μs~1.6A/μs N/A
Voltmeter Ammeter Ammeter(Parallel Operation) DYNAMIC MODE Operation Mode T1 & T2 Accuracy Slew Rate (CC Mode) Slew Rate (CR Mode) Current Accuracy	Accuracy Accuracy Range	H M L H	100μA(25mA-250mA/μs) 10μA(2.5mA-250mA/μs) 10μA(2.5mA-25mA/μs) 1μA(250μA-2.5mA/μs) 100nA(25μA-250μA/μs) 10nA(2.5μA-25μA/μs) ±(0.1 % of rdg + 0.1 % of f.s) ±(0.2 % of rdg + 0.3 % of f.s) ±(1.2% of rdg + 1.1% of f.s.) CC and CR 0.025mS-10mS/Res : 1μs ; 1 1μS/1ms ± 100ppm 2.5mA/μs-2.5A/μs 250μA/μs-250mA/μs 25μA/μs-25mA/μs 250μA/μs-250mA/μs	200μA(50mA~500mA/μs) 20μA(5mA~25mA/μs) 20μA(5mA~25mA/μs) 2μA(500μA~5mA/μs) 200nA(50μA~500μA/μs) 20nA(5μA~50μA/μs) 20nA(5μA~50μA/μs) ms~30s/Res: 1ms 5mA/μs~5A/μs 500μA/μs~50mA/μs 500μA/μs~50mA/μs 500μA/μs~50mA/μs 50μA/μs~50mA/μs	600μλ(160mA~1.6A/μs) 60μλ(16mA~160mA/μs) 6μλ(1.6mA~16mA/μs) 600nλ(160μA~1.6mA/μs) 60nA(16μA~160μA/μs) 16mA/μs~16Α/μs 1.6mA/μs~1.6A/μs 1.6mA/μs~1.6A/μs 1.6mA/μs~1.6A/μs	N/A 16mA/μs~16A/μs 1.6mA/μs~1.6A/μs N/A
Voltmeter Ammeter Ammeter(Parallel Operation) DYNAMIC MODE Operation Mode T1 & T2 Accuracy Slew Rate (CC Mode)	Accuracy Accuracy Range	H M L H	100μA(25mA-250mA/μs) 10μA(2.5mA-25mA/μs) 10μA(2.5mA-2.5mA/μs) 1μA(250μA-2.5mA/μs) 100nA(2.5μA-25μA/μs) 10nA(2.5μA-25μA/μs) ±(0.1 % of rdg + 0.1 % of f.s) ±(0.2 % of rdg + 0.3 % of f.s) ±(1.2% of rdg + 1.1% of f.s.) CC and CR 0.025mS-10mS/Res : 1μs ; 1 1μS/1ms ± 100ppm 2.5mA/μs-2.5A/μs 250μA/μs-250mA/μs 25μA/μs-250mA/μs 25μA/μs-250mA/μs 25μA/μs-25mA/μs 25μA/μs-25mA/μs 2.5μA/μs-2.5mA/μs 2.5μA/μs-2.5mA/μs	200μA(50mA~500mA/μs) 20μA(50mA~50mA/μs) 20μA(500μA~5mA/μs) 2μA(500μA~50μA/μs) 200nA(50μA~50μA/μs) 20nA(5μA~50μA/μs) ms~30s/Res: 1ms 5mA/μs~5A/μs 500μA/μs~500mA/μs 50μA/μs~50mA/μs 50μA/μs~50mA/μs 50μA/μs~50mA/μs 5μA/μs~50mA/μs 5μA/μs~5mA/μs 5μA/μs~5mA/μs	600μλ(160mA~1.6A/μs) 60μλ(16mA~160mA/μs) 6μλ(1.6mA~16mA/μs) 600nλ(160μA~1.6mA/μs) 60nA(16μA~160μA/μs) 60nA(16μA~160μA/μs) 16mA/μs~16A/μs 1.6mA/μs~160mA/μs 1.6mA/μs~160mA/μs 1.6mA/μs~160mA/μs 1.6mA/μs~160mA/μs 16μA/μs~160mA/μs 16μA/μs~16mA/μs	N/A 16mA/μs~16A/μs 1.6mA/μs~1.6A/μs N/A N/A ±(1.2%of set+1.1% of F.S.)
Voltmeter Ammeter (Parallel Operation) DYNAMIC MODE Operation Mode T1 & T2 Accuracy Slew Rate (CC Mode) Slew Rate (CR Mode) Current Accuracy PROTECTION FUNCTION	Accuracy Accuracy Range	H M L H	100μA(25mA-250mA/μs) 10μA(2.5mA-25mA/μs) 10μA(2.5mA-25mA/μs) 1μA(250μA-2.5mA/μs) 100nA(25μA-250μA/μs) 10nA(2.5μA-25μA/μs) ±(0.1 % of rdg + 0.1 % of f.s) ±(0.2 % of rdg + 0.3 % of f.s) ±(1.2% of rdg + 1.1% of f.s.) CC and CR 0.025mS~10mS/Res: 1 μs; 1 1μS/1ms ± 100ppm 2.5mA/μs~2.5A/μs 250μA/μs~250mA/μs 25μA/μs~250mA/μs 25μA/μs~25mA/μs 25μA/μs~25mA/μs 25μA/μs~25mA/μs 2.5μA/μs~2.5mA/μs 2.5μA/μs~2.5mA/μs 2.5μA/μs~2.5mA/μs	200μA(50mA~500mA/μs) 20μA(50mA~50mA/μs) 20μA(500μA~5mA/μs) 2μA(500μA~50μA/μs) 200nA(50μA~50μA/μs) 20nA(5μA~50μA/μs) ms~30s/Res: 1ms 5mA/μs~5A/μs 500μA/μs~500mA/μs 50μA/μs~50mA/μs 50μA/μs~50mA/μs 50μA/μs~50mA/μs 5μA/μs~50mA/μs 5μA/μs~5mA/μs 5μA/μs~5mA/μs	600μλ(160mΑ~1.6A/μs) 60μλ(16mA~160mΑ/μs) 60μλ(16mA~16mA/μs) 600πλ(160μΑ~1.6mλ/μs) 600πλ(16μΑ~160μΑ/μs) 60πλ(16μΑ~160μΑ/μs) 16mΑ/μs~16Α/μs 1.6mΑ/μs~1.6A/μs 1.6mΑ/μs~1.6A/μs 1.6mA/μs~1.6A/μs 1.6mA/μs~1.6A/μs 1.6μλ/μs~160mA/μs 1.6μλ/μs~160mA/μs 10μλ/μs~160mA/μs	N/A 16mA/μs~16A/μs 1.6mA/μs~1.6A/μs N/A N/A ±(1.2%of set+1.1% of F.S.)
Voltmeter Ammeter (Parallel Operation) DYNAMIC MODE Operation Mode T1 & T2 Accuracy Slew Rate (CC Mode) Slew Rate (CR Mode) Current Accuracy PROTECTION FUNCTION	Accuracy Accuracy Range	H M L H	100μA(25mA-250mA/μs) 10μA(2.5mA-25mA/μs) 10μA(2.5mA-25mA/μs) 1μA(250μA-2.5mA/μs) 100nA(25μA-250μA/μs) 10nA(2.5μA-25μA/μs) ±(0.1 % of rdg + 0.1 % of f.s) ±(0.2 % of rdg + 0.3 % of f.s) ±(1.2% of rdg + 1.1% of f.s.) CC and CR 0.025mS~10mS/Res: 1 μs; 1 1μS/1ms ± 100ppm 2.5mA/μs~2.5A/μs 250μA/μs~250mA/μs 25μA/μs~250mA/μs 25μA/μs~25mA/μs 25μA/μs~25mA/μs 25μA/μs~25mA/μs 2.5μA/μs~2.5mA/μs 2.5μA/μs~2.5mA/μs 2.5μA/μs~2.5mA/μs	200μλ(50mA~500mA/μs) 20μλ(50mA~50mA/μs) 20μλ(50mA~55mA/μs) 2μλ(500μA~50μA/μs) 200nA(50μA~50μA/μs) 20nA(5μA~50μA/μs) ms~30s/Res:1ms 5mA/μs~5A/μs 500μA/μs~50mA/μs 50μA/μs~50mA/μs 50μA/μs~50mA/μs 50μA/μs~50mA/μs 5μA/μs~50mA/μs 5μA/μs~50mA/μs 5μA/μs~50mA/μs 5μA/μs~50mA/μs	600μλ(160mΑ~1.6A/μs) 60μλ(16mA~160mΑ/μs) 60μλ(16mA~16mA/μs) 600πλ(160μΑ~1.6mλ/μs) 600πλ(16μΑ~160μΑ/μs) 60πλ(16μΑ~160μΑ/μs) 16mΑ/μs~16Α/μs 1.6mΑ/μs~1.6A/μs 1.6mΑ/μs~1.6A/μs 1.6mA/μs~1.6A/μs 1.6mA/μs~1.6A/μs 1.6μλ/μs~160mA/μs 1.6μλ/μs~160mA/μs 10μλ/μs~160mA/μs	N/A 16mA/μs~16A/μs 1.6mA/μs~1.6A/μs N/A N/A ±(1.2%of set+1.1% of F.S.)
Voltmeter Ammeter Ammeter(Parallel Operation) DYNAMIC MODE Operation Mode T1 & T2 Accuracy Slew Rate (CC Mode) Slew Rate (CR Mode) Current Accuracy PROTECTION FUNCTION Functions	Accuracy Accuracy Range	H M L H	100μA(25mA-250mA/μs) 10μA(2.5mA-25mA/μs) 10μA(2.5mA-25mA/μs) 1μA(250μA-2.5mA/μs) 100nA(25μA-250μA/μs) 10nA(2.5μA-25μA/μs) ±(0.1 % of rdg + 0.1 % of f.s) ±(0.2 % of rdg + 0.3 % of f.s) ±(1.2% of rdg + 1.1% of f.s.) CC and CR 0.025mS~10mS/Res: 1 μs; 1 1μS/1ms ± 100ppm 2.5mA/μs~2.5A/μs 250μA/μs~250mA/μs 25μA/μs~250mA/μs 25μA/μs~25mA/μs 25μA/μs~25mA/μs 25μA/μs~25mA/μs 2.5μA/μs~2.5mA/μs 2.5μA/μs~2.5mA/μs 2.5μA/μs~2.5mA/μs	200μA(50mA~500mA/μs) 20μA(5mmA~25mA/μs) 20μA(5mmA~25mA/μs) 2μA(500μA~5mA/μs) 200nA(50μA~500μA/μs) 20nA(5μA~50μA/μs) 20nA(5μA~50μA/μs) ms~30s/Res: 1ms 5mA/μs~5A/μs 500μA/μs~50mA/μs 50μA/μs~50mA/μs 50μA/μs~50mA/μs 5μA/μs~5mA/μs ±0.4%F.S. Overcurrent protection (OCP), '), Reverse connection protection	600μλ(160mΑ~1.6A/μs) 60μλ(16mA~160mΑ/μs) 60μλ(16mA~16mA/μs) 600πλ(160μΑ~1.6mλ/μs) 600πλ(16μΑ~160μΑ/μs) 60πλ(16μΑ~160μΑ/μs) 16mΑ/μs~16Α/μs 1.6mΑ/μs~1.6A/μs 1.6mΑ/μs~1.6A/μs 1.6mA/μs~1.6A/μs 1.6mA/μs~1.6A/μs 1.6μλ/μs~160mA/μs 1.6μλ/μs~160mA/μs 10μλ/μs~160mA/μs	N/A 16mA/μs~16A/μs 1.6mA/μs~1.6A/μs N/A N/A ±(1.2%of set+1.1% of F.S.)
Voltmeter Ammeter Ammeter(Parallel Operation) DYNAMIC MODE Operation Mode T1 & T2 Accuracy Slew Rate (CC Mode) Slew Rate (CR Mode) Current Accuracy PROTECTION FUNCTION Functions GENERAL	Accuracy Accuracy Range	H M L H	100μA(25mA-250mA/μs) 10μA(2.5mA-25mA/μs) 10μA(2.5mA-2.5mA/μs) 1μA(250μA-2.5mA/μs) 100nA(2.5μA-250μA/μs) 100nA(2.5μA-250μA/μs) ±(0.1 % of rdg + 0.1 % of f.s) ±(0.2 % of rdg + 0.3 % of f.s) ±(1.2% of rdg + 1.1% of f.s.) CC and CR 0.025mS-10mS/Res : 1μs ; 1 1μS/1ms ± 100ppm 2.5mA/μs-2.5A/μs 250μA/μs-250mA/μs 25μA/μs-250mA/μs 25μA/μs-25mA/μs 25μA/μs-25mA/μs 2.5μA/μs-2.5mA/μs ±0.4%F.S. Overvoltage protection (OVP) Undervoltage protection (UVP	200μA(50mA~500mA/μs) 20μA(5mmA~25mA/μs) 20μA(5mmA~25mA/μs) 2μA(500μA~5mA/μs) 200nA(50μA~500μA/μs) 20nA(5μA~50μA/μs) ms~30s/Res: 1ms 5mA/μs~5A/μs 500μA/μs~50mA/μs 50μA/μs~50mA/μs 50μA/μs~50mA/μs 5μA/μs~50mA/μs 5μA/μs~5mA/μs 5μA/μs~5mA/μs 5μA/μs~5mA/μs 5μA/μs~5mA/μs 5μA/μs~5mA/μs 5μA/μs~5mA/μs 5μA/μs~5mA/μs 5μA/μs~5mA/μs 5μA/μs~5mA/μs	600μλ(160mΑ~1.6A/μs) 60μλ(16mA~160mΑ/μs) 60μλ(16mA~16mA/μs) 600πλ(160μΑ~1.6mλ/μs) 600πλ(16μΑ~160μΑ/μs) 60πλ(16μΑ~160μΑ/μs) 16mΑ/μs~16Α/μs 1.6mΑ/μs~1.6A/μs 1.6mΑ/μs~1.6A/μs 1.6mA/μs~1.6A/μs 160μΑ/μs~160mA/μs 16μΑ/μs~160mA/μs 16μΑ/μs~160mA/μs	N/A 16mA/μs~16A/μs 1.6mA/μs~1.6A/μs N/A N/A ±(1.2%of set+1.1% of F.S.)
Voltmeter Ammeter Ammeter(Parallel Operation) DYNAMIC MODE Operation Mode T1 & T2 Accuracy Slew Rate (CC Mode) Slew Rate (CR Mode) Current Accuracy PROTECTION FUNCTION Functions GENERAL Input Range	Accuracy Accuracy Range	H M L H	100μA(25mA-250mA/μs) 10μA(2.5mA-25mA/μs) 10μA(2.5mA-25mA/μs) 1μA(250μA-2.5mA/μs) 100nA(25μA-250μA/μs) 100nA(2.5μA-250μA/μs) ±(0.1 % of rdg + 0.1 % of f.s) ±(0.2 % of rdg + 0.3 % of f.s) ±(1.2% of rdg + 1.1% of f.s.) CC and CR 0.025mS~10mS/Res: 1μs; 1 1μS/1ms ± 100ppm 2.5mA/μs~2.5A/μs 250μA/μs~250mA/μs 25μA/μs~25mA/μs 25μA/μs~25mA/μs 25μA/μs~25mA/μs 25μA/μs~25mA/μs 2.5μA/μs~2.5mA/μs 40.4%F.S. Overvoltage protection (OVP) Undervoltage protection (UVP	200μA(50mA~500mA/μs) 20μA(5mmA~25mA/μs) 20μA(5mmA~25mA/μs) 2μA(500μA~5mA/μs) 200nA(50μA~500μA/μs) 20nA(5μA~50μA/μs) ms~30s/Res: 1ms 5mA/μs~5A/μs 500μA/μs~50mA/μs 50μA/μs~50mA/μs 50μA/μs~50mA/μs 5μA/μs~50mA/μs 5μA/μs~5mA/μs 5μA/μs~5mA/μs 5μA/μs~5mA/μs 5μA/μs~5mA/μs 5μA/μs~5mA/μs 5μA/μs~5mA/μs 5μA/μs~5mA/μs 5μA/μs~5mA/μs 5μA/μs~5mA/μs	600μλ(160mA~1.6A/μs) 60μλ(16mA-160mA/μs) 6μλ(1.6mA-16mA/μs) 600nλ(160μλ-1.6mA/μs) 60nλ(16μλ~160μλ/μs) 16mλ/μs~160μλ/μs 1.6mλ/μs~1.6A/μs 1.6mλ/μs~1.6A/μs 160μλ/μs~160mλ/μs 16μλ/μs~160mλ/μs 10μλ/μs~160mλ/μs 10μλ/μs~160mλ/μs 10μλ/μs~16mλ/μs	N/A 16mA/μs~16A/μs 1.6mA/μs~1.6A/μs N/A N/A ±(1.2%of set+1.1% of F.S.)

Range Main 1.50	SPECIFICATION	ONS									
Current Curr	Model			PEL-3212	PEL-3323	PEL-3424	PEL-3535	PEL-3322	PEL-3533	PEL-3744	PEL-3955
Current Curr	Voltage			0V~150V	0V~150V	0V~150V	0V~150V	0V~150V	0V~150V	0V~150V	0V~150V
Page	Current										
March Opening March 1996 200											
Constrict Number Construct											
Committed Comm	- 1 /1 11 /			1.5V@420A	1.5V@630A	1.5V@840A	1.5V@1050A	1.5V@630A	1.5V@1050A	1.5V@1470A	1.5V@1890A
Control Family Family Control Contro				0 (00) 0 (0) 0	0 5004 0 504 0 5 04		0. 20504 0. 2054 0. 2054	0 5004 0 504 1114	0.20504.0.2054	0.247040.2474	0.70004 0.7004 0.74
March Common Co		<u> </u>	•								0~1890A 0~189A N/A
Camposition Composition	, ,										
Controller Range Part		Н,М	,L	20mA 2mA 0.2mA	30mA 3mA 0.3mA	40mA 4mA 0.4mA	50mA 5mA 0.5mA	30mA 3mA N/A	50mA 5mA N/A	/0mA /mA N/A	90mA 9mA N/A
Registry		н		$(3.57138 \text{m}\Omega$ ~	(2.38092m Ω~	$(1.78569 \text{m}\Omega$ ~	(1.42855m Ω ~	(2.38092mΩ~	(1.42855m Ω ~	(1.02039m Ω~	
Accuracy of Setting H. M.A. 1.00 Set of set 0.00 Set of Set New		Range	М	(35.7138mΩ~ ˙	(23.8092m Ω~	(17.8569mΩ~	$(14.2855 \text{m}\Omega$ ~	(23.8092mΩ~	$(14.2855m \Omega \sim$	(10.2039m Ω~	
Readulation			L	(357.138mΩ~	(238.092m Ω~	(178.569mΩ~	$(142.855 \text{m}\Omega$ ~	N/A	N/A	N/A	N/A
Constraint VolUTACE Mode Fig. 1 1.5V-15V	Accuracy of Setting	H,M	I,L	$\pm (0.5 \% \text{ of set}^{*6} + 0.5)$	% of f.s ^{*3}) + Vin ^{*2} /500	kΩ					
Comparing Range Range Name Na		<u> </u>		4.8mS 480μS 48μS	7.2mS 720μS 72μS	9.6mS 960μS 96μS	12mS 1.2mS 120μS	7.2mS 720μS –	12mS 1.2mS -	16.8mS 1.68mS -	21.6mS 2.16mS -
Continuing Range Range	CONSTANT VOLTAG	GE MOI									
Security	Operating Range	Range	Н	1.5V~150V							
Constraint Power Mode		- milge		1.5V~15V							
Constant Provide Mode	Accuracy of Setting	H,I	L	±(0.1 % of set + 0.1 %	of f.s)						
Comparing Range Margin M	Resolution	H,I	L	10mV/1mV							
	CONSTANT POWER	R MODE	Ę.	· 							
Range M 21W-210W 315W-315W 42W-420W 525W-325W 315W-315W 525W-325W 316W 316W 50W 525W-325W 316W 316W 50W 525W-325W 316W 316W 50W 50W 525W-325W 316W 50W	Operating Range		-	210W~2100W	315W~3150W	420W~4200W	525W~5250W	315W~3150W	525W~5250W	735W~7350W	945W~9450W
Accuracy of Setting H, M, L		Range	М	21W~210W	31.5W~315W	42W~420W	52.5W~525W	31.5W~315W	52.5W~525W	93.5W~735W	94.5W~945W
Resolution M.M.			L	2.1W~21W	3.15W~31.5W	4.2W~42W	5.25W~52.5W	N/A	N/A	N/A	N/A
PARALLE Mode	Accuracy of Setting	Н,М	I,L	±(0.6 % of set + 1.4 %	of f.s*3)			I			
Capacity	Resolution	Н,М	I,L	200mW 20mW 2mW	300mW 30mW 3mW	400mW 40mW 4mW	500mW 50mW 5mW	300mW 30mW -	500mW 50mW -	700mW 70mW -	900mW 90mW -
Setting Range CC mode Range M 32mA µs-16A µs 48mA µs-16A µs 64mA µs-16A µs 8mA µs-16A µs 8m	PARALLEL Mode										
	_ ' '			-	-	-	-	-	-	-	-
Setting Range (CC mode) Range (CC mode) Range (M 3.2mA/μs=16A/μs 4.8mA/μs=16A/μs 5.6mA/μs=1.6A/μs 5.6mA/μs=1.6A/μs 5.0mA/μs=1.6A/μs 5.0mA/μs=1.6A/											
CC mode Range M 3.2mA/µs-1.6A/µs 4.8mA/µs-1.6A/µs 4.8mA/µs-1.6A/µs 4.8mA/µs-1.6A/µs 8mA/µs-1.6A/µs 8mA/µs-1	Operation Mode			· · · · · · · · · · · · · · · · · · ·			,	,			
Accuracy of Setting		Range	М	3.2mA/μs~1.6A/μs	4.8mA/μs~1.6A/μs	6.4mA/μs~1.6A/μs	8mA/μs~1.6A/μs	4.8mA/μs~1.6A/μs	8mA/μs~1.6A/μs	11.2mA/μs~1.6A/μs	14.4mA/μs~1.6A/μs
Part 12mA (16A-16A µs) 12mA (16M-16A µs)		Range	М	320μA/μs~160mA/μs	480μA/μs~160mA/μs	640μA/μs~160mA/μs	800μA/μs~160mA/μs	480μA/μs~160mA/μs	800μA/μs~160mA/μs	1.12mA/μs~160mA/μs	1.44mA/μs~160mA/μs
Resolution	Accuracy of Setting	H,M	I,L	± 10 % of set*9 + 5µs)				,	,	,	
Voltmeter Ammeter Accuracy ±(0.1 % of ridg + 0.1 % of fi.s) ±(0.2 % of fi.				1.2mA(160mA~1.6A/μs) 120μA(16mA~160mA/μs) 12μA(1.6mA~16mA/μs) 1.2μA(160μA~1.6mA/μs)	1.8mA(160mA~1.6A/µs) 180µA(16mA~160mA/µs) 18µA(1.6mA~16mA/µs) 1.800µA(160µA~1.6mA/µs)	2.4mA/μs (160mA~1.6A/μs) 240μA/μs (16mA~160mA/μs) 24μA/μs (1.6mA~16mA/μs) 2.4μA/μs (160μA~1.6mA/μs)	3mA(160mA~1.6A/μs) 300μA(16mA~160mA/μs) 30μA(1.6mA~16mA/μs) 3μA(160μA~1.6mA/μs)	1.8mA(160mA~1.6A/μs) 180μA(16mA~160mA/μs) 18μA(1.6mA~16mA/μs) 1.8μA(160μA~1.6mA/μs)	3mA(160mA~1.6A/μs) 300μA(16mA~160mA/μs) 30μA(1.6μA~16mA/μs) 3μA(160μA~1.6mA/μs)	4.2mA(160mA~1.6A/μs) 420μA(16mA~160mA/μs) 42μA(1.6mA~16mA/μs) 4.2μA(160μA~1.6mA/μs)	5.4mA(160mA~1.6A/μs) 540μA(16mA~160mA/μs) 54μA(1.6mA~16mA/μs) 5.4μA(160μA~1.6mA/μs)
Accuracy \$\(\frac{1}{0}\)(2 \(\frac{1}{0}\)(2 \(\frac{1}{0}\)(3 \(\frac{1}{0}\)(5 \(\frac{1}{0}\)(3 \(\frac{1}\)(3 \(\frac{1}{0}\)(3 \(\frac{1}\)(3 \(\frac{1}\)(3 \(\fra											
DYNAMIC MODE			- 1								
CC and CR		Accura	ıcy	±(0.2 /0 01 rdg + 0.3 7	o OI 1.5)						
CC Mode Range M 3.2mA/μs=1.6mA/μs 4.8mA/μs=1.6A/μs 6.4mA/μs=1.6A/μs 8mA/μs=1.6A/μs 8mA/μs=1.6A/μs N/A	Operation Mode T1 & T2			0.025mS~10mS/Res	1μs ; 1mS~30S/Res	: 1mS					
CC Mode Range Mage Ma	Slew Rate		Н	32mA/μs~16A/μs	48mA/μs~16A/μs	64mA/μs~16A/μs	80mA/μs~16A/μs	48mA/μs~16A/μs	80mA/μs~16A/μs	112mA/μs~16A/μs	144mA/μs~16A/μs
L 320μA/μs-160mA/μs 480μA/μs-160mA/μs 640μA/μs-160mA/μs 800μA/μs-160mA/μs N/A N/A N/A N/A N/A	(CC Mode)	Range	М	3.2mA/μs~1.6mA/μs	4.8mA/μs~1.6A/μs	6.4mA/μs~1.6A/μs	8mA/μs~1.6A/μs	4.8mA/μs~1.6A/μs	8mA/μs~1.6A/μs	11.2mA/μs~1.6A/μs	14.4mA/μs~1.6A/μs
Slew Rate (CR Mode) Range (CR Mode) Range (CR Mode) Range (CR Mode) H 3.2mA/μs~1.6A/μs 4.8mA/μs~1.6A/μs 4.8mA/μs~1.60mA/μs 4.8mA/μs~1.6A/μs 4.8m		-	-	320μA/μs~160mA/μs	480μA/μs~160mA/μs	640μA/μs~160mA/μs	800μA/μs~160mA/μs	N/A	N/A	N/A	N/A
CR Mode Range M 20μA/μs-160mA/μs 480μA/μs-160mA/μs 640μA/μs-160mA/μs 80μA/μs-160mA/μs 480μA/μs-160mA/μs 80μA/μs-160mA/μs 80μA	Slew Rate		Н	3.2mA/us~1.6A/us	4.8mA/us~1.6A/us	6.4mA/us~1.6A/us	8mA/μs~1.6A/μs	4.8mA/µs~1.6A/µs	8mA/μs~1.6A/μs	11.2mA/us~1.6A/us	14.4mA/μs~1.6A/μs
L 32μA/μs~16mA/μs 48μA/μs~16mA/μs 64μA/μs~16mA/μs 80μA/μs~16mA/μs N/A		Range	\vdash		,. ,.					/ / /	1.44mA/μs~160mA/μ
Current Accuracy ±0.4%F.S.			-								
PROTECTION FUNCTION Functions Overvoltage protection (OVP), Overcurrent protection (OCP), Overpower protection (OPP), Overheat protection (OHP), Undervoltage protection (UVP), Reverse connection protection (REV) GENERAL Input Range 90VAC-132VAC/180VAC-250VAC Single-phase; 47Hz-63Hz Power(Max.) 380VA 570VA 760VA 950VA 420VA 650VA 880VA 1110VA Interface USB/RS232/Analog Control (Standard); GPIB(Option) 598(W)x877(H)x 598(W)x877(H)x 598(W)x877(H)x 598(W)x877(H)x 598(W)x877(H)x 598(W)x877(H)x 598(W)x877(H)x 598(W)x877(H)x 598(W)x877(H)x 706(D)mm; 706(D)mm; </th <th>Current Accuracy</th> <th></th> <th>-</th> <th></th> <th></th> <th></th> <th></th> <th>,</th> <th>-</th> <th>·</th> <th><u> </u></th>	Current Accuracy		-					,	-	·	<u> </u>
Overvoltage protection (OVP), Overcurrent protection (OCP), Overpower protection (OPP), Overheat protection (OHP), Undervoltage protection (UVP), Reverse connection protection (REV) OVERNAL SOVA S	•	CTION		_0,00.	_0,01.0.	_0,01.0.					
Undervoltage protection (UVP), Reverse connection protection (REV)				Overvoltage protect	ion(OVP), Overcur	rent protection(O	CP), Overpower pr	otection(OPP), Ov	erheat protection(OHP),	
Input Range 90/AC~132VAC/182VAC/182VAC Single-phase; 47Hz-63Hz Power(Max.) 380VA 570VA 760VA 950VA 420VA 650VA 880VA 1110VA Interface USB/RS232/Analog Control (Standard); GPIB(Option) Dimensions & Weight 598(W)x877(H)x 598(W)x877(H)x 598(W)x877(H)x 598(W)x877(H)x 598(W)x877(H)x 706(D)mm;		_	_								
Power(Max.) 380VA 570VA 760VA 950VA 420VA 650VA 880VA 1110VA Interface USB/RS232/Analog Control (Standard); GPIB(Option) Dimensions & Weight 598(W)x877(H)x 598(W)x877(H)x 598(W)x877(H)x 598(W)x877(H)x 598(W)x877(H)x 598(W)x877(H)x 706(D)mm; 706(D											
USB/RS232/Analog Control (Standard); GPIB(Option)							0.50) (4	420) (4	CEC: 14	00014	
Dimensions & Weight 598(W)x877(H)x 706(D)mm;			-				950VA	420VA	650VA	880VA	1110VA
706(D)mm; ′ 706(D)		ht	}				598/W/\x877/H\x	598/W/\v877/H/\v	598/W/\v877/H\v	598/W/\x877/H\x	598/W/\x877/H\v
	weig			706(D)mm;	706(D)mm;	706(D)mm;	706(D)mm;	706(D)mm;	706(D)mm;	706(D)mm;	706(D)mm;

Good Will Instrument Co., Ltd. | Simply Reliable | Good Will Instrument Co., Ltd. |

SPECIFICATIONS						
Model			PEL-3021H	PEL-3041H	PEL-3111H	PEL-3211H
Voltage			0V~800V	0V~800V	0V~800V	0V~800V
Current			8.75A	17.5A	52.5A	105A
Power Input Resistance			175W 3.24MΩ	350W 3.24MΩ	1050W 3.24MΩ	2100W N/A
Min. Operating			5V@8.75A	5V@17.5A	5V@52.5A	5V@105A
Voltage(DC)(Typ.)			2.5V@4.375A	2.5V@8.75A	2.5V@26.25A	2.5V@52.5A
CONSTANT CURRENT MOD						
Operating Range	Н,М,				0~52.5A 0~5.25A 0~525mA	
Accuracy of Setting	Н,М,		\pm (0.2 % of set + 0.1 % of f.s*	') + Vin²/3.24MΩ		±(1.2% of set+1.1% of f.s)
Accuracy of Setting(Parallel)	H,M,		$\pm (1.2\% \text{ of set } +1.1\% \text{ of f.s.}^{*3})$			±(1.2% of set+1.1% of f.s)
Resolution	Н,М,	L	300μΑ 30μΑ 3μΑ	0.6mA 60μA 6μA	2mA 200μA 20μΑ	N/A
CR MODE		_	1.750.200	3.5S~60uS	10.50, 1900	216. 2606
Operating Range		н	1.75S~30μS (571Ω~33.3MΩ)	3.55~60μ5 (285mΩ~16.6kΩ)	10.5S~180μS (95.2mΩ~5.55kΩ)	21S~360μS (95.2mΩ~2.777kΩ)
			1.75mS~3uS	,	,	,
	Range	М	(5.71Ω~333MΩ)	350mS \sim 6μS (2.85m $\Omega\sim$ 166k Ω)	1.05S~18μS (952m Ω ~55.5k Ω)	2.1S~36μS (476mΩ~27.77kΩ)
			17.5mS~0.3μS	35mS~0.6μS	105mS~1.8μS	210mS~3.6μS
		L	(57.1Ω~3.33MΩ)	$(28.5 \text{m}\Omega \sim 1.66 \text{M}\Omega)$	$(9.52\Omega \sim 555 k\Omega)$	(4.762Ω~277.7kΩ)
Accuracy of Setting	Н,М,	1	$\pm (0.5\% \text{ set} + 0.5\% \text{ f.S}^{*1}) + \text{Vi}$, ,	(±(1.2% of set +1.1% of f.s)TYP
Parallel	,,		$\pm (1.2 \% \text{ of set} + 1.1 \% \text{ of f.s}^{*3})$	11 / 3.2 + 10132		N/A
Resolution	Н,М,	1	30μS 3μS 0.3μS	60μS 6μS 0.6μS	180μS 18μS 1.8μS	N/A
CONSTANT VOLTAGE MOD		-	- 545 5μ5 0.5μ5	ομο ομο οιθμο	. σμο τομο τ.σμο	I II/A
		н	5V~800V			5V~800V
Operating Range	Range	<u> </u>	5V~80V			5V~80V
Accuracy of Setting	Range	H,L	$\pm (0.2\% \text{ of set} + 0.2\% \text{ of f.s})$			$\pm (0.2\% \text{ of set} + 0.2\% \text{ of f.s})$
Accuracy of Sering	Parallel	TYP	\pm (0.2% of set + 0.2% of f.s)			$\pm (0.2\% \text{ of set} + 0.2\% \text{ of f.s})$
Resolution	Range	H,L	20mV/2mV			N/A
CONSTANT POWER MODE	8-	-,-	, ,			
Operating Range		Н	17.5W~175W	35W~350W	105W~1050W	210W~2100W
operating names	Range	М	1.75W~17.5W	3.5W~350W	10.5W~105W	21W~210W
		L	0.175W~1.75W	0.35W~10.5W	1.05W~10.5W	2.1W~21W
Accuracy of Setting	Н,М		\pm (0.6 % of set + 1.4 % of f.s)	l		±(5 % of f.s)TYP
Resolution	Н,М,	1	10mW 1mW 0.1mW	10mW 1mW 0.1mW	100mW 10mW 1mW	N/A
PARALLEL Mode	,,				100	,
Capacity			875W	1750W	5250W	PEL-3111H with 4 booster
, ,						units : Max 9.45kW
SLEW RATE						
Operation Mode			CC, CR	CC, CR	CC, CR	N/A
Setting Range		Н	0.14mA/μs~140mA/μs	0.280mA/μs~280.0mA/μs	0.840mA/μs~840mA/μs	
(CC mode)	Range	М	0.014μA/μs~14mA/μs	0.0280mA/μs~28.00mA/μs	0.0840mA/μs~84.00mA/μs	N/A
		L	1.4μΑ/μς~1400μΑ/μς	2.80μΑ/μς~2800μΑ/μς	0.00840mA/μs~8.400mA/μs	
Carriage Danas		н	0.014mA/μs~14mA/μs	0.0280mA/μs~28.00mA/μs	0.0840mA/μs~84.00mA/μs	
Setting Range (CR Mode)	Range	М	0.0014mA/µs~1.4mA/µs	0.00280mA/µs~2.800mA/µs	0.00840mA/µs~8.400mA/µs	N/A
(en mode)	Kunge	L	0.14μA/μs~140μA/μs	0.280μΑ/μς~280.0μΑ/μς	0.000840mA/μs~0.8400mA/μs	'
				0.200μΑ/μ3~200.0μΑ/μ3	0.000040111Α/μ5~0.0400111Α/μ5	
Accuracy of Setting	H,M,I	L	±(10 % of set + 25μs)			N/A
Resolution			50μA(14mA~140mA/μs)	100μA(28mA~280mA/μs)	300μA(84mA~0.84A/μs)	
			5μA(1.4mA~14mA/μs) 0.5μA(140μA~1.4mA/μs)	10μA(2.8mA~28mA/μs) 1μA(280μA~2.8mA/μs)	30μA(8.4mA~84mA/μs) 3μA(840μA~8.4mA/μs)	
			50nA(14μΑ~140μΑ/μs)	0.1μΑ(28μΑ~280μΑ/μs)	0.3μΑ(84μΑ~840μΑ/μs)	N/A
			5nA(1.4μA~14μA/μs)	10nA(2.8μΑ~28μΑ/μs)	30nA(8.4μA~84μA/μs)	
			0.5nA(0.14μA~1.4μA/μs)	1nA(0.28μA~2.8μA/μs)	3nA(0.84μA~8.4μA/μs)	
METER	Α.		1,030, 61, 55, 55			1020/ 61 22:: 22:
Voltmeter Ammeter	Accuracy Accuracy		\pm (0.1 % of rdg + 0.1 % of f.s) \pm (0.2 % of rdg + 0.3 % of f.s)			±(0.1 % of rdg + 0.1 % of f.s)TYP N/A
Ammeter(Parallel Operation)	Accuracy		±(1.2% of rdg +1.1% of f.s.))		±(1.2% of rdg +1.1% of f.s.)TYP
DYNAMIC MODE						, , ,
Operation Mode			CC, CR, CP			N/A
ті & т2			0.025mS~10mS/Res : 1μs ; 1	10ms~60s/Res : 1ms		N/A
Accuracy			± 100ppm of setting		I	± 100ppm of setting
Slew Rate		Н	0.140mA/μs~140.0A/μs	0.280mA/μs~280.0A/μs	0.840mA/μs~840.0mA/μs	
(CC Mode)	Range	М	0.014mA/μs~14.00mA/μs	0.028mA/μs~28.00mA/μs	0.084mA/μs~84.00A/μs	N/A
		L	1.400μA/μs~1400.0μA/μs	2.800μΑ/μς~2800μΑ/μς	0.0084mA/μs~8.400mA/μs	
Slew Rate		Н	0.014mA/μs~14.000mA/μs	0.028mA/μs~28.00mA/μs	0.084mA/μs~84.00mA/μs	
(CR Mode)	Range	М	0.0014mA/μs~1.4000mA/μs		0.0084mA/μs~8.400mA/μs	N/A
	50	L	0.1400μA/μs~140.00μA/μs	0.280μΑ/μς~280.0μΑ/μς	0.00084mA/μs~0.8400mA/μs	··/·
Current Accuracy			±0.4%F.S.	±0.4%F.S.	±0.4%F.S.	±0.4%F.S.
PROTECTION FUNCTION			±0.470F.3.	±0.470F.3.		_U.4%f.3.
Functions			Overvoltage protection (OVD)	Overcurrent protection (OCD)	Overpower protection(OPP), Ove	rheat protection (OHD)
. andiono				P), Reverse connection protection		at protection(OTTF),
GENERAL				,	· /	
Input Range			90VAC~132VAC/180VAC~250VA	C Single-phase; 47Hz~63Hz		
Power(Max.)			90VA	110VA	190VA	230VA
Interface			Std: USB/RS232/Analog Contro	T .		
Dimensions & Weight			213.8(W)x124(H)x400.5(D)mm		427.8(W)x124(H)x400.5(D)mm;	427.7(W)x127.8(H)x553.5(D)mm;
			Approx. 6kg	Approx. 7kg	Approx. 17kg	Approx. 23kg

Model			PEL-3212H	PEL-3323H	PEL-3424H	PEL-3535H	PEL-3322H	PEL-3533H	PEL-3744H	PEL-39551
Voltage			0V~800V	0V~800V	0V~800V	0V~800V	0V~800V	0V~800V	0V~800V	0V~800V
Current			0~105A	0~157.5A	0~210A	0~262.5A	0~157.5A	0~262.5A	0~367.5A	0~472.5A
Power nput Resistance			2100W	3150W	4200W	5250W	3150W	5250W	7350W	9450W
Min. Operating			1.62MΩ 5V@105A	1.08MΩ 5V@157.5A	0.81MΩ 5V@210A	0.648MΩ 5V@262.5A	3.24MΩ 5V@157.5A	3.24MΩ 5V@262.5A	3.24MΩ 5V@367.5A	3.24MΩ 5V@472.5A
Voltage(DC)(Typ.)			2.5V@52.5A	2.5V@78.75A	2.5V@105A	2.5V@131.25A	2.5V@78.75A	2.5V@131.25A	2.5V@183.75A	2.5V@236.2
CONSTANT CURRE	NТ МО	DE			Ţ.			-	-	
Operating Range	H,M	,L	0~105A 0~10.5A 0~1.05A	0~157.5A 0~15.75A 0~1.575A	0~210A 0~21A 0~2.1A	0~262.5A 0~26.25A 0~2.625A	0~157.5A 0~15.75A 0~1.575A	0~262.5A 0~26.25A 0~2.625A	0~367.5A 0~36.75A 0~3.675A	0~472.5A 0~47.25A 0~
Accuracy of Setting	H,M	,L	±(0.2 % of set + 0.1 %	6 of f.s*1) + Vin*2/3.24	MΩ		±(1.2 % of set + 1.7	1 % of f.s*1) + Vin*2/3	.24MΩ ^{*3}	
Resolution	H,M	_	4mA 0.4mA 0.04mA	6mA 0.6mA 0.06mA	8mA 0.8mA 0.08mA	10mA 1mA 0.1mA	6mA 0.6mA 0.06mA	10mA 1mA 0.1mA	14mA 1.4mA 0.14mA	18mA 1.8mA 0.
CR MODE										
Operating Range*4			21S~360μS	31.5S~540μS	42S~0.72mS	52.5S~0.9mS	31.5S~540μS	52.5S~0.9mS	73.5S~1.26mS	94.5S~1.26m
operating name		Н	(47.619mΩ~	(31.746mΩ~	(23.8095mΩ~	(19.0476mΩ~	(31.746mΩ̈~	(19.0476mΩ~	(13.6054mΩ~	(10.582mΩ~
			2.778kΩ)	1.85185kΩ)	1.3889kΩ)	1.11111kΩ)	1.85185kΩ)	1.11111kΩ)	793.651Ω)	617.284Ω)
	_		2.1S~36μS	3.15S~540μS	4.2S~0.72mS	5.25S~0.9mS	3.15S~540μS	5.25S~0.9mS	7.35S~126μS	9.45S~126μS
1	Range	М	(476.19mΩ~	(317.46mΩ~	(238.095mΩ~	(190.476mΩ~	(317.46mΩ~	(190.476mΩ~	(136.054mΩ~	(105.82mΩ~
			27.778kΩ)	18.5185kΩ)	13.8889kΩ)	11.1111kΩ)	18.5185kΩ)	11.1111kΩ)	7.93651kΩ)	6.17284kΩ)
		L	210mS~3.6μS	315mS~540μS	420mS~0.72mS	525mS~0.9mS	315mS~540μS	525mS~0.9mS	735mS~12.6μS	945mS~162µ
		_	(4.7619Ω~ 277.78kΩ)	(3.1746Ω~	(2.38095Ω~	(1.90476Ω~	(3.1746Ω~	(1.90476Ω~	(1.36054Ω~ 79.365kΩ)	(1.0582Ω~ 61.7284kΩ)
			,	185.185kΩ)	138.888kΩ)	111.111kΩ)	185.185kΩ)	111.111kΩ)	79.303K12)	01.7284832)
Accuracy of Setting	H,M	,L	±(0.5 % of set*6 + 0.5							
Resolution	CE 1405		360μS 36μS 3.6μS	540μS 54μS 5.4μS	720μS 72μS 7.2μS	900μS 90μS 9μS	540μS 54μS 5.4μS	900μS 90μS 9μS	1.26mS 126μS 12.6μS	1.62mS 162μS 16
CONSTANT VOLTAG	JE MOE		514 00014							
Operating Range	Range	Н	5V~800V							
		L	5V~80V							
Accuracy of Setting*7	Range	H,L	±(0.1 % of set + 0.1 %	6 of f.s)						
Resolution		H,L	20mV/2mV							
CONSTANT POWER										
		Н	0W~2100W	0W~3150W	0W~4200W	0W~5250W	0W~3150W	0W~5250W	0W~7350W	0W~9450W
Operating Range	Dange	-	0W~210W	0W~315W	0W~420W	0W~525W	0W~315W	0W~525W	0W~735W	0W~945W
Range										
		L	0W~21W	0W~31.5W	0W~42W	0W~52.5W	0W~31.5W	0W~52.5W	0W~73.5W	0W~94.5W
Accuracy of Setting	H,M	,L	\pm (0.6 % of set + 1.4 %	6 of f.s ^{*3}) + Vin x Vin ^{*3}	/3.24MΩ : Alone ope	eration specifications				
Resolution			200mW 20mW 2mW	300mW 30mW 3mW	400mW 40mW 4mW	500mW 50mW 5mW	300mW 30mW 3mW	500mW 50mW 5mW	700mW 70mW 7mW	900mW 90mW 9
PARALLEL Mode										
Capacity			-	-	_	_	-	_	_	_
SLEW RATE										
Operation Mode			CC, CR	CC, CR	CC, CR	CC, CR	CC, CR	CC, CR	CC, CR	CC, CR
Setting Range		Н	1.68mA/µs~840mA/µs	2.52mA/μs~839.7mA/μs	3 36mA/us~840mA/us	4.2mA/μs~840mA/μs	2.52mA/µs~839.70mA/µs	4.2mA/μs~840mA/μs	5.88mA/μs~840mA/μs	7 56m4/us~839 7m
	D	N/				" "		11211111 () () () () () () () () (3.00	7.501111 q µ5 055.711
(CC mode)	Kange				33611A/115~84mA/115	42011A/115~84mA/115	25211A/115~83 97mA/115	42011A/115~84mA/115	58811A/115~84mA/115	75611A/115~83 97m
(Range		168μA/μs~84mA/μs		336μA/μs~84mA/μs	420μA/μs~84mA/μs	252μA/μs~83.97mA/μs	420μA/μs~84mA/μs	588μA/μs~84mA/μs	
	Kange	L	16.8μA/μs~8.4mA/μs	25.2μA/μs~8.397mA/μs	33.6μA/μs~8.4mA/μs	42μA/μs~8.4mA/μs	25.2μA/μs~8.397mA/μs	42μA/μs~8.4mA/μs	58.8μA/μs~8.4mA/μs	75.6μA/μs~8.397n
Setting Range	Kange				33.6μA/μs~8.4mA/μs	l		42μA/μs~8.4mA/μs		75.6μA/μs~8.397n
,	Range	L	16.8μA/μs~8.4mA/μs	25.2μA/μs~8.397mA/μs	33.6μA/μs~8.4mA/μs 336μA/μs~84mA/μs	42μA/μs~8.4mA/μs	25.2μA/μs~8.397mA/μs	42μA/μs~8.4mA/μs	58.8μA/μs~8.4mA/μs 588μA/μs~84mA/μs	75.6μA/μs~8.397m 756μA/μs~83.97m
Setting Range		L	16.8μA/μs~8.4mA/μs 168μA/μs~84mA/μs	25.2μA/μs~8.397mA/μs 252μA/μs~83.97mA/μs	33.6μA/μs~8.4mA/μs 336μA/μs~84mA/μs 33.6μA/μs~8.4mA/μs	42μA/μs~8.4mA/μs 420μA/μs~84mA/μs	25.2μA/μs~8.397mA/μs 252μA/μs~83.97mA/μs	42μA/μs~8.4mA/μs 420μA/μs~84mA/μs	58.8μA/μs~8.4mA/μs 588μA/μs~84mA/μs 58.8μA/μs~8.4mA/μs	75.6μΑ/μs~8.397m 756μΑ/μs~83.97m 75.6μΑ/μs~8.397m
Setting Range (CR Mode)	Range	H M L	16.8μΑ/μs~8.4mΑ/μs 168μΑ/μs~84mΑ/μs 16.8μΑ/μs~8.4mΑ/μs 1.68μΑ/μs~8.4mΑ/μs	25.2μA/μs~8.397mA/μs 252μA/μs~83.97mA/μs 25.2μA/μs~8.397mA/μs	33.6μA/μs~8.4mA/μs 336μA/μs~84mA/μs 33.6μA/μs~8.4mA/μs	42μA/μs~8.4mA/μs 420μA/μs~84mA/μs 42μA/μs~8.4mA/μs	25.2μA/μs~8.397mA/μs 252μA/μs~83.97mA/μs 25.2μA/μs~8.397mA/μs	42μA/μs~8.4mA/μs 420μA/μs~84mA/μs 42μA/μs~8.4mA/μs	58.8μA/μs~8.4mA/μs 588μA/μs~84mA/μs 58.8μA/μs~8.4mA/μs	75.6μΑ/μs~8.397m 756μΑ/μs~83.97m 75.6μΑ/μs~8.397m
Setting Range (CR Mode) Accuracy of Setting ^{*9}		H M L	16.8µA/µs~8.4mA/µs 168µA/µs~8.4mA/µs 16.8µA/µs~8.4mA/µs 16.8µA/µs~8.4mA/µs 1.68µA/µs~840µA/µs ±(10 % of set + 25µs)	25.2µA/µs~8.397mA/µs 252µA/µs~83.97mA/µs 25.2µA/µs~8.397mA/µs 2.52µA/µs~839.7µA/µs	33.6µA/µs~8.4mA/µs 336µA/µs~84mA/µs 33.6µA/µs~8.4mA/µs 3.36µA/µs~840µA/µs	42μΑ/μs-8.4mΑ/μs 420μΑ/μs-84mΑ/μs 42μΑ/μs-8.4mΑ/μs 4.2μΑ/μs-8.4mΑ/μs	25.2µA/µs~8.397mA/µs 252µA/µs~83.97mA/µs 25.2µA/µs~8.397mA/µs 2.52µA/µs~839.7µA/µs	42μA/μs~8.4mA/μs 420μA/μs~84mA/μs 42μA/μs~8.4mA/μs 4.2μA/μs~8.40μA/μs	58.8μA/μs~8.4mA/μs 588μA/μs~84mA/μs 58.8μA/μs~8.4mA/μs 58.8μA/μs~8.4mA/μs	75.6µА/µs~8.397m 756µА/µs~83.97m 75.6µА/µs~8.397m 7.56µА/µs~839.7µ
Setting Range (CR Mode) Accuracy of Setting ^{*9}	Range	H M L	16.8μΑ/μs~8.4mΑ/μs 168μΑ/μs~84mΑ/μs 16.8μΑ/μs~8.4mΑ/μs 1.68μΑ/μs~8.4mΑ/μs	25.2μA/μs~8.397mA/μs 252μA/μs~83.97mA/μs 25.2μA/μs~8.397mA/μs	33.6μA/μs~8.4mA/μs 336μA/μs~84mA/μs 33.6μA/μs~8.4mA/μs	42μA/μs~8.4mA/μs 420μA/μs~84mA/μs 42μA/μs~8.4mA/μs	25.2μA/μs~8.397mA/μs 252μA/μs~83.97mA/μs 25.2μA/μs~8.397mA/μs	42μA/μs~8.4mA/μs 420μA/μs~84mA/μs 42μA/μs~8.4mA/μs	58.8μA/μs~8.4mA/μs 588μA/μs~84mA/μs 58.8μA/μs~8.4mA/μs 5.88μA/μs~8.40μA/μs	75.6μA/μs~8.397n 756μA/μs~83.97m 75.6μA/μs~8.397n 7.56μA/μs~839.7μ 2.7mA(756mA~839.70r
Setting Range (CR Mode) Accuracy of Setting ^{*9}	Range	H M L	$\begin{array}{l} 16.8\mu A/\mu s-8.4mA/\mu s\\ 168\mu A/\mu s-8.4mA/\mu s\\ 16.8\mu A/\mu s-8.4mA/\mu s\\ 1.6.8\mu A/\mu s-8.4mA/\mu s\\ \frac{\pm (10\%\ of\ set+25\mu s)}{600\mu A(168mA-840mA/\mu s)}\\ 60\mu A(16.8mA-840mA/\mu s)\\ 6\mu A(1.68mA-8.4mA/\mu s)\\ 6\mu A(1.68mA-8.4mA/\mu s)\\ \end{array}$	25.2µA/µs~8.397mA/µs 252µA/µs~83.97mA/µs 25.2µA/µs~8.397mA/µs 2.52µA/µs~839.7µA/µs 900µA(252mA~839.7mA/µs) 9µA(25.2mA~83.97mA/µs) 9µA(2.52mA~8.397mA/µs)	33.6µA/µs-8.4mA/µs 33.6µA/µs-84mA/µs 33.6µA/µs-8.4mA/µs 33.6µA/µs-840µA/µs 1.2mA(336mA-840mA/µs) 120µA(33.6mA-84mA/µs)	42μΑ/μs-8.4mΑ/μs 420μΑ/μs-84mΑ/μs 42μΑ/μs-8.4mΑ/μs 4.2μΑ/μs-8.4mΑ/μs 4.2μΑ/μs-840μΑ/μs 1.5mA(420mA-840mA/μs) 15μA(42mA-84mA/μs)	25.2μA/μs~8.397mA/μs 25.2μA/μs~83.97mA/μs 25.2μA/μs~8.397mA/μs 2.52μA/μs~839.7μA/μs 900μΔ(252mA~839.7mA/μs) 90μΔ(252mA~83.97mA/μs) 9μΔ(252mA~83.97mA/μs)	42μA/μs-8.4mA/μs 420μA/μs-84mA/μs 42μA/μs-8.4mA/μs 4.2μA/μs-8.40μA/μs 1.5mA(420mA-840mA/μs) 15μA(42mA-84mA/μs) 15μA(42mA-84mA/μs)	58.8µA/µs-8.4mA/µs 58.8µA/µs-8.4mA/µs 58.8µA/µs-8.4mA/µs 5.88µA/µs-8.40µA/µs 2.1mA(588mA-84mA/µs) 210µA(58.8mA-84mA/µs) 21µµ(5.88mA-8.4mA/µs)	75.6µA/µs-8.397n 756µA/µs-83.97m 75.6µA/µs-8.397n 7.56µA/µs-839.7µ 2.7mA(756mA-839.70r 270µA(75.6mA-8.397u/ 27µA(7.56mA-8.397u/
Setting Range (CR Mode) Accuracy of Setting [®]	Range	H M L	$\begin{array}{l} 16.8\mu\text{A}/\mu\text{s}-8.4\text{mA}/\mu\text{s} \\ 168\mu\text{A}/\mu\text{s}-8.4\text{mA}/\mu\text{s} \\ 16.8\mu\text{A}/\mu\text{s}-8.4\text{mA}/\mu\text{s} \\ 16.8\mu\text{A}/\mu\text{s}-8.4\text{mA}/\mu\text{s} \\ 1.68\mu\text{A}/\mu\text{s}-840\mu\text{A}/\mu\text{s} \\ \hline \pm (10\% \text{ of set} + 25\mu\text{s}) \\ 600\mu\text{A}(168\text{mA}-840\text{mA}/\mu\text{s}) \\ 60\mu\text{A}(16.8\text{mA}-84\text{mA}/\mu\text{s}) \\ 60\mu\text{A}(16.8\text{mA}-8.4\text{mA}/\mu\text{s}) \\ 600\text{A}(0.1680\text{mA}-8.4\text{mA}/\mu\text{s}) \\ 600\text{A}(0.1680\text{mA}-8.4\text{mA}/\mu\text{s}) \end{array}$	25.2µA/µs~8.397mA/µs 252µA/µs~83.97mA/µs 25.2µA/µs~8.397mA/µs 2.52µA/µs~83.97mA/µs 2.52µA/µs~839.7µA/µs 900µA(252mA~839.7mA/µs) 9µA(252mA~8.397mA/µs) 9µA(252mA~8.397mA/µs) 900nA(252nA~8.397mA/µs) 900nA(252nA~8.397mA/µs)	33.6µA/µs~8.4mA/µs 33.6µA/µs~8.4mA/µs 33.6µA/µs~8.4mA/µs 33.6µA/µs~8.40µA/µs 1.2mA(336mA~8.40mA/µs) 12µA(33.6mA~8.4mA/µs) 12µA(33.6mA~8.4mA/µs)	42μA/μs-8.4mA/μs 420μA/μs-84mA/μs 42μA/μs-8.4mA/μs 4.2μA/μs-8.4mA/μs 4.2μA/μs-840μA/μs 1.5mA(420mA-840mA/μs) 15μA(42mA-84mA/μs) 1.5μA(420mA-84mA/μs) 1.5μA(420mA-84mA/μs)	25.2μA/μs~8.397mA/μs 25.2μA/μs~83.97mA/μs 25.2μA/μs~8.397mA/μs 2.52μA/μs~8.397mA/μs 2.52μA/μs~839.7μA/μs 900μA(252mA~839.7mA/μs) 9μA(252mA~8.397mA/μs) 9μA(252mA~8.397mA/μs) 900nA(252nA~8.397mA/μs)	42μA/μs-8.4mA/μs 420μA/μs-8.4mA/μs 420μA/μs-8.4mA/μs 42μA/μs-8.4mA/μs 4.2μA/μs-8.40μA/μs 1.5mA(420mA-840mA/μs) 15μA(42mA-84mA/μs) 15μA(42mA-84mA/μs) 1.5μA(420μA-84mA/μs)	58.8µA/µs-8.4mA/µs 58.8µA/µs-8.4mA/µs 58.8µA/µs-8.4mA/µs 5.88µA/µs-8.40µA/µs 2.1mA(588mA-8.40mA/µs) 21µµG(588mA-8.4mA/µs) 2.1µµG(588mA-8.4mA/µs) 2.1µµG(588mA-8.4mA/µs)	75.6µA/µs-8.397m 75.6µA/µs-8.397m 75.6µA/µs-8.397n 7.56µA/µs-8.397n 2.7mA(756mA-839.7v 270µA(75.6mA-83.97u 2.7µA(756mA-8.397m 2.7µA(756µA-83.97m
Setting Range (CR Mode) Accuracy of Setting ^{*9}	Range	H M L	$\begin{array}{l} 16.8\mu\text{A}/\mu\text{s}-8.4\text{mA}/\mu\text{s} \\ 168\mu\text{A}/\mu\text{s}-8.4\text{mA}/\mu\text{s} \\ 16.8\mu\text{A}/\mu\text{s}-8.4\text{mA}/\mu\text{s} \\ 16.8\mu\text{A}/\mu\text{s}-8.4\text{mA}/\mu\text{s} \\ \frac{1}{10.8\mu\text{A}} \frac{1}$	25.2μA/μs~8.397mA/μs 25.2μA/μs~83.97mA/μs 25.2μA/μs~8.397mA/μs 2.5.2μA/μs~839.7μA/μs 90μA(252mA~839.7mA/μs) 90μA(25.2mA~83.97mA/μs) 9μA(25.2mA~83.97mA/μs) 90nA(25.2mA~8.397mA/μs) 90nA(25.2μA~8.397μA/μs)	33.6µA/µs~8.4mA/µs 33.6µA/µs~8.4mA/µs 33.6µA/µs~8.4mA/µs 33.6µA/µs~8.40µA/µs 1.2mA(336mA~8.40mA/µs) 120µA(33.6mA~8.4mA/µs) 1.2µA(336mA~8.4mA/µs) 1.2µA(336µA~8.4mA/µs) 1.2µA(336µA~8.4mA/µs)	42μΑ/μs-8.4mA/μs 42μΑ/μs-8.4mA/μs 42μΑ/μs-8.4mA/μs 4.2μΑ/μs-8.4mA/μs 4.2μΑ/μs-8.40μΑ/μs 1.5mA(420mA-840mA/μs) 150μA(42mA-84mA/μs) 1.5μA(420μA-84mA/μs) 1.5μA(420μA-84mA/μs) 150nA(42μA-8.4mA/μs)	25.2μA/μs~8.397mA/μs 25.2μA/μs~83.97mA/μs 25.2μA/μs~83.97mA/μs 2.52μA/μs~839.7μA/μs 900μΔ(252mA~839.7mA/μs) 90μΔ(252mA~83.97mA/μs) 9μΔ(252mA~83.97mA/μs) 900A(252mA~83.97mA/μs) 900A(25.2mA~83.97mA/μs)	42μA/μs-8.4mA/μs 420μA/μs-84mA/μs 42μA/μs-8.4mA/μs 4.2μA/μs-840μA/μs 1.5mA(420mA-840mA/μs) 150μA(42mA-84mA/μs) 1.5μA(420μA-84mA/μs) 1.5μA(420μA-84mA/μs) 1.5μA(420μA-84mA/μs)	58.8µA/µs-8.4mA/µs 58.8µA/µs-8.4mA/µs 58.8µA/µs-8.4mA/µs 5.88µA/µs-8.40µA/µs 2.1mA(588mA-84mA/µs) 210µA(58.8mA-84mA/µs) 21µµ(5.88mA-8.4mA/µs)	75.6µA/µs-8.397n 75.6µA/µs-8.3.97m 75.6µA/µs-8.397n 7.56µA/µs-8.397. 2.7mA(756mA-839.70 2.7µA(756mA-83.974 2.7µA(756mA-8.3974 2.7µA(756µA-8.397m 2.7µA(756µA-8.397m
Setting Range CR Mode) Accuracy of Setting ^{*9} Resolution	Range	H M L	$\begin{array}{l} 16.8\mu\text{A}/\mu\text{s}-8.4\text{mA}/\mu\text{s} \\ 168\mu\text{A}/\mu\text{s}-8.4\text{mA}/\mu\text{s} \\ 16.8\mu\text{A}/\mu\text{s}-8.4\text{mA}/\mu\text{s} \\ 16.8\mu\text{A}/\mu\text{s}-8.4\text{mA}/\mu\text{s} \\ 1.68\mu\text{A}/\mu\text{s}-840\mu\text{A}/\mu\text{s} \\ \hline \pm (10\% \text{ of set} + 25\mu\text{s}) \\ 600\mu\text{A}(168\text{mA}-840\text{mA}/\mu\text{s}) \\ 60\mu\text{A}(16.8\text{mA}-84\text{mA}/\mu\text{s}) \\ 60\mu\text{A}(16.8\text{mA}-8.4\text{mA}/\mu\text{s}) \\ 600\text{A}(0.1680\text{mA}-8.4\text{mA}/\mu\text{s}) \\ 600\text{A}(0.1680\text{mA}-8.4\text{mA}/\mu\text{s}) \end{array}$	25.2µA/µs~8.397mA/µs 252µA/µs~83.97mA/µs 25.2µA/µs~8.397mA/µs 2.52µA/µs~83.97mA/µs 2.52µA/µs~839.7µA/µs 900µA(252mA~839.7mA/µs) 9µA(252mA~8.397mA/µs) 9µA(252mA~8.397mA/µs) 900nA(252nA~8.397mA/µs) 900nA(252nA~8.397mA/µs)	33.6µA/µs~8.4mA/µs 33.6µA/µs~8.4mA/µs 33.6µA/µs~8.4mA/µs 33.6µA/µs~8.40µA/µs 1.2mA(336mA~8.40mA/µs) 12µA(33.6mA~8.4mA/µs) 12µA(33.6mA~8.4mA/µs)	42μA/μs-8.4mA/μs 420μA/μs-84mA/μs 42μA/μs-8.4mA/μs 4.2μA/μs-8.4mA/μs 4.2μA/μs-840μA/μs 1.5mA(420mA-840mA/μs) 15μA(42mA-84mA/μs) 1.5μA(420mA-84mA/μs) 1.5μA(420mA-84mA/μs)	25.2μA/μs~8.397mA/μs 25.2μA/μs~83.97mA/μs 25.2μA/μs~8.397mA/μs 2.52μA/μs~8.397mA/μs 2.52μA/μs~839.7μA/μs 900μA(252mA~839.7mA/μs) 9μA(252mA~8.397mA/μs) 9μA(252mA~8.397mA/μs) 900nA(252nA~8.397mA/μs)	42μA/μs-8.4mA/μs 420μA/μs-8.4mA/μs 420μA/μs-8.4mA/μs 42μA/μs-8.4mA/μs 4.2μA/μs-8.40μA/μs 1.5mA(420mA-840mA/μs) 15μA(42mA-84mA/μs) 15μA(42mA-84mA/μs) 1.5μA(420μA-84mA/μs)	58.8μΑ/μs-8.4mΑ/μs 58.8μΑ/μs-84mΑ/μs 58.8μΑ/μs-8.4mΑ/μs 5.8.8μΑ/μs-8.40μΑ/μs 5.88μΑ/μs-8.40μΑ/μs 2.1mΑ(588mA-840mA/μs) 210μΔ(58.8mA-8.4mA/μs) 21μΔ(58.8mA-8.4mA/μs) 210μΔ(58.8mA-8.4mA/μs) 210μΔ(58.8mA-8.4mA/μs)	75.6µA/µs~8.397m 75.6µA/µs~8.3.97m 75.6µA/µs~8.397m 7.56µA/µs~8.397n 2.7mA(756mA~839.7u 2.7µA(756mA~83.974 2.7µA(756mA~8.397m4 2.7µA(756µA~8.397m4 2.7µA(756µA~8.397m4
Setting Range (CR Mode) Accuracy of Setting ^{*9} Resolution	Range H,M	H M L	$\begin{array}{l} 16.8\mu\text{A}/\mu\text{s}-8.4\text{mA}/\mu\text{s} \\ 168\mu\text{A}/\mu\text{s}-8.4\text{mA}/\mu\text{s} \\ 16.8\mu\text{A}/\mu\text{s}-8.4\text{mA}/\mu\text{s} \\ 16.8\mu\text{A}/\mu\text{s}-8.4\text{mA}/\mu\text{s} \\ 1.68\mu\text{A}/\mu\text{s}-840\mu\text{A}/\mu\text{s} \\ \hline \pm (10~\%~of~set + 25\mu\text{s}) \\ 60\mu\text{A}(168\text{mA}-84\text{mA}/\mu\text{s}) \\ 60\mu\text{A}(16.8\text{mA}-84\text{mA}/\mu\text{s}) \\ 60\mu\text{A}(16.8\text{mA}-84\text{mA}/\mu\text{s}) \\ 600\pi\text{A}(0.1680\text{mA}-84\text{mA}/\mu\text{s}) \\ 600\pi\text{A}(0.01680\text{mA}-84\text{mA}/\mu\text{s}) \\ 60\pi\text{A}(0.00168\text{mA}-0.34\text{mA}/\mu\text{s}) \\ 60\pi\text{A}(0.00168\text{mA}-0.34\text{mA}/\mu\text{s}) \end{array}$	25.2µA/µs~8.397mA/µs 25.2µA/µs~8.397mA/µs 25.2µA/µs~8.397mA/µs 2.52µA/µs~839.7µA/µs 900µA(252mA-839.7mA/µs) 90µA(252mA-83.97mA/µs) 900µA(252mA-8.397mA/µs) 900µA(25.2µA-8.397µA/µs) 90nA(25.2µA-8.397µA/µs) 9nA(2.52µA-0.8397µA/µs)	33.6µA/µs~8.4mA/µs 33.6µA/µs~8.4mA/µs 33.6µA/µs~8.4mA/µs 33.6µA/µs~8.40µA/µs 1.2mA(336mA~8.40mA/µs) 120µA(33.6mA~8.4mA/µs) 1.2µA(336mA~8.4mA/µs) 1.2µA(336µA~8.4mA/µs) 1.2µA(336µA~8.4mA/µs)	42μΑ/μs-8.4mA/μs 420μΑ/μs-84mA/μs 42μΑ/μs-8.4mA/μs 4.2μΑ/μs-8.40μΑ/μs 1.5mA(420mA-840mA/μs) 150μA(42mA-84mA/μs) 1.3μA(420μA-84mA/μs) 1.3μA(420μA-84mA/μs) 1.5μA(420μA-84mA/μs)	25.2μA/μs~8.397mA/μs 25.2μA/μs~83.97mA/μs 25.2μA/μs~83.97mA/μs 2.52μA/μs~839.7μA/μs 900μΔ(252mA~839.7mA/μs) 90μΔ(252mA~83.97mA/μs) 9μΔ(252mA~83.97mA/μs) 900A(252mA~83.97mA/μs) 900A(25.2mA~83.97mA/μs)	42μA/μs-8.4mA/μs 420μA/μs-84mA/μs 42μA/μs-8.4mA/μs 4.2μA/μs-840μA/μs 1.5mA(420mA-840mA/μs) 150μA(42mA-84mA/μs) 1.5μA(420μA-84mA/μs) 1.5μA(420μA-84mA/μs) 1.5μA(420μA-84mA/μs)	58.8μΑ/μs-8.4mΑ/μs 58.8μΑ/μs-84mΑ/μs 58.8μΑ/μs-8.4mΑ/μs 5.8.8μΑ/μs-8.40μΑ/μs 5.88μΑ/μs-8.40μΑ/μs 2.1mΑ(588mA-840mA/μs) 210μΔ(58.8mA-8.4mA/μs) 21μΔ(58.8mA-8.4mA/μs) 210μΔ(58.8mA-8.4mA/μs) 210μΔ(58.8mA-8.4mA/μs)	75.6µA/µs~8.397m 75.6µA/µs~8.3.97m 75.6µA/µs~8.397m 7.56µA/µs~8.397n 2.7mA(756mA~839.7u 2.7µA(756mA~83.974 2.7µA(756mA~8.397m4 2.7µA(756µA~8.397m4 2.7µA(756µA~8.397m4
Setting Range (CR Mode) Accuracy of Setting ³⁹ Resolution METER Voltmeter	Range H,M	L H M L ,,L	$\begin{array}{l} 16.8\mu\text{A}/\mu\text{s}-8.4\text{mA}/\mu\text{s} \\ 168\mu\text{A}/\mu\text{s}-8.4\text{mA}/\mu\text{s} \\ 16.8\mu\text{A}/\mu\text{s}-8.4\text{mA}/\mu\text{s} \\ 16.8\mu\text{A}/\mu\text{s}-8.4\text{mA}/\mu\text{s} \\ 1.68\mu\text{A}/\mu\text{s}-840\mu\text{A}/\mu\text{s} \\ \hline \pm (10\% \text{ of set} + 25\mu\text{s}) \\ 600\mu\text{A}(16.8\text{mA}-840\text{mA}/\mu\text{s}) \\ 600\mu\text{A}(16.8\text{mA}-84\text{mA}/\mu\text{s}) \\ 600\pi\text{A}(0.1680\text{mA}-84\text{mA}/\mu\text{s}) \\ 600\pi\text{A}(0.1680\text{mA}-84\text{mA}/\mu\text{s}) \\ 600\pi\text{A}(0.01680\text{mA}-84\text{mA}/\mu\text{s}) \\ \\ 60\pi\text{A}(0.00168\text{mA}-0.84\text{mA}/\mu\text{s}) \\ \hline \pm (0.1\% \text{ of rdg} + 0.1\% \text{ of rdg} + 0.1\% \text{ of rdg} + 0.1\% \text{ of rdg} \\ \end{array}$	25.2μA/μs~8.397mA/μs 25.2μA/μs~8.397mA/μs 25.2μA/μs~8.397mA/μs 25.2μA/μs~8.397mA/μs 2.5.2μA/μs~839.7mA/μs 900μA(252mA~839.7mA/μs) 90μA(2.52mA~8.397mA/μs) 900μA(2.52mA~8.397mA/μs) 900μA(2.52mA~8.397mA/μs) 900μA(2.52μA~0.8397μA/μs) % of f.s)	33.6µA/µs~8.4mA/µs 33.6µA/µs~8.4mA/µs 33.6µA/µs~8.4mA/µs 33.6µA/µs~8.40µA/µs 1.2mA(336mA~8.40mA/µs) 120µA(33.6mA~8.4mA/µs) 1.2µA(336mA~8.4mA/µs) 1.2µA(336µA~8.4mA/µs) 1.2µA(336µA~8.4mA/µs)	42μΑ/μs-8.4mA/μs 420μΑ/μs-84mA/μs 42μΑ/μs-8.4mA/μs 4.2μΑ/μs-8.40μΑ/μs 1.5mA(420mA-840mA/μs) 150μA(42mA-84mA/μs) 1.3μA(420μA-84mA/μs) 1.3μA(420μA-84mA/μs) 1.5μA(420μA-84mA/μs)	25.2μA/μs~8.397mA/μs 25.2μA/μs~83.97mA/μs 25.2μA/μs~83.97mA/μs 2.52μA/μs~839.7μA/μs 900μΔ(252mA~839.7mA/μs) 90μΔ(252mA~83.97mA/μs) 9μΔ(252mA~83.97mA/μs) 900A(252mA~83.97mA/μs) 900A(25.2mA~83.97mA/μs)	42μA/μs-8.4mA/μs 420μA/μs-84mA/μs 42μA/μs-8.4mA/μs 4.2μA/μs-840μA/μs 1.5mA(420mA-840mA/μs) 150μA(42mA-84mA/μs) 1.5μA(420μA-84mA/μs) 1.5μA(420μA-84mA/μs) 1.5μA(420μA-84mA/μs)	58.8μΑ/μs-8.4mΑ/μs 58.8μΑ/μs-84mΑ/μs 58.8μΑ/μs-8.4mΑ/μs 5.8.8μΑ/μs-8.40μΑ/μs 5.88μΑ/μs-8.40μΑ/μs 2.1mΑ(588mA-840mA/μs) 210μΔ(58.8mA-8.4mA/μs) 21μΔ(58.8mA-8.4mA/μs) 210μΛ(58.8mA-8.4mA/μs) 210μΛ(58.8mA-8.4mA/μs)	75.6µA/µs~8.397m 75.6µA/µs~8.3.97m 75.6µA/µs~8.397m 7.56µA/µs~8.397n 2.7mA(756mA~839.7u 2.7µA(756mA~83.974 2.7µA(756mA~8.397m4 2.7µA(756µA~8.397m4 2.7µA(756µA~8.397m4
Setting Range (CR Mode) Accuracy of Setting ³⁹ Resolution METER Voltmeter Ammeter	Range H,M	L H M L ,,L	$\begin{array}{l} 16.8\mu\text{A}/\mu\text{s}-8.4\text{mA}/\mu\text{s} \\ 168\mu\text{A}/\mu\text{s}-8.4\text{mA}/\mu\text{s} \\ 16.8\mu\text{A}/\mu\text{s}-8.4\text{mA}/\mu\text{s} \\ 16.8\mu\text{A}/\mu\text{s}-8.4\text{mA}/\mu\text{s} \\ 1.68\mu\text{A}/\mu\text{s}-840\mu\text{A}/\mu\text{s} \\ \hline \pm (10~\%~of~set + 25\mu\text{s}) \\ 60\mu\text{A}(168\text{mA}-84\text{mA}/\mu\text{s}) \\ 60\mu\text{A}(16.8\text{mA}-84\text{mA}/\mu\text{s}) \\ 60\mu\text{A}(16.8\text{mA}-84\text{mA}/\mu\text{s}) \\ 600\pi\text{A}(0.1680\text{mA}-84\text{mA}/\mu\text{s}) \\ 600\pi\text{A}(0.01680\text{mA}-84\text{mA}/\mu\text{s}) \\ 60\pi\text{A}(0.00168\text{mA}-0.34\text{mA}/\mu\text{s}) \\ 60\pi\text{A}(0.00168\text{mA}-0.34\text{mA}/\mu\text{s}) \end{array}$	25.2μA/μs~8.397mA/μs 25.2μA/μs~8.397mA/μs 25.2μA/μs~8.397mA/μs 25.2μA/μs~8.397mA/μs 2.5.2μA/μs~839.7mA/μs 900μA(252mA~839.7mA/μs) 90μA(2.52mA~8.397mA/μs) 900μA(2.52mA~8.397mA/μs) 900μA(2.52mA~8.397mA/μs) 900μA(2.52μA~0.8397μA/μs) % of f.s)	33.6µA/µs~8.4mA/µs 33.6µA/µs~8.4mA/µs 33.6µA/µs~8.4mA/µs 33.6µA/µs~8.40µA/µs 1.2mA(336mA~8.40mA/µs) 120µA(33.6mA~8.4mA/µs) 1.2µA(336mA~8.4mA/µs) 1.2µA(336µA~8.4mA/µs) 1.2µA(336µA~8.4mA/µs)	42μΑ/μs-8.4mA/μs 420μΑ/μs-84mA/μs 42μΑ/μs-8.4mA/μs 4.2μΑ/μs-8.40μΑ/μs 1.5mA(420mA-840mA/μs) 150μA(42mA-84mA/μs) 1.3μA(420μA-84mA/μs) 1.3μA(420μA-84mA/μs) 1.5μA(420μA-84mA/μs)	25.2μA/μs~8.397mA/μs 25.2μA/μs~83.97mA/μs 25.2μA/μs~83.97mA/μs 2.52μA/μs~839.7μA/μs 900μΔ(252mA~839.7mA/μs) 90μΔ(252mA~83.97mA/μs) 9μΔ(252mA~83.97mA/μs) 900A(252mA~83.97mA/μs) 900A(25.2mA~83.97mA/μs)	42μA/μs-8.4mA/μs 420μA/μs-84mA/μs 42μA/μs-8.4mA/μs 4.2μA/μs-840μA/μs 1.5mA(420mA-840mA/μs) 150μA(42mA-84mA/μs) 1.5μA(420μA-84mA/μs) 1.5μA(420μA-84mA/μs) 1.5μA(420μA-84mA/μs)	58.8μΑ/μs-8.4mΑ/μs 58.8μΑ/μs-84mΑ/μs 58.8μΑ/μs-8.4mΑ/μs 5.8.8μΑ/μs-8.40μΑ/μs 5.88μΑ/μs-8.40μΑ/μs 2.1mΑ(588mA-840mA/μs) 210μΔ(58.8mA-8.4mA/μs) 21μΔ(58.8mA-8.4mA/μs) 210μΛ(58.8mA-8.4mA/μs) 210μΛ(58.8mA-8.4mA/μs)	75.6µA/µs~8.397m 75.6µA/µs~8.3.97m 75.6µA/µs~8.397m 7.56µA/µs~8.397n 2.7mA(756mA~839.7u 2.7µA(756mA~83.974 2.7µA(756mA~8.397m4 2.7µA(756µA~8.397m4 2.7µA(756µA~8.397m4
Setting Range (CR Mode) Accuracy of Setting ⁷⁹ Resolution METER Voltmeter Ammeter DYNAMIC MODE	Range H,M	L H M L ,,L	$\begin{array}{l} 16.8\mu\text{A}/\mu\text{s}-8.4\text{mA}/\mu\text{s} \\ 168\mu\text{A}/\mu\text{s}-8.4\text{mA}/\mu\text{s} \\ 16.8\mu\text{A}/\mu\text{s}-8.4\text{mA}/\mu\text{s} \\ 16.8\mu\text{A}/\mu\text{s}-8.4\text{mA}/\mu\text{s} \\ 1.68\mu\text{A}/\mu\text{s}-8.40\mu\text{A}/\mu\text{s} \\ \pm (10\% \text{ of set} + 25\mu\text{s}) \\ 600\mu\text{A}(16.68\text{mA}-840\text{mA}/\mu\text{s}) \\ 600\mu\text{A}(16.68\text{mA}-84\text{mA}/\mu\text{s}) \\ 600\mu\text{A}(0.1680\text{mA}-84\text{mA}/\mu\text{s}) \\ 600\pi\text{A}(0.1680\text{mA}-84\text{mA}/\mu\text{s}) \\ 600\pi\text{A}(0.01680\text{mA}-84\text{mA}/\mu\text{s}) \\ 60\pi\text{A}(0.00168\text{mA}-0.34\text{mA}/\mu\text{s}) \\ \\ \pm (0.1\% \text{ of rdg} + 0.1\% \text{ of rdg} + 1.1\% \text$	25.2μA/μs~8.397mA/μs 25.2μA/μs~8.397mA/μs 25.2μA/μs~8.397mA/μs 25.2μA/μs~8.397mA/μs 2.5.2μA/μs~839.7mA/μs 900μA(252mA~839.7mA/μs) 90μA(2.52mA~8.397mA/μs) 900μA(2.52mA~8.397mA/μs) 900μA(2.52mA~8.397mA/μs) 900μA(2.52μA~0.8397μA/μs) % of f.s)	33.6µA/µs~8.4mA/µs 33.6µA/µs~8.4mA/µs 33.6µA/µs~8.4mA/µs 33.6µA/µs~8.40µA/µs 1.2mA(336mA~8.40mA/µs) 120µA(33.6mA~8.4mA/µs) 1.2µA(336mA~8.4mA/µs) 1.2µA(336µA~8.4mA/µs) 1.2µA(336µA~8.4mA/µs)	42μΑ/μs-8.4mA/μs 420μΑ/μs-84mA/μs 42μΑ/μs-8.4mA/μs 4.2μΑ/μs-8.40μΑ/μs 1.5mA(420mA-840mA/μs) 150μA(42mA-84mA/μs) 1.3μA(420μA-84mA/μs) 1.3μA(420μA-84mA/μs) 1.5μA(420μA-84mA/μs)	25.2μA/μs~8.397mA/μs 25.2μA/μs~83.97mA/μs 25.2μA/μs~83.97mA/μs 2.52μA/μs~839.7μA/μs 900μΔ(252mA~839.7mA/μs) 90μΔ(252mA~83.97mA/μs) 9μΔ(252mA~83.97mA/μs) 900A(252mA~83.97mA/μs) 900A(25.2mA~83.97mA/μs)	42μA/μs-8.4mA/μs 420μA/μs-84mA/μs 42μA/μs-8.4mA/μs 4.2μA/μs-840μA/μs 1.5mA(420mA-840mA/μs) 150μA(42mA-84mA/μs) 1.5μA(420μA-84mA/μs) 1.5μA(420μA-84mA/μs) 1.5μA(420μA-84mA/μs)	58.8μΑ/μs-8.4mΑ/μs 58.8μΑ/μs-84mΑ/μs 58.8μΑ/μs-8.4mΑ/μs 5.8.8μΑ/μs-8.40μΑ/μs 5.88μΑ/μs-8.40μΑ/μs 2.1mΑ(588mA-840mA/μs) 210μΔ(58.8mA-8.4mA/μs) 21μΔ(58.8mA-8.4mA/μs) 210μΛ(58.8mA-8.4mA/μs) 210μΛ(58.8mA-8.4mA/μs)	75.6µA/µs~8.397m 75.6µA/µs~8.3.97m 75.6µA/µs~8.397m 7.56µA/µs~8.397n 2.7mA(756mA~839.7u 2.7µA(756mA~83.974 2.7µA(756mA~8.397m4 2.7µA(756µA~8.397m4 2.7µA(756µA~8.397m4
Setting Range (CR Mode) Accuracy of Setting [®] Resolution METER Voltmeter Ammeter DYNAMIC MODE Operation Mode	Range H,M	L H M L ,,L	$\begin{array}{l} 16.8\mu\text{A}/\mu\text{s}-8.4\text{mA}/\mu\text{s} \\ 168\mu\text{A}/\mu\text{s}-8.4\text{mA}/\mu\text{s} \\ 16.8\mu\text{A}/\mu\text{s}-8.4\text{mA}/\mu\text{s} \\ 16.8\mu\text{A}/\mu\text{s}-8.4\text{mA}/\mu\text{s} \\ 1.68\mu\text{A}/\mu\text{s}-8.40\mu\text{A}/\mu\text{s} \\ \hline \pm (10\%\text{ of set} + 25\mu\text{s}) \\ 600\mu\text{A}(168\text{mA}-840\text{mA}/\mu\text{s}) \\ 600\mu\text{A}(168\text{mA}-84\text{mA}/\mu\text{s}) \\ 60\mu\text{A}(1.68\text{mA}-84\text{mA}/\mu\text{s}) \\ 600\pi\text{A}(0.1680\text{mA}-8.4\text{mA}/\mu\text{s}) \\ 600\pi\text{A}(0.01680\text{mA}-8.4\text{mA}/\mu\text{s}) \\ \hline \pm (0.1\%\text{ of rdg} + 0.1\%\text{ t} \\ \pm (1.2\%\text{ of rdg} + 1.1\%\text{ c} \\ \hline \text{CC and CR} \end{array}$	25.2µA/µs~8.397mA/µs 252µA/µs~83.97mA/µs 25.2µA/µs~83.97mA/µs 2.52µA/µs~83.97mA/µs 900µA(252mA~83.97mA/µs) 90µA(252mA~83.97mA/µs) 900nA(252mA~83.97mA/µs) 900nA(252µA~83.97mA/µs) 90nA(25.2µA~83.97µA/µs) 90nA(25.2µA~83.97µA/µs) 90nA(5.5µA~6.397µA/µs) % of f.s)	33.6µA/µs-8.4mA/µs 33.6µA/µs-8.4mA/µs 33.6µA/µs-8.4mA/µs 33.6µA/µs-8.40µA/µs 1.2mA(336mA-840mA/µs) 120µA(33.6mA-8.4mA/µs) 1.2µA(336mA-8.4mA/µs) 1.2µA(336µA-84mA/µs) 120nA(33.6µA-8.4mA/µs) 12nA(3.36µA-0.84mA/µs)	42μΑ/μs-8.4mA/μs 420μΑ/μs-84mA/μs 42μΑ/μs-8.4mA/μs 4.2μΑ/μs-8.40μΑ/μs 1.5mA(420mA-840mA/μs) 150μA(42mA-84mA/μs) 1.3μA(420μA-84mA/μs) 1.3μA(420μA-84mA/μs) 1.5μA(420μA-84mA/μs)	25.2μA/μs~8.397mA/μs 25.2μA/μs~83.97mA/μs 25.2μA/μs~83.97mA/μs 2.52μA/μs~839.7μA/μs 90μA(252mA~839.7mA/μs) 90μA(252mA~83.97mA/μs) 9μA(2.52mA~83.97mA/μs) 900A(252mA~83.97mA/μs) 900A(25.2mA~83.97mA/μs)	42μA/μs-8.4mA/μs 420μA/μs-84mA/μs 42μA/μs-8.4mA/μs 4.2μA/μs-840μA/μs 1.5mA(420mA-840mA/μs) 150μA(42mA-84mA/μs) 1.5μA(420μA-84mA/μs) 1.5μA(420μA-84mA/μs) 1.5μA(420μA-84mA/μs)	58.8μΑ/μs-8.4mΑ/μs 58.8μΑ/μs-84mΑ/μs 58.8μΑ/μs-8.4mΑ/μs 5.8.8μΑ/μs-8.40μΑ/μs 5.88μΑ/μs-8.40μΑ/μs 2.1mΑ(588mA-840mA/μs) 210μΔ(58.8mA-8.4mA/μs) 21μΔ(58.8mA-8.4mA/μs) 210μΛ(58.8mA-8.4mA/μs) 210μΛ(58.8mA-8.4mA/μs)	75.6µA/µs~8.397m 75.6µA/µs~8.3.97m 75.6µA/µs~8.397m 7.56µA/µs~8.397n 2.7mA(756mA~839.7u 2.7µA(756mA~83.974 2.7µA(756mA~8.397m4 2.7µA(756µA~8.397m4 2.7µA(756µA~8.397m4
Setting Range (CR Mode) Accuracy of Setting* Resolution METER Voltmeter Ammeter DYNAMIC MODE Operation Mode IT & T2	Range H,M	L H M L ,,L	$\begin{array}{l} 16.8\mu\text{A}/\mu\text{s}-8.4\text{mA}/\mu\text{s} \\ 168\mu\text{A}/\mu\text{s}-8.4\text{mA}/\mu\text{s} \\ 16.8\mu\text{A}/\mu\text{s}-8.4\text{mA}/\mu\text{s} \\ 16.8\mu\text{A}/\mu\text{s}-8.4\text{mA}/\mu\text{s} \\ 1.68\mu\text{A}/\mu\text{s}-8.4\text{mA}/\mu\text{s} \\ \hline \pm (10\% \text{ of set} + 25\mu\text{s}) \\ 600\mu\text{A}(16.8\text{mA}-840\text{mA}/\mu\text{s}) \\ 600\mu\text{A}(16.8\text{mA}-84\text{mA}/\mu\text{s}) \\ 600\pi\text{A}(0.1680\text{mA}-8.4\text{mA}/\mu\text{s}) \\ 600\pi\text{A}(0.01680\text{mA}-8.4\text{mA}/\mu\text{s}) \\ 60\pi\text{A}(0.00168\text{mA}-8.4\text{mA}/\mu\text{s}) \\ \hline \pm (0.1\% \text{ of } \text{rdg} + 0.1\% \text{ of } \text{rdg} + 1.1\% \text{ of } rdg$	25.2µA/µs~8.397mA/µs 252µA/µs~83.97mA/µs 25.2µA/µs~83.97mA/µs 2.52µA/µs~83.97mA/µs 900µA(252mA~83.97mA/µs) 90µA(252mA~83.97mA/µs) 900nA(252mA~83.97mA/µs) 900nA(252µA~83.97mA/µs) 90nA(25.2µA~83.97µA/µs) 90nA(25.2µA~83.97µA/µs) 90nA(5.5µA~6.397µA/µs) % of f.s)	33.6µA/µs-8.4mA/µs 33.6µA/µs-8.4mA/µs 33.6µA/µs-8.4mA/µs 33.6µA/µs-8.40µA/µs 1.2mA(336mA-840mA/µs) 120µA(33.6mA-8.4mA/µs) 1.2µA(336mA-8.4mA/µs) 1.2µA(336µA-84mA/µs) 120nA(33.6µA-8.4mA/µs) 12nA(3.36µA-0.84mA/µs)	42μΑ/μs-8.4mA/μs 420μΑ/μs-84mA/μs 42μΑ/μs-8.4mA/μs 4.2μΑ/μs-8.40μΑ/μs 1.5mA(420mA-840mA/μs) 150μA(42mA-84mA/μs) 1.3μA(420μA-84mA/μs) 1.3μA(420μA-84mA/μs) 1.5μA(420μA-84mA/μs)	25.2μA/μs~8.397mA/μs 25.2μA/μs~83.97mA/μs 25.2μA/μs~83.97mA/μs 2.52μA/μs~839.7μA/μs 90μA(252mA~839.7mA/μs) 90μA(252mA~83.97mA/μs) 9μA(2.52mA~83.97mA/μs) 900A(252mA~83.97mA/μs) 900A(25.2mA~83.97mA/μs)	42μA/μs-8.4mA/μs 420μA/μs-84mA/μs 42μA/μs-8.4mA/μs 4.2μA/μs-840μA/μs 1.5mA(420mA-840mA/μs) 150μA(42mA-84mA/μs) 1.5μA(420μA-84mA/μs) 1.5μA(420μA-84mA/μs) 1.5μA(420μA-84mA/μs)	58.8μΑ/μs-8.4mΑ/μs 58.8μΑ/μs-84mΑ/μs 58.8μΑ/μs-8.4mΑ/μs 5.8.8μΑ/μs-8.40μΑ/μs 5.88μΑ/μs-8.40μΑ/μs 2.1mΑ(588mA-840mA/μs) 210μΔ(58.8mA-8.4mA/μs) 21μΔ(58.8mA-8.4mA/μs) 210μΛ(58.8mA-8.4mA/μs) 210μΛ(58.8mA-8.4mA/μs)	75.6µA/µs~8.397m 75.6µA/µs~8.3.97m 75.6µA/µs~8.397m 7.56µA/µs~8.397n 2.7mA(756mA~839.7u 2.7µA(756mA~83.974 2.7µA(756mA~8.397m4 2.7µA(756µA~8.397m4 2.7µA(756µA~8.397m4
Setting Range (CR Mode) Accuracy of Setting* Resolution METER Voltmeter Ammeter DYNAMIC MODE Departion Mode 11 & T2 Accuracy	Range H,M	L H M L ,L	$\begin{array}{l} 16.8\mu\text{A}/\mu\text{s}-8.4\text{mA}/\mu\text{s} \\ 168\mu\text{A}/\mu\text{s}-8.4\text{mA}/\mu\text{s} \\ 16.8\mu\text{A}/\mu\text{s}-8.4\text{mA}/\mu\text{s} \\ 16.8\mu\text{A}/\mu\text{s}-8.4\text{mA}/\mu\text{s} \\ 1.68\mu\text{A}/\mu\text{s}-8.40\mu\text{A}/\mu\text{s} \\ \hline \pm (10\% \text{ of set} + 25\mu\text{s}) \\ 600\mu\text{A}(16.8\text{mA}-84\text{omA}/\mu\text{s}) \\ 600\mu\text{A}(16.8\text{mA}-84\text{mA}/\mu\text{s}) \\ 600\pi\text{A}(0.168\text{omA}-8.4\text{mA}/\mu\text{s}) \\ 600\pi\text{A}(0.0168\text{omA}-8.4\text{mA}/\mu\text{s}) \\ 60\pi\text{A}(0.00168\text{mA}-8.4\text{mA}/\mu\text{s}) \\ \hline \pm (0.1\% \text{ of rdg} + 0.1\% \text{ of rdg} + 1.1\% \text{ of rdg} \\ \pm (1.2\% \text{ of rdg} + 1.1\% \text{ of rdg} + 1.1\% \text{ of rdg} \\ \hline \text{CC and CR} \\ 0.025\text{mS}-10\text{mS/Res} \\ 1\mu\text{S}/1\text{ms} \pm 100\text{ppm} \end{array}$	25.2μA/μs~8.397mA/μs 25.2μA/μs~8.397mA/μs 25.2μA/μs~8.397mA/μs 2.52μA/μs~83.97mA/μs 900μA(252mA~83.97mA/μs) 9μA(25.2mA~8.397mA/μs) 9μA(2.52mA~8.397mA/μs) 900πA(25.2μA~8.397mA/μs) 90πA(25.2μA~8.397mA/μs) 90πA(25.2μA~8.397μA/μs) 9πA(2.52μA~8.397μA/μs) 9πA(2.52μA~8.397μA/μs) 9πA(2.52μA~8.397μA/μs) % of f.s)	33.6µA/µs-8.4mA/µs 33.6µA/µs-8.4mA/µs 33.6µA/µs-8.4mA/µs 33.6µA/µs-8.40µA/µs 1.2mA(336mA-840mA/µs) 120µA(33.6mA-8.4mA/µs) 1.2µA(336µA-84mA/µs) 1.2µA(336µA-84mA/µs) 1.2µA(336µA-84mA/µs) 1.2µA(336µA-0.84mA/µs) 1.2µA(336µA-0.84mA/µs)	42μA/μs-8.4mA/μs 420μA/μs-84mA/μs 42μA/μs-8.4mA/μs 4.2μA/μs-840μA/μs 1.5mA(420mA-840mA/μs) 150μA(42mA-84mA/μs) 15μA(42mA-84mA/μs) 1.5μA(420μA-84mA/μs) 1.5μA(42μA-8.4mA/μs) 150πA(42μA-8.4mA/μs) 15πA(4.2μA-0.84mA/μs)	25.2µA/µs-8.397mA/µs 25.2µA/µs-83.97mA/µs 25.2µA/µs-83.97mA/µs 2.52µA/µs-839.7µA/µs 900µA(252mA-83.97mA/µs) 9µA(252mA-83.97mA/µs) 900nA(252mA-83.97mA/µs) 900nA(25.2µA-83.97mA/µs) 90nA(25.2µA-8.397mA/µs) 9nA(2.52µA-0.8397mA/µs)	42μA/μs-8.4mA/μs 420μA/μs-84mA/μs 42μA/μs-8.4mA/μs 4.2μA/μs-8.4mA/μs 1.5mA(420mA-840mA/μs) 150μA(42mA-84mA/μs) 1.5μA(420mA-84mA/μs) 1.5μA(420μA-84mA/μs) 1.5μA(42μA-8.4mA/μs) 150nA(42μA-8.4mA/μs) 15nA(4.2μA-8.4mA/μs)	58.8µA/µs-8.4mA/µs 58.8µA/µs-8.4mA/µs 58.8µA/µs-8.4mA/µs 5.88µA/µs-8.40µA/µs 2.1mA(588mA-84mA/µs) 210µA(58.8mA-84mA/µs) 21µA(588mA-84mA/µs) 21µA(588µA-84mA/µs) 21µA(588µA-0.84mA/µs)	75.6μA/μs-8.397n 75.6μA/μs-8.397n 75.6μA/μs-8.397n 7.56μA/μs-839.7μ 2.7mA(756mA-839.7h 27μA(756mA-8397m 27μA(756mA-8397m 27μA(756μA-8397m 27μA(756μA-8397m
Setting Range (CR Mode) Accuracy of Setting* Resolution METER Voltmeter Ammeter DYNAMIC MODE Depration Mode IT & T2 Accuracy Slew Rate	Range H,M Accura	L H M L ,L	$\begin{array}{l} 16.8\mu\text{A}/\mu\text{s}-8.4\text{mA}/\mu\text{s} \\ 168\mu\text{A}/\mu\text{s}-8.4\text{mA}/\mu\text{s} \\ 16.8\mu\text{A}/\mu\text{s}-8.4\text{mA}/\mu\text{s} \\ 16.8\mu\text{A}/\mu\text{s}-8.4\text{mA}/\mu\text{s} \\ 1.68\mu\text{A}/\mu\text{s}-8.40\mu\text{A}/\mu\text{s} \\ \hline \pm (10\%\text{ of set} + 25\mu\text{s}) \\ 600\mu\text{A}(168\text{mA}-840\text{mA}/\mu\text{s}) \\ 600\mu\text{A}(168\text{mA}-84\text{mA}/\mu\text{s}) \\ 600\mu\text{A}(0.168\text{mA}-84\text{mA}/\mu\text{s}) \\ 600\pi\text{A}(0.1680\text{mA}-8.4\text{mA}/\mu\text{s}) \\ 600\pi\text{A}(0.01680\text{mA}-8.4\text{mA}/\mu\text{s}) \\ \hline \pm (0.1\%\text{ of rdg} + 0.1\%\text{ of rdg} + 1.1\%\text{ of rdg} \\ \pm (1.2\%\text{ of rdg} + 1.1\%\text{ of rdg} + 1.1\%\text{ of rdg} \\ \hline \text{CC and CR} \\ 0.025\text{mS}-10\text{mS}/\text{Res} \\ 1\mu\text{S}/1\text{ms} \pm 100\text{ppm} \\ 1.68\text{mA}/\mu\text{s}-840\text{mA}/\mu\text{s} \end{array}$	25.2µA/µs~8.397mA/µs 252µA/µs~8.397mA/µs 25.2µA/µs~8.397mA/µs 25.2µA/µs~8.397mA/µs 2.52µA/µs~839.7µA/µs 900µA(252mA~839.7mA/µs) 9µA(252mA~83.97mA/µs) 900nA(252mA~83.97mA/µs) 900nA(252µA~83.97mA/µs) 90nA(25.2µA~83.97µA/µs) 90nA(25.2µA~83.97µA/µs) 6 of f.s) % of f.s) 1µs; 10mS~30S/Re: 2.52mA/µs~839.7mA/µs	33.6µA/µs-8.4mA/µs 336µA/µs-8.4mA/µs 33.6µA/µs-8.4mA/µs 33.6µA/µs-8.40µA/µs 1.2mA(336mA-840mA/µs) 120µA(33.6mA-8.4mA/µs) 1.2µA(336µA-84mA/µs) 1.2µA(336µA-84mA/µs) 120nA(33.6µA-8.4mA/µs) 12nA(3.36µA-0.84mA/µs) 3.36mA/µs-8.40mA/µs	42μA/μs-8.4mA/μs 420μA/μs-8.4mA/μs 42μA/μs-8.4mA/μs 4.2μA/μs-8.4mA/μs 1.5mA(420mA-840mA/μs) 150μA(42mA-84mA/μs) 1.5μA(42mA-84mA/μs) 1.5μA(420μA-84mA/μs) 1.5μA(42μA-3.4mA/μs) 15nA(4.2μA-3.4mA/μs) 4.2mA/μs-840mA/μs	25.2µA/µs-8.397mA/µs 25.2µA/µs-83.97mA/µs 25.2µA/µs-83.97mA/µs 2.52µA/µs-839.7µA/µs 900µA(252mA-83.97mA/µs) 9µA(252mA-83.97mA/µs) 900A(252mA-83.97mA/µs) 900A(252µA-83.97mA/µs) 900A(252µA-83.97mA/µs) 90A(252µA-0.8397mA/µs)	42μA/μs-8.4mA/μs 420μA/μs-84mA/μs 42μA/μs-8.4mA/μs 4.2μA/μs-8.4mA/μs 1.5mA(420mA-840mA/μs) 150μA(42mA-84mA/μs) 15μA(42μA-8.4mA/μs) 15μA(42μA-8.4mA/μs) 15μA(42μA-8.4mA/μs) 4.2mA/μs-840mA/μs)	58.8µA/µs-8.4mA/µs 58.8µA/µs-8.4mA/µs 58.8µA/µs-8.4mA/µs 5.88µA/µs-8.40µA/µs 2.1mA(588mA-84mA/µs) 210µA(58.8mA-84mA/µs) 21µA(5.88mA-84mA/µs) 210nA(58.8µA-94mA/µs) 210nA(58.8µA-0.84mA/µs) 5.88µA-0.84mA/µs)	75.6µA/µs-8.397n 75.6µA/µs-8.397n 75.6µA/µs-8.397n 7.56µA/µs-839.7µ 2.7mA(756mA-839.7v 270µA(75.6mA-8397m 27µA(756µA-8397m 270nA(75.6µA-8397m 27nA(756µA-8397m
Setting Range (CR Mode) Accuracy of Setting* Resolution METER Voltmeter Ammeter DYNAMIC MODE Depration Mode IT & T2 Accuracy Slew Rate	Range H,M	L H M L ,L	$\begin{array}{l} 16.8\mu\text{A}/\mu\text{s}-8.4\text{mA}/\mu\text{s} \\ 168\mu\text{A}/\mu\text{s}-8.4\text{mA}/\mu\text{s} \\ 16.8\mu\text{A}/\mu\text{s}-8.4\text{mA}/\mu\text{s} \\ 16.8\mu\text{A}/\mu\text{s}-8.4\text{mA}/\mu\text{s} \\ 1.68\mu\text{A}/\mu\text{s}-8.40\mu\text{A}/\mu\text{s} \\ \hline \pm (10\%\text{ of set} + 25\mu\text{s}) \\ 600\mu\text{A}(168\text{mA}-840\text{mA}/\mu\text{s}) \\ 600\mu\text{A}(168\text{mA}-84\text{mA}/\mu\text{s}) \\ 600\mu\text{A}(0.168\text{mA}-84\text{mA}/\mu\text{s}) \\ 600\pi\text{A}(0.1680\text{mA}-84\text{mA}/\mu\text{s}) \\ 600\pi\text{A}(0.01680\text{mA}-84\text{mA}/\mu\text{s}) \\ \hline \pm (0.1\%\text{ of rdg} + 0.1\%\text{ of rdg} + 0.1\%\text{ of rdg} \\ \pm (1.2\%\text{ of rdg} + 1.1\%\text{ of rdg} + 1.1\%\text{ of rdg} \\ \hline \text{CC and CR} \\ 0.025\text{mS}-10\text{mS}/\text{Res} \\ 1\mu\text{S}/1\text{ms} \pm 100\text{ppm} \\ \hline 1.68\text{mA}/\mu\text{s}-84\text{mA}/\mu\text{s} \\ \hline 168\mu\text{A}/\mu\text{s}-84\text{mA}/\mu\text{s} \\ \end{array}$	25.2µA/µs~8.397mA/µs 252µA/µs~8.397mA/µs 25.2µA/µs~8.397mA/µs 25.2µA/µs~8.397mA/µs 2.52µA/µs~83.97mA/µs 900µA(252mA~83.97mA/µs) 9µA(252mA~83.97mA/µs) 900nA(252mA~83.97mA/µs) 900nA(252µA~83.97mA/µs) 90nA(25.2µA~83.97µA/µs) % of f.s) 1µs; 10mS~30S/Re: 2.52mA/µs~839.7mA/µs 252µA/µs~839.7mA/µs	33.6µA/µs-8.4mA/µs 336µA/µs-8.4mA/µs 33.6µA/µs-8.4mA/µs 33.6µA/µs-8.4mA/µs 3.36µA/µs-8.40µA/µs 1.2mA(336mA-840mA/µs) 120µA(33.6mA-8.4mA/µs) 1.2µA(336mA-8.4mA/µs) 1.2µA(336µA-84mA/µs) 1.2µA(336µA-0.84mA/µs) 12nA(3.36µA-0.84mA/µs) 3.36mA/µs-8.4mA/µs	42μA/μs-8.4mA/μs 420μA/μs-8.4mA/μs 420μA/μs-8.4mA/μs 42μA/μs-8.4mA/μs 4.2μA/μs-8.4mA/μs 1.5mA(420mA-840mA/μs) 150μA(42mA-84mA/μs) 1.5μA(420μA-84mA/μs) 1.5μA(420μA-84mA/μs) 150nA(42μA-8.4mA/μs) 15nA(4.2μA-0.84mA/μs) 4.2mA/μs-840mA/μs 4.2mA/μs-840mA/μs	25.2µA/µs-8.397mA/µs 25.2µA/µs-83.97mA/µs 25.2µA/µs-83.97mA/µs 2.52µA/µs-83.97mA/µs 900µA(252mA-83.97mA/µs) 9µA(252mA-83.97mA/µs) 900A(252mA-83.97mA/µs) 900A(252µA-83.97mA/µs) 900A(252µA-83.97mA/µs) 90A(252µA-0.83.97mA/µs) 9nA(2.52µA-0.83.97mA/µs) 2.52µA-0.83.97mA/µs)	42μA/μs-8.4mA/μs 420μA/μs-84mA/μs 420μA/μs-8.4mA/μs 42μA/μs-8.4mA/μs 4.2μA/μs-8.4mA/μs 1.5mA(420mA-840mA/μs) 150μA(42mA-84mA/μs) 15μA(420μA-84mA/μs) 150nA(42μA-8.4mA/μs) 15nA(4.2μA-0.84mA/μs) 4.2mA/μs-840mA/μs	58.8µA/µs-8.4mA/µs 58.8µA/µs-8.4mA/µs 58.8µA/µs-8.4mA/µs 5.88µA/µs-8.40µA/µs 2.1mA(588mA-840mA/µs) 210µA(58.8mA-84mA/µs) 210µA(58.8mA-84mA/µs) 210nA(58.8µA-84mA/µs) 210nA(58.8µA-0.84mA/µs) 5.88µA-0.84mA/µs)	75.6µA/µs-8.397n 75.6µA/µs-8.397n 75.6µA/µs-8.397n 7.56µA/µs-8.39.7µ 2.7mA(756mA-8.39.7v 270µA(75.6mA-8.397m 27µA(756µA-8.397m 27µA(756µA-8.397m 27nA(756µA-8.397m 7.56mA/µs-8.397m
Setting Range (CR Mode) Accuracy of Setting* Resolution METER Voltmeter Ammeter DYNAMIC MODE Depration Mode IT & T2 Accuracy Slew Rate	Range H,M Accura	L H M L ,L	$\begin{array}{l} 16.8\mu\text{A}/\mu\text{s}-8.4\text{mA}/\mu\text{s} \\ 168\mu\text{A}/\mu\text{s}-8.4\text{mA}/\mu\text{s} \\ 16.8\mu\text{A}/\mu\text{s}-8.4\text{mA}/\mu\text{s} \\ 16.8\mu\text{A}/\mu\text{s}-8.4\text{mA}/\mu\text{s} \\ 1.68\mu\text{A}/\mu\text{s}-8.40\mu\text{A}/\mu\text{s} \\ \hline \pm (10\%\text{ of set} + 25\mu\text{s}) \\ 600\mu\text{A}(168\text{mA}-840\text{mA}/\mu\text{s}) \\ 600\mu\text{A}(168\text{mA}-84\text{mA}/\mu\text{s}) \\ 600\mu\text{A}(0.168\text{mA}-84\text{mA}/\mu\text{s}) \\ 600\pi\text{A}(0.1680\text{mA}-84\text{mA}/\mu\text{s}) \\ 600\pi\text{A}(0.01680\text{mA}-84\text{mA}/\mu\text{s}) \\ \hline \pm (0.1\%\text{ of rdg} + 0.1\%\text{ of rdg} + 0.1\%\text{ of rdg} \\ \pm (1.2\%\text{ of rdg} + 1.1\%\text{ of rdg} + 1.1\%\text{ of rdg} \\ \hline \text{CC and CR} \\ 0.025\text{mS}-10\text{mS}/\text{Res} \\ 1\mu\text{S}/1\text{ms} \pm 100\text{ppm} \\ \hline 1.68\text{mA}/\mu\text{s}-84\text{mA}/\mu\text{s} \\ \hline 168\mu\text{A}/\mu\text{s}-84\text{mA}/\mu\text{s} \\ \end{array}$	25.2µA/µs~8.397mA/µs 252µA/µs~8.397mA/µs 25.2µA/µs~8.397mA/µs 25.2µA/µs~8.397mA/µs 2.52µA/µs~839.7µA/µs 900µA(252mA~839.7mA/µs) 9µA(252mA~83.97mA/µs) 900nA(252mA~83.97mA/µs) 900nA(252µA~83.97mA/µs) 90nA(25.2µA~83.97µA/µs) 90nA(25.2µA~83.97µA/µs) 6 of f.s) % of f.s) 1µs; 10mS~30S/Re: 2.52mA/µs~839.7mA/µs	33.6µA/µs-8.4mA/µs 336µA/µs-8.4mA/µs 33.6µA/µs-8.4mA/µs 33.6µA/µs-8.4mA/µs 3.36µA/µs-8.40µA/µs 1.2mA(336mA-840mA/µs) 120µA(33.6mA-8.4mA/µs) 1.2µA(336mA-8.4mA/µs) 1.2µA(336µA-84mA/µs) 1.2µA(336µA-0.84mA/µs) 12nA(3.36µA-0.84mA/µs) 3.36mA/µs-8.4mA/µs	42μA/μs-8.4mA/μs 420μA/μs-8.4mA/μs 42μA/μs-8.4mA/μs 4.2μA/μs-8.4mA/μs 1.5mA(420mA-840mA/μs) 150μA(42mA-84mA/μs) 1.5μA(42mA-84mA/μs) 1.5μA(420μA-84mA/μs) 1.5μA(42μA-3.4mA/μs) 15nA(4.2μA-3.4mA/μs) 4.2mA/μs-840mA/μs	25.2µA/µs-8.397mA/µs 25.2µA/µs-83.97mA/µs 25.2µA/µs-83.97mA/µs 2.52µA/µs-839.7µA/µs 900µA(252mA-83.97mA/µs) 9µA(252mA-83.97mA/µs) 900A(252mA-83.97mA/µs) 900A(252µA-83.97mA/µs) 900A(252µA-83.97mA/µs) 90A(252µA-0.8397mA/µs)	42μA/μs-8.4mA/μs 420μA/μs-84mA/μs 420μA/μs-8.4mA/μs 42μA/μs-8.4mA/μs 4.2μA/μs-8.4mA/μs 1.5mA(420mA-840mA/μs) 150μA(42mA-84mA/μs) 15μA(420μA-84mA/μs) 150nA(42μA-8.4mA/μs) 15nA(4.2μA-0.84mA/μs) 4.2mA/μs-840mA/μs	58.8µA/µs-8.4mA/µs 58.8µA/µs-8.4mA/µs 58.8µA/µs-8.4mA/µs 5.88µA/µs-8.40µA/µs 2.1mA(588mA-84mA/µs) 210µA(58.8mA-84mA/µs) 21µA(5.88mA-84mA/µs) 210nA(58.8µA-94mA/µs) 210nA(58.8µA-0.84mA/µs) 5.88µA-0.84mA/µs)	75.6µA/µs-83.97m 75.6µA/µs-83.97m 75.6µA/µs-83.97m 7.56µA/µs-83.97.µ 2.7mA(756mA-83.97m 27µA(756mA-83.97m 27µA(756µA-83.97m 27µA(756µA-83.97m 27nA(7.56µA-8.397m 27nA(7.56µA-8.397m 7.56mA/µs-83.97m
Setting Range (CR Mode) Accuracy of Setting ²⁵ Resolution METER Voltmeter Ammeter DYNAMIC MODE Operation Mode F1 & T2 Accuracy Slew Rate (CC Mode)	Range H,M	L H M L ,L	$\begin{array}{l} 16.8\mu\text{A}/\mu\text{s}-8.4\text{mA}/\mu\text{s} \\ 168\mu\text{A}/\mu\text{s}-8.4\text{mA}/\mu\text{s} \\ 16.8\mu\text{A}/\mu\text{s}-8.4\text{mA}/\mu\text{s} \\ 16.8\mu\text{A}/\mu\text{s}-8.4\text{mA}/\mu\text{s} \\ 1.68\mu\text{A}/\mu\text{s}-8.40\mu\text{A}/\mu\text{s} \\ \hline \pm (10\%\text{ of set} + 25\mu\text{s}) \\ 600\mu\text{A}(168\text{mA}-840\text{mA}/\mu\text{s}) \\ 600\mu\text{A}(168\text{mA}-84\text{mA}/\mu\text{s}) \\ 600\mu\text{A}(0.168\text{mA}-84\text{mA}/\mu\text{s}) \\ 600\pi\text{A}(0.1680\text{mA}-84\text{mA}/\mu\text{s}) \\ 600\pi\text{A}(0.01680\text{mA}-84\text{mA}/\mu\text{s}) \\ \hline \pm (0.1\%\text{ of rdg} + 0.1\%\text{ of rdg} + 0.1\%\text{ of rdg} \\ \pm (1.2\%\text{ of rdg} + 1.1\%\text{ of rdg} + 1.1\%\text{ of rdg} \\ \hline \text{CC and CR} \\ 0.025\text{mS}-10\text{mS}/\text{Res} \\ 1\mu\text{S}/1\text{ms} \pm 100\text{ppm} \\ \hline 1.68\text{mA}/\mu\text{s}-84\text{mA}/\mu\text{s} \\ \hline 168\mu\text{A}/\mu\text{s}-84\text{mA}/\mu\text{s} \\ \end{array}$	25.2µA/µs~8.397mA/µs 252µA/µs~8.397mA/µs 25.2µA/µs~8.397mA/µs 25.2µA/µs~8.397mA/µs 2.52µA/µs~83.97mA/µs 900µA(252mA~83.97mA/µs) 9µA(252mA~83.97mA/µs) 900nA(252mA~83.97mA/µs) 900nA(252µA~83.97mA/µs) 90nA(25.2µA~83.97µA/µs) % of f.s) 1µs; 10mS~30S/Re: 2.52mA/µs~839.7mA/µs 252µA/µs~839.7mA/µs	33.6µA/µs-8.4mA/µs 336µA/µs-8.4mA/µs 33.6µA/µs-8.4mA/µs 33.6µA/µs-8.4mA/µs 3.36µA/µs-8.40µA/µs 1.2mA(336mA-84mA/µs) 120µA(33.6mA-8.4mA/µs) 1.2µA(336mA-8.4mA/µs) 1.2µA(336µA-8.4mA/µs) 1.2µA(33.6µA-8.4mA/µs) 2.2nA(33.6µA-8.4mA/µs) 3.36µA-8.4mA/µs 3.36µA-8.4mA/µs 3.36µA-8.4mA/µs	42μA/μs-8.4mA/μs 420μA/μs-8.4mA/μs 420μA/μs-8.4mA/μs 42μA/μs-8.4mA/μs 4.2μA/μs-8.4mA/μs 1.5mA(420mA-840mA/μs) 150μA(42mA-84mA/μs) 1.5μA(420μA-84mA/μs) 1.5μA(420μA-84mA/μs) 150nA(42μA-8.4mA/μs) 15nA(4.2μA-0.84mA/μs) 4.2mA/μs-840mA/μs 4.2mA/μs-840mA/μs	25.2µA/µs-8.397mA/µs 25.2µA/µs-83.97mA/µs 25.2µA/µs-83.97mA/µs 2.52µA/µs-83.97mA/µs 900µA(252mA-83.97mA/µs) 9µA(252mA-83.97mA/µs) 900A(252mA-83.97mA/µs) 900A(252µA-83.97mA/µs) 900A(252µA-83.97mA/µs) 90A(252µA-0.83.97mA/µs) 9nA(2.52µA-0.83.97mA/µs) 2.52µA-0.83.97mA/µs)	42μA/μs-8.4mA/μs 420μA/μs-8.4mA/μs 420μA/μs-8.4mA/μs 42μA/μs-8.4mA/μs 4.2μA/μs-8.4mA/μs 1.5mA(420mA-840mA/μs) 15μA(42mA-8.4mA/μs) 15μA(42μA-8.4mA/μs) 15μA(42μA-8.4mA/μs) 15μA(42μA-8.4mA/μs) 4.2μA/μs-8.4mA/μs	58.8µA/µs-8.4mA/µs 58.8µA/µs-8.4mA/µs 58.8µA/µs-8.4mA/µs 5.88µA/µs-8.40µA/µs 2.1mA(588mA-840mA/µs) 210µA(58.8mA-84mA/µs) 210µA(58.8mA-84mA/µs) 210nA(58.8µA-84mA/µs) 210nA(58.8µA-0.84mA/µs) 5.88µA-0.84mA/µs) 5.88µA-0.84mA/µs	75.6µA/µs-8.397m 75.6µA/µs-8.397m 75.6µA/µs-8.397n 7.56µA/µs-8.39.7µ 2.7mA(756mA-8.39.7h 2.7µA(756mA-8.397m 2.7µA(756µA-8.397m 2.7µA(756µA-8.397m 2.7nA(756µA-8.397m 2.7nA(756µA-8.397m 7.56mA/µs-8.39.7m 7.56mA/µs-8.39.7m
Setting Range (CR Mode) Accuracy of Setting* Resolution METER Voltmeter Ammeter DYNAMIC MODE Operation Mode II & T2 Accuracy Slew Rate (CC Mode)	Range H,M Accura	L H M L ,L	$\begin{array}{l} 16.8\mu\text{A}/\mu\text{s}-8.4\text{mA}/\mu\text{s} \\ 168\mu\text{A}/\mu\text{s}-8.4\text{mA}/\mu\text{s} \\ 16.8\mu\text{A}/\mu\text{s}-8.4\text{mA}/\mu\text{s} \\ 16.8\mu\text{A}/\mu\text{s}-8.4\text{mA}/\mu\text{s} \\ 1.68\mu\text{A}/\mu\text{s}-8.40\mu\text{A}/\mu\text{s} \\ \pm (10\%\text{ of set} + 25\mu\text{s}) \\ \pm (10\%\text{ of set} + 25\mu\text{s}) \\ 600\mu\text{A}(16.8\text{mA}-84\text{mA}/\mu\text{s}) \\ 600\mu\text{A}(16.8\text{mA}-84\text{mA}/\mu\text{s}) \\ 600\mu\text{A}(0.01680\text{mA}-8.4\text{mA}/\mu\text{s}) \\ 600\pi\text{A}(0.01680\text{mA}-8.4\text{mA}/\mu\text{s}) \\ 600\pi\text{A}(0.00168\text{mA}-8.4\text{mA}/\mu\text{s}) \\ \pm (1.2\%\text{ of rdg} + 0.1\%\text{ of rdg} + 1.1\%\text{ of rdg} \\ \pm (1.2\%\text{ of rdg} + 1.1\%\text{ of rdg} + 1.1\%\text{ of rdg} \\ 1.2\%\text{ of rdg} + 1.1\%\text{ of rdg} \\ 1.8\mu\text{A}/\mu\text{s}-800\text{mA}/\mu\text{s} \\ 1.68\mu\text{A}/\mu\text{s}-84\text{mA}/\mu\text{s} \\ 16.8\mu\text{A}/\mu\text{s}-8.4\text{mA}/\mu\text{s} \\ 16.8\mu\text{A}/\mu\text{s}-8.4\text{mA}/\mu\text{s}$	25.2µA/µs~8.397mA/µs 252µA/µs~8.397mA/µs 25.2µA/µs~8.397mA/µs 25.2µA/µs~8.397mA/µs 25.2µA/µs~83.97mA/µs 900µA(252mA~83.97mA/µs) 900µA(252mA~83.97mA/µs) 900µA(252mA~83.97mA/µs) 900µA(252mA~83.97mA/µs) 900µA(252µA~83.97mA/µs) 900µA(252µA~83.97µA/µs) 900µA(252µA~03.97µA/µs) 900µA(252µA~03.97µA/µs) 900µA(252µA~03.97µA/µs) 252µA/µs~83.97mA/µs 252µA/µs~83.97mA/µs 252µA/µs~83.97mA/µs 252µA/µs~83.97mA/µs	33.6µA/µs-8.4mA/µs 336µA/µs-8.4mA/µs 33.6µA/µs-8.4mA/µs 33.6µA/µs-8.4mA/µs 3.36µA/µs-8.40µA/µs 1.2mA(336mA-84mA/µs) 120µA(33.6mA-8.4mA/µs) 1.2µA(336mA-8.4mA/µs) 1.2µA(336µA-8.4mA/µs) 1.2µA(336µA-8.4mA/µs) 2.2nA(33.6µA-8.4mA/µs) 3.6µA-8.4mA/µs 3.6µA-8.4mA/µs 33.6µA/µs-8.4mA/µs 33.6µA/µs-8.4mA/µs	42µA/µs-8.4mA/µs 420µA/µs-8.4mA/µs 420µA/µs-8.4mA/µs 42µA/µs-8.4mA/µs 4.2µA/µs-8.4mA/µs 1.5mA(420mA-840mA/µs) 15µA(42mA-8.4mA/µs) 15µA(420mA-8.4mA/µs) 15µA(420µA-8.4mA/µs) 15µA(420µA-8.4mA/µs) 15µA(420µA-8.4mA/µs) 4.2mA/µs-8.4mA/µs 4.2mA/µs-8.4mA/µs 4.2mA/µs-8.4mA/µs 4.2µA/µs-8.4mA/µs 4.2µA/µs-8.4mA/µs	25.2µA/µs-8.397mA/µs 25.2µA/µs-8.397mA/µs 25.2µA/µs-8.397mA/µs 2.52µA/µs-83.97mA/µs 900µA(252mA-83.97mA/µs) 90µA(252mA-83.97mA/µs) 900A(252mA-83.97mA/µs) 900A(252mA-83.97mA/µs) 900A(252µA-83.97mA/µs) 900A(252µA-83.97mA/µs) 90A(252µA-0.8397mA/µs) 252µA-0.8397mA/µs) 252µA/µs-83.97mA/µs 252µA/µs-83.97mA/µs 252µA/µs-83.97mA/µs	42μA/μs-8.4mA/μs 420μA/μs-8.4mA/μs 420μA/μs-8.4mA/μs 42μA/μs-8.4mA/μs 4.2μA/μs-8.4mA/μs 1.5mA(420mA-840mA/μs) 15μA(42mA-8.4mA/μs) 15μA(42μA-8.4mA/μs) 15μA(42μA-8.4mA/μs) 15μA(42μA-8.4mA/μs) 15μA(42μA-8.4mA/μs) 4.2mA/μs-8.4mA/μs 4.2μA/μs-8.4mA/μs	58.8µA/µs-8.4mA/µs 58.8µA/µs-8.4mA/µs 58.8µA/µs-8.4mA/µs 58.8µA/µs-8.40µA/µs 2.1mA(588mA-840mA/µs) 210µA(58.8mA-8.4mA/µs) 210µA(58.8mA-8.4mA/µs) 210µA(58.8mA-8.4mA/µs) 21µA(5.88µA-8.4mA/µs) 21nA(5.88µA-0.44mA/µs) 58.8µA-0.44mA/µs 58.8µA-0.44mA/µs 58.8µA/µs-8.4mA/µs 58.8µA/µs-8.4mA/µs	75.6µA/µs-8.397m 75.6µA/µs-8.397m 75.6µA/µs-8.397m 75.6µA/µs-8.397m 7.56µA/µs-8.397m 27mA(756mA-8.397m 27µA(756mA-8.397m 27µA(756µA-8.397m 27nA(756µA-8.397m 756µA/µs-8.397m 75.6µA/µs-8.397m 75.6µA/µs-8.397m
Setting Range (CR Mode) Accuracy of Setting* Resolution METER Voltmeter Ammeter DYNAMIC MODE Operation Mode T1 & T2 Accuracy Slew Rate (CC Mode)	Range H,M	L H M L ,L	$\begin{array}{l} 16.8\mu\text{A}/\mu\text{s}-8.4\text{mA}/\mu\text{s} \\ 168\mu\text{A}/\mu\text{s}-8.4\text{mA}/\mu\text{s} \\ 16.8\mu\text{A}/\mu\text{s}-8.4\text{mA}/\mu\text{s} \\ 16.8\mu\text{A}/\mu\text{s}-8.4\text{mA}/\mu\text{s} \\ 1.68\mu\text{A}/\mu\text{s}-8.40\mu\text{A}/\mu\text{s} \\ \pm (10\% \text{ of set} + 25\mu\text{s}) \\ \frac{\pm}{(10\% \text{ of set} + 25\mu\text{s})} \\ \frac{\pm}{(10\% \text{ of set} + 25\mu\text{s})} \\ \frac{\pm}{(00\mu\text{A}(168m\text{A}-84m\text{A}/\mu\text{s})} \\ \frac{600\mu\text{A}(168m\text{A}-84m\text{A}/\mu\text{s})}{600\mu\text{A}(0.1680m\text{A}-84m\text{A}/\mu\text{s})} \\ \frac{600\mu\text{A}(0.1680m\text{A}-84m\text{A}/\mu\text{s})}{600\mu\text{A}(0.00168m\text{A}-34m\text{A}/\mu\text{s})} \\ \frac{\pm}{(1.2\% \text{ of rdg} + 0.1\% \text{ of rdg} + 0.1\% \text{ of rdg} + 1.1\% \text{ of rdg} + 1.1\% \text{ of rdg} \\ \frac{\pm}{(1.2\% \text{ of rdg} + 1.1\% \text{ of rdg} + $	25.2µA/µs~8.397mA/µs 252µA/µs~8.397mA/µs 25.2µA/µs~8.397mA/µs 25.2µA/µs~8.397mA/µs 25.2µA/µs~83.97mA/µs 900µA(252mA~83.97mA/µs) 900µA(252mA~83.97mA/µs) 900µA(252mA~83.97mA/µs) 900µA(252mA~83.97mA/µs) 900µA(252mA~83.97mA/µs) 900µA(252µA~83.97mA/µs) 900µA(252µA~83.97mA/µs) 900µA(252µA~03.97µA/µs) 900µA(252µA~03.97µA/µs) 900µA(252µA~03.97µA/µs) 252µA/µs~83.97mA/µs 25.2µA/µs~83.97mA/µs 25.2µA/µs~83.97mA/µs 25.2µA/µs~83.97mA/µs 25.2µA/µs~83.97mA/µs	33.6µA/µs-8.4mA/µs 336µA/µs-8.4mA/µs 33.6µA/µs-8.4mA/µs 33.6µA/µs-8.4mA/µs 3.36µA/µs-8.40µA/µs 1.2mA(336mA-84mA/µs) 1.2µA(3.36mA-8.4mA/µs) 1.2µA(3.36mA-8.4mA/µs) 1.2µA(3.36µA-8.4mA/µs) 1.2µA(3.36µA-8.4mA/µs) 2.2mA(3.36µA-0.84mA/µs) 3.6µA-0.84mA/µs 3.6µA-0.84mA/µs 33.6µA/µs-8.4mA/µs 33.6µA/µs-8.4mA/µs 33.6µA/µs-8.4mA/µs 33.6µA/µs-8.4mA/µs	42μA/μs-8.4mA/μs 420μA/μs-8.4mA/μs 420μA/μs-8.4mA/μs 42μA/μs-8.4mA/μs 4.2μA/μs-8.4mA/μs 1.5mA(420mA-840mA/μs) 15μA(42mA-84mA/μs) 15μA(420mA-84mA/μs) 15μA(420μA-84mA/μs) 15μA(420μA-84mA/μs) 15μA(420μA-84mA/μs) 4.2mA/μs-84mA/μs 42μA/μs-84mA/μs 420μA/μs-84mA/μs 420μA/μs-84mA/μs 420μA/μs-84mA/μs	25.2µA/µs-8.397mA/µs 25.2µA/µs-8.397mA/µs 25.2µA/µs-8.397mA/µs 25.2µA/µs-8.397mA/µs 2.52µA/µs-839.7µA/µs 900µA(252mA-83.97mA/µs) 900µA(252mA-83.97mA/µs) 900µA(252mA-83.97mA/µs) 900µA(252mA-83.97mA/µs) 900µA(252µA-83.97mA/µs) 900µA(252µA-83.97mA/µs) 900µA(252µA-83.97mA/µs) 25.2µA-0.8397mA/µs) 25.2µA/µs-83.97mA/µs 25.2µA/µs-83.97mA/µs 25.2µA/µs-83.97mA/µs 25.2µA/µs-83.97mA/µs	42μA/μs-8.4mA/μs 420μA/μs-8.4mA/μs 42μA/μs-8.4mA/μs 4.2μA/μs-8.4mA/μs 1.5mA(420mA-840mA/μs) 1.5mA(420mA-840mA/μs) 1.5μA(42mA-8.4mA/μs) 1.5μA(42μA-8.4mA/μs) 1.5μA(42μA-8.4mA/μs) 1.5μA(42μA-8.4mA/μs) 1.5μA(42μA-8.4mA/μs) 1.5μA(42μA-8.4mA/μs) 4.2μA/μs-8.4mA/μs 4.2μA/μs-8.4mA/μs 4.2μA/μs-8.4mA/μs 4.2μA/μs-8.4mA/μs	58.8µA/µs-8.4mA/µs 58.8µA/µs-8.4mA/µs 58.8µA/µs-8.4mA/µs 58.8µA/µs-8.40µA/µs 2.1mA(588mA-840mA/µs) 210µA(58.8mA-84mA/µs) 210µA(58.8mA-84mA/µs) 210µA(58.8mA-84mA/µs) 210µA(58.8µA-84mA/µs) 210µA(58.8µA-84mA/µs) 210µA(58.8µA-0.84mA/µs) 58.8µA/µs-84mA/µs 58.8µA/µs-8.4mA/µs 58.8µA/µs-8.4mA/µs 58.8µA/µs-8.4mA/µs 58.8µA/µs-8.4mA/µs	756µA/µs-83.97m 75.6µA/µs-8.397m 75.6µA/µs-8.397m 75.6µA/µs-8.397m 75.6µA/µs-839.7µ 2.7mA(756mA-839.70) 2.7mA(756mA-839.70) 2.7µA(75.6mA-83.97m 2.7µA(75.6mA-83.97m 2.7µA(75.6mA-83.97m 2.7µA(75.6mA-83.97m 2.7µA(75.6mA-8.397m 2.7µA(75.6µA-8.397m 2.7nA(7.56µA-8.397m 2.7nA(7.56µA-8.397m 7.56µA/µs-8.397m
Setting Range (CR Mode) Accuracy of Setting* Resolution METER Voltmeter Ammeter DYNAMIC MODE Deparation Mode IT & T2 Accuracy Slew Rate (CC Mode) Slew Rate (CR Mode)	Range H,M Accura	L H M L ,L	$\begin{array}{l} 16.8\mu\text{A}/\mu\text{s}-8.4\text{mA}/\mu\text{s} \\ 168\mu\text{A}/\mu\text{s}-8.4\text{mA}/\mu\text{s} \\ 16.8\mu\text{A}/\mu\text{s}-8.4\text{mA}/\mu\text{s} \\ 16.8\mu\text{A}/\mu\text{s}-8.4\text{mA}/\mu\text{s} \\ 1.68\mu\text{A}/\mu\text{s}-8.40\mu\text{A}/\mu\text{s} \\ \pm (10\% \text{ of set} + 25\mu\text{s}) \\ \frac{\pm}{(10\% \text{ of set} + 25\mu\text{s})} \\ 600\mu\text{A}(168m\text{A}-840\text{mA}/\mu\text{s}) \\ 600\mu\text{A}(168m\text{A}-84\text{mA}/\mu\text{s}) \\ 600\mu\text{A}(10.180m\text{A}-84\text{mA}/\mu\text{s}) \\ 600\pi\text{A}(0.01680\text{mA}-84\text{mA}/\mu\text{s}) \\ 60\pi\text{A}(0.001680\text{mA}-84\text{mA}/\mu\text{s}) \\ \frac{\pm}{(1.2\% \text{ of rdg}} + 0.1\% \\ \pm (1.2\% \text{ of rdg} + 1.1\% \\ \frac{\pm}{(1.2\% \text{ of rdg}} + $	25.2µA/µs~8.397mA/µs 252µA/µs~8.397mA/µs 25.2µA/µs~8.397mA/µs 25.2µA/µs~8.397mA/µs 25.2µA/µs~83.97mA/µs 900µA(252mA~83.97mA/µs) 900µA(252mA~83.97mA/µs) 900µA(252mA~83.97mA/µs) 900µA(252mA~83.97mA/µs) 900µA(252mA~83.97mA/µs) 900µA(252µa~8.397mA/µs) 900µA(252µa~8.397mA/µs) 900µA(252µa~8.397mA/µs) 80 of f.s) 1 µs ; 10mS~30S/Re: 2.52µA/µs~83.97mA/µs 25.2µA/µs~8.397mA/µs 25.2µA/µs~8.397mA/µs 25.2µA/µs~8.397mA/µs 25.2µA/µs~8.397mA/µs	33.6µA/µs-8.4mA/µs 336µA/µs-8.4mA/µs 33.6µA/µs-8.4mA/µs 33.6µA/µs-8.4mA/µs 3.36µA/µs-8.40µA/µs 1.2mA(336mA-8.40mA/µs) 120µA(33.6mA-8.4mA/µs) 1.2µA(336mA-8.4mA/µs) 1.2µA(336mA-8.4mA/µs) 1.2µA(336µa-8.4mA/µs) 2.2mA(33.6µa-8.4mA/µs) 3.6µA/µs-8.4mA/µs 33.6µA/µs-8.4mA/µs 33.6µA/µs-8.4mA/µs 33.6µA/µs-8.4mA/µs 33.6µA/µs-8.4mA/µs 33.6µA/µs-8.4mA/µs	42µA/µs-8.4mA/µs 420µA/µs-8.4mA/µs 420µA/µs-8.4mA/µs 42µA/µs-8.4mA/µs 4.2µA/µs-8.4mA/µs 1.5mA(420mA-840mA/µs) 15µA(42mA-8.4mA/µs) 15µA(420mA-84mA/µs) 15µA(420µA-8.4mA/µs) 15µA(420µA-8.4mA/µs) 15µA(420µA-8.4mA/µs) 15µA(420µA-8.4mA/µs) 4.2mA/µs-8.4mA/µs 420µA/µs-8.4mA/µs 420µA/µs-8.4mA/µs 420µA/µs-8.4mA/µs 420µA/µs-8.4mA/µs 420µA/µs-8.4mA/µs 420µA/µs-8.4mA/µs	25.2µA/µs-8.397mA/µs 25.2µA/µs-8.397mA/µs 25.2µA/µs-8.397mA/µs 2.52µA/µs-8.397mA/µs 2.52µA/µs-839.7µA/µs 900µA(252mA-83.97mA/µs) 900µA(252mA-83.97mA/µs) 900µA(252mA-83.97mA/µs) 900µA(252mA-83.97mA/µs) 900µA(252µA-83.97mA/µs) 900µA(252µA-83.97mA/µs) 900µA(252µA-83.97mA/µs) 25.2µA-0.8397mA/µs) 25.2µA/µs-83.97mA/µs 25.2µA/µs-83.97mA/µs 25.2µA/µs-83.97mA/µs 25.2µA/µs-83.97mA/µs 25.2µA/µs-83.97mA/µs 25.2µA/µs-83.97mA/µs	42µA/µs-8.4mA/µs 420µA/µs-8.4mA/µs 42µA/µs-8.4mA/µs 4.2µA/µs-8.4mA/µs 1.5mA(420mA-840mA/µs) 1.5mA(420mA-840mA/µs) 1.5µA(42mA-8.4mA/µs) 1.5µA(420µA-84mA/µs) 1.5µA(420µA-84mA/µs) 1.5µA(420µA-84mA/µs) 1.5µA(420µA-84mA/µs) 1.5µA(420µA-84mA/µs) 4.2µA/µs-84mA/µs 4.2µA/µs-8.4mA/µs 4.2µA/µs-8.4mA/µs 4.2µA/µs-8.4mA/µs 4.2µA/µs-8.4mA/µs 4.2µA/µs-8.4mA/µs 4.2µA/µs-8.4mA/µs	58.8µA/µs-8.4mA/µs 58.8µA/µs-8.4mA/µs 58.8µA/µs-8.4mA/µs 58.8µA/µs-8.40µA/µs 2.1mA(588mA-840mA/µs) 210µA(5.88mA-8.4mA/µs) 210µA(5.88mA-8.4mA/µs) 210µA(5.88mA-8.4mA/µs) 210µA(5.88µA-84mA/µs) 210µA(5.88µA-8.4mA/µs) 210µA(5.88µA-8.4mA/µs) 58.8µA/µs-8.4mA/µs 58.8µA/µs-8.4mA/µs 58.8µA/µs-8.4mA/µs 58.8µA/µs-8.4mA/µs 58.8µA/µs-8.4mA/µs 58.8µA/µs-8.4mA/µs 58.8µA/µs-8.4mA/µs	75.6µA/µs-8.397m 75.6µA/µs-8.397m 75.6µA/µs-8.397m 7.56µA/µs-8.39.7µ 2.7mA(756mA-839.70µ 2.7µA(756mA-839.70µ 2.7µA(756mA-839.70m 2.7µA(7.56µA-8.397m 2.7µA(7.56µA-8.397m 2.7µA(7.56µA-8.397m 2.7µA(7.56µA-8.397m 7.56µA/µs-8.39.70m
Setting Range (CR Mode) Accuracy of Setting* Resolution METER Voltmeter Ammeter DYNAMIC MODE Operation Mode F1 & T2 Accuracy Slew Rate (CC Mode) Slew Rate (CR Mode)	Range H,M Accura Accura	L H M L ,L	$\begin{array}{l} 16.8\mu\text{A}/\mu\text{s}-8.4\text{mA}/\mu\text{s} \\ 168\mu\text{A}/\mu\text{s}-8.4\text{mA}/\mu\text{s} \\ 16.8\mu\text{A}/\mu\text{s}-8.4\text{mA}/\mu\text{s} \\ 16.8\mu\text{A}/\mu\text{s}-8.4\text{mA}/\mu\text{s} \\ 1.68\mu\text{A}/\mu\text{s}-8.40\mu\text{A}/\mu\text{s} \\ \pm (10\% \text{ of set} + 25\mu\text{s}) \\ \frac{\pm}{(10\% \text{ of set} + 25\mu\text{s})} \\ \frac{\pm}{(10\% \text{ of set} + 25\mu\text{s})} \\ \frac{\pm}{(00\mu\text{A}(168m\text{A}-84m\text{A}/\mu\text{s})} \\ \frac{600\mu\text{A}(168m\text{A}-84m\text{A}/\mu\text{s})}{600\mu\text{A}(0.1680m\text{A}-84m\text{A}/\mu\text{s})} \\ \frac{600\mu\text{A}(0.1680m\text{A}-84m\text{A}/\mu\text{s})}{600\mu\text{A}(0.00168m\text{A}-34m\text{A}/\mu\text{s})} \\ \frac{\pm}{(1.2\% \text{ of rdg} + 0.1\% \text{ of rdg} + 0.1\% \text{ of rdg} + 1.1\% \text{ of rdg} + 1.1\% \text{ of rdg} \\ \frac{\pm}{(1.2\% \text{ of rdg} + 1.1\% \text{ of rdg} + $	25.2µA/µs~8.397mA/µs 252µA/µs~8.397mA/µs 25.2µA/µs~8.397mA/µs 25.2µA/µs~8.397mA/µs 25.2µA/µs~83.97mA/µs 900µA(252mA~83.97mA/µs) 900µA(252mA~83.97mA/µs) 900µA(252mA~83.97mA/µs) 900µA(252mA~83.97mA/µs) 900µA(252mA~83.97mA/µs) 900µA(252µA~83.97mA/µs) 900µA(252µA~83.97mA/µs) 900µA(252µA~03.97µA/µs) 900µA(252µA~03.97µA/µs) 900µA(252µA~03.97µA/µs) 252µA/µs~83.97mA/µs 25.2µA/µs~83.97mA/µs 25.2µA/µs~83.97mA/µs 25.2µA/µs~83.97mA/µs 25.2µA/µs~83.97mA/µs	33.6µA/µs-8.4mA/µs 336µA/µs-8.4mA/µs 33.6µA/µs-8.4mA/µs 33.6µA/µs-8.4mA/µs 3.36µA/µs-8.40µA/µs 1.2mA(336mA-84mA/µs) 1.2µA(3.36mA-8.4mA/µs) 1.2µA(3.36mA-8.4mA/µs) 1.2µA(3.36µA-8.4mA/µs) 1.2µA(3.36µA-8.4mA/µs) 2.2mA(3.36µA-0.84mA/µs) 3.6µA-0.84mA/µs 3.6µA-0.84mA/µs 33.6µA/µs-8.4mA/µs 33.6µA/µs-8.4mA/µs 33.6µA/µs-8.4mA/µs 33.6µA/µs-8.4mA/µs	42μA/μs-8.4mA/μs 420μA/μs-8.4mA/μs 420μA/μs-8.4mA/μs 42μA/μs-8.4mA/μs 4.2μA/μs-8.4mA/μs 1.5mA(420mA-840mA/μs) 15μA(42mA-84mA/μs) 15μA(420mA-84mA/μs) 15μA(420μA-84mA/μs) 15μA(420μA-84mA/μs) 15μA(420μA-84mA/μs) 4.2mA/μs-84mA/μs 42μA/μs-84mA/μs 420μA/μs-84mA/μs 420μA/μs-84mA/μs 420μA/μs-84mA/μs	25.2µA/µs-8.397mA/µs 25.2µA/µs-8.397mA/µs 25.2µA/µs-8.397mA/µs 25.2µA/µs-8.397mA/µs 2.52µA/µs-839.7µA/µs 900µA(252mA-83.97mA/µs) 900µA(252mA-83.97mA/µs) 900µA(252mA-83.97mA/µs) 900µA(252mA-83.97mA/µs) 900µA(252µA-83.97mA/µs) 900µA(252µA-83.97mA/µs) 900µA(252µA-83.97mA/µs) 25.2µA-0.8397mA/µs) 25.2µA/µs-83.97mA/µs 25.2µA/µs-83.97mA/µs 25.2µA/µs-83.97mA/µs 25.2µA/µs-83.97mA/µs	42μA/μs-8.4mA/μs 420μA/μs-8.4mA/μs 42μA/μs-8.4mA/μs 4.2μA/μs-8.4mA/μs 1.5mA(420mA-840mA/μs) 1.5mA(420mA-840mA/μs) 1.5μA(42mA-8.4mA/μs) 1.5μA(42μA-8.4mA/μs) 1.5μA(42μA-8.4mA/μs) 1.5μA(42μA-8.4mA/μs) 1.5μA(42μA-8.4mA/μs) 1.5μA(42μA-8.4mA/μs) 4.2μA/μs-8.4mA/μs 4.2μA/μs-8.4mA/μs 4.2μA/μs-8.4mA/μs 4.2μA/μs-8.4mA/μs	58.8µA/µs-8.4mA/µs 58.8µA/µs-8.4mA/µs 58.8µA/µs-8.4mA/µs 58.8µA/µs-8.40µA/µs 2.1mA(588mA-840mA/µs) 210µA(58.8mA-84mA/µs) 210µA(58.8mA-84mA/µs) 210µA(58.8mA-84mA/µs) 210µA(58.8µA-84mA/µs) 210µA(58.8µA-84mA/µs) 210µA(58.8µA-0.84mA/µs) 58.8µA/µs-84mA/µs 58.8µA/µs-8.4mA/µs 58.8µA/µs-8.4mA/µs 58.8µA/µs-8.4mA/µs 58.8µA/µs-8.4mA/µs	75.6µA/µs-8.397m 75.6µA/µs-8.397m 75.6µA/µs-8.397m 7.56µA/µs-8.39.7µ 2.7mA(756mA-8.39.7u 2.7µA(756mA-8.397m 2.7µA(756µA-8.397m 2.7µA(756µA-8.397m 2.7µA(756µA-8.397m) 2.7µA(756µA-8.397m) 7.56mA/µs-8.397m 7.56µA/µs-8.397m 7.56µA/µs-8.397m
Setting Range (CR Mode) Accuracy of Setting® Resolution METER Voltmeter Ammeter DYNAMIC MODE Operation Mode T1 & T2 Accuracy Slew Rate (CC Mode) Slew Rate (CR Mode)	Range H,M Accura Accura	L H M L ,L	16.8μA/μs~8.4mA/μs 16.8μA/μs~8.4mA/μs 16.8μA/μs~8.4mA/μs 16.8μA/μs~8.4mA/μs 16.8μA/μs~8.40μA/μs ±(10 % of set + 25μs) 600μA(168mA~84mA/μs) 600μA(168mA~84mA/μs) 600μA(168mA~84mA/μs) 600μA(10.1680mA~84mA/μs) 600μA(0.001680mA~8.4mA/μs) τ (0.1 % of rdg + 0.1 % 1 (1.2 % of rdg + 1.1 % CC and CR 0.025mS~10mS/Res 1μS/1ms ± 100ppm 1.68mA/μs~84mA/μs 16.8μA/μs~8.4mA/μs 16.8μA/μs~8.4mA/μs 16.8μA/μs~8.4mA/μs 16.8μA/μs~8.4mA/μs 16.8μA/μs~8.4mA/μs 16.8μA/μs~8.4mA/μs 16.8μA/μs~8.4mA/μs 16.8μA/μs~8.4mA/μs	25.2μA/μs~8.397mA/μs 25.2μA/μs~8.397mA/μs 25.2μA/μs~8.397mA/μs 25.2μA/μs~8.397mA/μs 25.2μA/μs~83.97mA/μs 900μA(252mA~839.7mA/μs) 90μA(252mA~83.97mA/μs) 900μA(252mA~83.97mA/μs) 900μA(252mA~83.97mA/μs) 900μA(252μA~83.97mA/μs) 900μA(252μA~83.97mA/μs) 900μA(252μA~83.97mA/μs) 25.2μA~0.8397μA/μs) 6 of f.s) 1μs; 10mS~30S/Res 2.52mA/μs~83.97mA/μs 25.2μA/μs~83.97mA/μs 25.2μA/μs~83.97mA/μs 25.2μA/μs~83.97mA/μs 25.2μA/μs~83.97mA/μs 25.2μA/μs~83.97mA/μs	33.6µA/µs-8.4mA/µs 33.6µA/µs-8.4mA/µs 33.6µA/µs-8.4mA/µs 33.6µA/µs-8.4mA/µs 1.2mA(336mA-840mA/µs) 120µA(33.6mA-8.4mA/µs) 120µA(33.6mA-8.4mA/µs) 120nA(33.6µA-8.4mA/µs) 12nA(3.36µA-0.34mA/µs) 12nA(3.36µA-0.34mA/µs) 33.6µA/µs-8.4mA/µs 33.6µA/µs-8.4mA/µs 33.6µA/µs-8.4mA/µs 33.6µA/µs-8.4mA/µs 33.6µA/µs-8.4mA/µs 33.6µA/µs-8.4mA/µs 33.6µA/µs-8.4mA/µs 33.6µA/µs-8.4mA/µs	42μΑ/μs-8.4mA/μs 420μΑ/μs-8.4mA/μs 420μΑ/μs-8.4mA/μs 42μΑ/μs-8.4mA/μs 4.2μΑ/μs-8.4mA/μs 1.5mA(420mA-840mA/μs) 150μΑ(42mA-84mA/μs) 15μα(420μA-84mA/μs) 15μα(420μA-84mA/μs) 15μα(42μα-8.4mA/μs) 15ηα(42μα-8.4mA/μs) 42μα/μμs-84mA/μs 420μΑ/μs-8.4mA/μs 420μΑ/μs-8.4mA/μs 42μΑ/μs-8.4mA/μs 42μΑ/μs-8.4mA/μs 42μΑ/μs-8.4mA/μs 42μΑ/μs-8.4mA/μs 42μΑ/μs-8.4mA/μs	25.2μA/μs-8.397mA/μs 25.2μA/μs-83.97mA/μs 25.2μA/μs-83.97mA/μs 25.2μA/μs-83.97mA/μs 2.52μA/μs-839.7μA/μs 900μA(252mA-83.97mA/μs) 90μA(252mA-83.97mA/μs) 900πA(252mA-83.97mA/μs) 90πA(252μA-83.97mA/μs) 90πA(252μA-83.97mA/μs) 90πA(252μA-0.8397mA/μs) 9πA(252μA-0.8397mA/μs) 25.2μA/μs-83.97mA/μs 25.2μA/μs-83.97mA/μs 25.2μA/μs-83.97mA/μs 25.2μA/μs-83.97mA/μs 25.2μA/μs-83.97mA/μs 25.2μA/μs-83.97mA/μs 25.2μA/μs-83.97mA/μs 25.2μA/μs-83.97mA/μs	42μA/μs-8.4mA/μs 420μA/μs-8.4mA/μs 420μA/μs-8.4mA/μs 42μA/μs-8.4mA/μs 4.2μA/μs-8.4mA/μs 1.5mA(420mA-840mA/μs) 15μA(42mA-8.4mA/μs) 15μA(42μA-8.4mA/μs) 15μA(42μA-8.4mA/μs) 15μA(42μA-8.4mA/μs) 15μA(42μA-8.4mA/μs) 4.2mA/μs-8.4mA/μs 420μA/μs-8.4mA/μs 420μA/μs-8.4mA/μs 42μA/μs-8.4mA/μs 42μA/μs-8.4mA/μs 42μA/μs-8.4mA/μs 42μA/μs-8.4mA/μs	58.8µA/µs-8.4mA/µs 58.8µA/µs-8.4mA/µs 58.8µA/µs-8.4mA/µs 5.88µA/µs-8.40µA/µs 2.1mA(588mA-84mA/µs) 210µA(58.8mA-84mA/µs) 210µA(58.8mA-8.4mA/µs) 210nA(58.8µA-8.4mA/µs) 210nA(58.8µA-8.4mA/µs) 210nA(58.8µA-0.54mA/µs) 5.88µA/µs-8.4mA/µs) 5.88µA/µs-8.4mA/µs 5.88µA/µs-8.4mA/µs 5.88µA/µs-8.4mA/µs 5.88µA/µs-8.4mA/µs 5.88µA/µs-8.4mA/µs 5.88µA/µs-8.4mA/µs 5.88µA/µs-8.4mA/µs	75.6µA/µs-8.397m 756µA/µs-8.397m 75.6µA/µs-8.397m 7.56µA/µs-8.39.7µ 2.7mA(756mA-839.70 2.7µA(75.6mA-8.397m 2.7µA(75.6mA-8.397m 2.7µA(75.6µA-8.397m 2.7µA(75.6µA-8.397m 2.7µA(75.6µA-8.397m 7.56µA/µs-8.397m 7.56µA/µs-8.397m 7.56µA/µs-8.397m 7.56µA/µs-8.397m 7.56µA/µs-8.397m 7.56µA/µs-8.397m
Setting Range (CR Mode) Accuracy of Setting® Resolution METER Voltmeter Ammeter DYNAMIC MODE Operation Mode T1 & T2 Accuracy Slew Rate (CC Mode) Slew Rate (CR Mode)	Range H,M Accura Accura	L H M L ,L	16.8μA/μs-8.4mA/μs 16.8μA/μs-8.4mA/μs 16.8μA/μs-8.4mA/μs 16.8μA/μs-8.4mA/μs 1.6.8μA/μs-8.40μA/μs ±(10 % of set + 25μs) 600μA(16.8mA-84mA/μs) 600μA(16.8mA-84mA/μs) 600μA(16.8mA-84mA/μs) 600μA(16.8mA-84mA/μs) 600πA(0.01680mA-8.4mA/μs) 60πA(0.00168mA-8.4mA/μs) ±(0.1 % of rdg + 0.1 9 ±(1.2 % of rdg + 1.1 9 CC and CR 0.025mS-10mS/Res 1μS/1ms ± 100ppm 1.68mA/μs-84mA/μs 16.8μA/μs-8.4mA/μs 16.8μA/μs-8.4mA/μs 16.8μA/μs-8.4mA/μs 16.8μA/μs-8.4mA/μs 16.8μA/μs-8.4mA/μs 16.8μA/μs-8.4mA/μs 16.8μA/μs-8.4mA/μs 16.8μA/μs-8.4mA/μs	25.2µA/µs~8.397mA/µs 25.2µA/µs~8.397mA/µs 25.2µA/µs~8.397mA/µs 25.2µA/µs~8.397mA/µs 25.2µA/µs~83.97mA/µs 900µA(252mA~83.97mA/µs) 90µA(252mA~83.97mA/µs) 900nA(252mA~83.97mA/µs) 900nA(252mA~83.97mA/µs) 900nA(252µA~83.97mA/µs) 900nA(25.2µA~83.97µA/µs) 6 of f.s) 1µs; 10mS~30S/Re: 2.52mA/µs~83.97mA/µs 252µA/µs~83.97mA/µs 252µA/µs~83.97mA/µs 25.2µA/µs~83.97mA/µs 25.2µA/µs~83.97mA/µs 25.2µA/µs~83.97mA/µs 25.2µA/µs~83.97mA/µs 25.2µA/µs~83.97mA/µs	33.6µA/µs-8.4mA/µs 33.6µA/µs-8.4mA/µs 33.6µA/µs-8.4mA/µs 33.6µA/µs-8.4mA/µs 1.2mA(336mA-840mA/µs) 120µA(33.6mA-8.4mA/µs) 120µA(33.6mA-8.4mA/µs) 120nA(33.6µA-8.4mA/µs) 12nA(336µA-84mA/µs) 210nA(33.6µA-8.4mA/µs) 31.6µA-0.84mA/µs 33.6µA-0.84mA/µs 33.6µA-0.84mA/µs 33.6µA/µs-8.4mA/µs 33.6µA/µs-8.4mA/µs 33.6µA/µs-8.4mA/µs 33.6µA/µs-8.4mA/µs 33.6µA/µs-8.4mA/µs 33.6µA/µs-8.4mA/µs 33.6µA/µs-8.4mA/µs 33.6µA/µs-8.4mA/µs	42μΑ/μs-8.4mA/μs 420μΑ/μs-8.4mA/μs 420μΑ/μs-8.4mA/μs 42μΑ/μs-8.4mA/μs 4.2μΑ/μs-8.4mA/μs 1.5mA(420mA-840mA/μs) 150μA(42mA-84mA/μs) 150μA(42mA-84mA/μs) 150μA(42μA-84mA/μs) 150μA(42μA-84mA/μs) 150μA(42μA-84mA/μs) 4.2mA/μs-84mA/μs 420μΑ/μs-84mA/μs 420μΑ/μs-8.4mA/μs 42μΑ/μs-8.4mA/μs 42μΑ/μs-8.4mA/μs 42μΑ/μs-8.4mA/μs 42μΑ/μs-8.4mA/μs 42μΑ/μs-8.4mA/μs	25.2μA/μs-8.397mA/μs 25.2μA/μs-83.97mA/μs 25.2μA/μs-83.97mA/μs 25.2μA/μs-83.97mA/μs 2.52μA/μs-839.7μA/μs 900μA(252mA-83.97mA/μs) 90μA(252mA-83.97mA/μs) 900πA(252mA-83.97mA/μs) 90πA(252μA-83.97mA/μs) 90πA(252μA-83.97mA/μs) 90πA(252μA-0.8397mA/μs) 9πA(252μA-0.8397mA/μs) 25.2μA/μs-83.97mA/μs 25.2μA/μs-83.97mA/μs 25.2μA/μs-83.97mA/μs 25.2μA/μs-83.97mA/μs 25.2μA/μs-83.97mA/μs 25.2μA/μs-83.97mA/μs 25.2μA/μs-83.97mA/μs 25.2μA/μs-83.97mA/μs	42μA/μs-8.4mA/μs 420μA/μs-8.4mA/μs 420μA/μs-8.4mA/μs 42μA/μs-8.4mA/μs 4.2μA/μs-8.4mA/μs 1.5mA(420mA-840mA/μs) 15μA(42mA-8.4mA/μs) 15μA(42μA-8.4mA/μs) 15μA(42μA-8.4mA/μs) 15μA(42μA-8.4mA/μs) 15μA(42μA-8.4mA/μs) 4.2mA/μs-8.4mA/μs 420μA/μs-8.4mA/μs 420μA/μs-8.4mA/μs 42μA/μs-8.4mA/μs 42μA/μs-8.4mA/μs 42μA/μs-8.4mA/μs 42μA/μs-8.4mA/μs	58.8µA/µs-8.4mA/µs 58.8µA/µs-8.4mA/µs 58.8µA/µs-8.4mA/µs 5.88µA/µs-8.40µA/µs 2.1mA(588mA-840mA/µs) 210µA(58.8mA-84mA/µs) 210µA(58.8mA-84mA/µs) 210nA(58.8µA-84mA/µs) 210nA(58.8µA-84mA/µs) 210nA(58.8µA-0.34mA/µs) 5.88µA/µs-8.4mA/µs 5.88µA/µs-8.4mA/µs 5.88µA/µs-8.4mA/µs 5.88µA/µs-8.4mA/µs 5.88µA/µs-8.4mA/µs 5.88µA/µs-8.4mA/µs 5.88µA/µs-8.4mA/µs	75.6µA/µs-8.397n 75.6µA/µs-8.397n 75.6µA/µs-8.397n 7.56µA/µs-8.39.7µ 2.7mA(756mA-839.7v 270µA(75.6mA-839.7v 27µA(75.6mA-8397n 27µA(75.6µA-8397n 27µA(75.6µA-0.8397n 7.56mA/µs-8.39.7v 7.56µA/µs-8.3.97n 7.56µA/µs-8.3.97n 7.56µA/µs-8.3.97n 7.56µA/µs-8.3.97n 7.56µA/µs-8.3.97n 7.56µA/µs-8.3.97n
Setting Range (CR Mode) Accuracy of Setting* Resolution METER Voltmeter Ammeter DYNAMIC MODE Operation Mode 11 & T2 Accuracy Slew Rate (CC Mode) Slew Rate (CR Mode) Current Accuracy PROTECTION FUNC	Range H,M Accura Accura	L H M L ,L	16.8μA/μs~8.4mA/μs 16.8μA/μs~8.4mA/μs 16.8μA/μs~8.4mA/μs 16.8μA/μs~8.4mA/μs 16.8μA/μs~8.40μA/μs ±(10 % of set + 25μs) 600μA(168mA~84mA/μs) 600μA(168mA~84mA/μs) 600μA(168mA~84mA/μs) 600μA(10.1680mA~84mA/μs) 600μA(0.001680mA~8.4mA/μs) τ (0.1 % of rdg + 0.1 % 1 (1.2 % of rdg + 1.1 % CC and CR 0.025mS~10mS/Res 1μS/1ms ± 100ppm 1.68mA/μs~84mA/μs 16.8μA/μs~8.4mA/μs 16.8μA/μs~8.4mA/μs 16.8μA/μs~8.4mA/μs 16.8μA/μs~8.4mA/μs 16.8μA/μs~8.4mA/μs 16.8μA/μs~8.4mA/μs 16.8μA/μs~8.4mA/μs 16.8μA/μs~8.4mA/μs	25.2µA/µs~8.397mA/µs 25.2µA/µs~8.397mA/µs 25.2µA/µs~8.397mA/µs 25.2µA/µs~8.397mA/µs 25.2µA/µs~83.97mA/µs 900µA(252mA~83.97mA/µs) 90µA(252mA~83.97mA/µs) 900nA(252mA~83.97mA/µs) 900nA(252mA~83.97mA/µs) 900nA(252µA~83.97mA/µs) 900nA(25.2µA~83.97µA/µs) 6 of f.s) 1µs; 10mS~30S/Re: 2.52mA/µs~83.97mA/µs 252µA/µs~83.97mA/µs 252µA/µs~83.97mA/µs 25.2µA/µs~83.97mA/µs 25.2µA/µs~83.97mA/µs 25.2µA/µs~83.97mA/µs 25.2µA/µs~83.97mA/µs 25.2µA/µs~83.97mA/µs	33.6µA/µs-8.4mA/µs 33.6µA/µs-8.4mA/µs 33.6µA/µs-8.4mA/µs 33.6µA/µs-8.4mA/µs 1.2mA(336mA-840mA/µs) 120µA(33.6mA-8.4mA/µs) 120µA(33.6mA-8.4mA/µs) 120nA(33.6µA-8.4mA/µs) 12nA(336µA-84mA/µs) 210nA(33.6µA-8.4mA/µs) 31.6µA-0.84mA/µs 33.6µA-0.84mA/µs 33.6µA-0.84mA/µs 33.6µA/µs-8.4mA/µs 33.6µA/µs-8.4mA/µs 33.6µA/µs-8.4mA/µs 33.6µA/µs-8.4mA/µs 33.6µA/µs-8.4mA/µs 33.6µA/µs-8.4mA/µs 33.6µA/µs-8.4mA/µs 33.6µA/µs-8.4mA/µs	42μΑ/μs-8.4mA/μs 420μΑ/μs-8.4mA/μs 420μΑ/μs-8.4mA/μs 42μΑ/μs-8.4mA/μs 4.2μΑ/μs-8.4mA/μs 1.5mA(420mA-840mA/μs) 150μA(42mA-84mA/μs) 150μA(42mA-84mA/μs) 150μA(42μA-84mA/μs) 150μA(42μA-84mA/μs) 150μA(42μA-84mA/μs) 4.2mA/μs-84mA/μs 420μΑ/μs-84mA/μs 420μΑ/μs-8.4mA/μs 42μΑ/μs-8.4mA/μs 42μΑ/μs-8.4mA/μs 42μΑ/μs-8.4mA/μs 42μΑ/μs-8.4mA/μs 42μΑ/μs-8.4mA/μs	25.2μA/μs-8.397mA/μs 25.2μA/μs-83.97mA/μs 25.2μA/μs-83.97mA/μs 25.2μA/μs-83.97mA/μs 2.52μA/μs-839.7μA/μs 900μA(252mA-83.97mA/μs) 90μA(252mA-83.97mA/μs) 900πA(252mA-83.97mA/μs) 90πA(252μA-83.97mA/μs) 90πA(252μA-83.97mA/μs) 90πA(252μA-0.8397mA/μs) 9πA(252μA-0.8397mA/μs) 25.2μA/μs-83.97mA/μs 25.2μA/μs-83.97mA/μs 25.2μA/μs-83.97mA/μs 25.2μA/μs-83.97mA/μs 25.2μA/μs-83.97mA/μs 25.2μA/μs-83.97mA/μs 25.2μA/μs-83.97mA/μs 25.2μA/μs-83.97mA/μs	42μA/μs-8.4mA/μs 420μA/μs-8.4mA/μs 420μA/μs-8.4mA/μs 42μA/μs-8.4mA/μs 4.2μA/μs-8.4mA/μs 1.5mA(420mA-840mA/μs) 15μA(42mA-8.4mA/μs) 15μA(42μA-8.4mA/μs) 15μA(42μA-8.4mA/μs) 15μA(42μA-8.4mA/μs) 15μA(42μA-8.4mA/μs) 4.2mA/μs-8.4mA/μs 420μA/μs-8.4mA/μs 420μA/μs-8.4mA/μs 42μA/μs-8.4mA/μs 42μA/μs-8.4mA/μs 42μA/μs-8.4mA/μs 42μA/μs-8.4mA/μs	58.8µA/µs-8.4mA/µs 58.8µA/µs-8.4mA/µs 58.8µA/µs-8.4mA/µs 5.88µA/µs-8.40µA/µs 2.1mA(588mA-840mA/µs) 210µA(58.8mA-84mA/µs) 210µA(58.8mA-84mA/µs) 210nA(58.8µA-84mA/µs) 210nA(58.8µA-84mA/µs) 210nA(58.8µA-0.34mA/µs) 5.88µA/µs-8.4mA/µs 5.88µA/µs-8.4mA/µs 5.88µA/µs-8.4mA/µs 5.88µA/µs-8.4mA/µs 5.88µA/µs-8.4mA/µs 5.88µA/µs-8.4mA/µs 5.88µA/µs-8.4mA/µs	75.6µA/µs-8.397n 75.6µA/µs-8.397n 75.6µA/µs-8.397n 7.56µA/µs-8.39.7µ 2.7mA(756mA-839.7v 270µA(75.6mA-839.7v 27µA(75.6mA-8397n 27µA(75.6µA-8397n 27µA(75.6µA-0.8397n 7.56mA/µs-8.39.7v 7.56µA/µs-8.3.97n 7.56µA/µs-8.3.97n 7.56µA/µs-8.3.97n 7.56µA/µs-8.3.97n 7.56µA/µs-8.3.97n 7.56µA/µs-8.3.97n
Setting Range (CR Mode) Accuracy of Setting* Resolution METER Voltmeter Ammeter DYNAMIC MODE Operation Mode 11 & T2 Accuracy Slew Rate (CC Mode) Slew Rate (CR Mode) Current Accuracy PROTECTION FUNC Functions GENERAL	Range H,M Accura Accura	L H M L ,L	16.8μA/μs~8.4mA/μs 168μA/μs~8.4mA/μs 16.8μA/μs~8.4mA/μs 16.8μA/μs~8.4mA/μs 1.68μA/μs~8.4mA/μs 1.68μA/μs~8.40μA/μs ±(10 % of set + 25μs) 600μA(16.8mA~8.4mA/μs) 600μA(16.8mA~8.4mA/μs) 600μA(16.8mA~8.4mA/μs) 600μA(10.88mA~8.4mA/μs) 600μA(0.1680mA~8.4mA/μs) 600μA(0.1680mA~8.4mA/μs) 60μA(0.01680mA~8.4mA/μs) 60μA(0.01680mA~8.4mA/μs) 1.62 % of rdg + 0.1 % 1.1 % of rdg + 0.1 % 1.2 % of rdg + 1.1 % 1.3 % of rdg + 1.1 % 1.4 % of rdg + 0.1 % 1.5 % of rdg + 0.1 % 1.6 % mA/μs~8.4mA/μs 1.6 % μA/μs~8.4mA/μs	25.2µA/µs~8.397mA/µs 25.2µA/µs~8.397mA/µs 25.2µA/µs~8.397mA/µs 25.2µA/µs~8.397mA/µs 25.2µA/µs~83.97mA/µs 900µA(252mA~839.7mA/µs) 90µA(252mA~83.97mA/µs) 900nA(252µA~3.397mA/µs) 900nA(252µA~3.397mA/µs) 90nA(252µA~3.397µA/µs) % of f.s) % of f.s) % of f.s) 2.52µA/µs~839.7mA/µs 252µA/µs~83.97mA/µs 252µA/µs~83.97mA/µs 252µA/µs~83.97mA/µs 25.2µA/µs~83.97mA/µs	33.6µA/µs-8.4mA/µs 33.6µA/µs-8.4mA/µs 33.6µA/µs-8.4mA/µs 33.6µA/µs-8.4mA/µs 33.6µA/µs-8.40µA/µs 1.2mA(336mA-840mA/µs) 120µA(336mA-8.4mA/µs) 120µA(336mA-8.4mA/µs) 120µA(336µA-8.4mA/µs) 120µA(336µA-8.4mA/µs) 210µA(336µA-8.4mA/µs) 32.6µA/µs-8.4mA/µs 33.6µA/µs-8.4mA/µs 33.6µA/µs-8.4mA/µs 33.6µA/µs-8.4mA/µs 33.6µA/µs-8.4mA/µs 33.6µA/µs-8.4mA/µs 33.6µA/µs-8.4mA/µs 33.6µA/µs-8.4mA/µs	42μΑ/μs-8.4mA/μs 420μΑ/μs-8.4mA/μs 420μΑ/μs-8.4mA/μs 42μΑ/μs-8.4mA/μs 4.2μΑ/μs-8.4mA/μs 1.5mA(420mA-840mA/μs) 150μA(42mA-84mA/μs) 150μA(42mA-84mA/μs) 150μA(42μA-84mA/μs) 150μA(42μA-84mA/μs) 150μA(42μA-84mA/μs) 4.2mA/μs-84mA/μs 420μΑ/μs-84mA/μs 420μΑ/μs-8.4mA/μs 42μΑ/μs-8.4mA/μs 42μΑ/μs-8.4mA/μs 42μΑ/μs-8.4mA/μs 42μΑ/μs-8.4mA/μs 42μΑ/μs-8.4mA/μs	25.2μA/μs-8.397mA/μs 25.2μA/μs-83.97mA/μs 25.2μA/μs-83.97mA/μs 25.2μA/μs-83.97mA/μs 2.52μA/μs-839.7μA/μs 900μA(252mA-83.97mA/μs) 90μA(252mA-83.97mA/μs) 900πA(252mA-83.97mA/μs) 90πA(252μA-83.97mA/μs) 90πA(252μA-83.97mA/μs) 90πA(252μA-0.8397mA/μs) 9πA(252μA-0.8397mA/μs) 25.2μA/μs-83.97mA/μs 25.2μA/μs-83.97mA/μs 25.2μA/μs-83.97mA/μs 25.2μA/μs-83.97mA/μs 25.2μA/μs-83.97mA/μs 25.2μA/μs-83.97mA/μs 25.2μA/μs-83.97mA/μs 25.2μA/μs-83.97mA/μs	42μA/μs-8.4mA/μs 420μA/μs-8.4mA/μs 420μA/μs-8.4mA/μs 42μA/μs-8.4mA/μs 4.2μA/μs-8.4mA/μs 1.5mA(420mA-840mA/μs) 15μA(42mA-8.4mA/μs) 15μA(42μA-8.4mA/μs) 15μA(42μA-8.4mA/μs) 15μA(42μA-8.4mA/μs) 15μA(42μA-8.4mA/μs) 4.2mA/μs-8.4mA/μs 420μA/μs-8.4mA/μs 420μA/μs-8.4mA/μs 42μA/μs-8.4mA/μs 42μA/μs-8.4mA/μs 42μA/μs-8.4mA/μs 42μA/μs-8.4mA/μs	58.8µA/µs-8.4mA/µs 58.8µA/µs-8.4mA/µs 58.8µA/µs-8.4mA/µs 5.88µA/µs-8.40µA/µs 2.1mA(588mA-840mA/µs) 210µA(58.8mA-84mA/µs) 210µA(58.8mA-84mA/µs) 210nA(58.8µA-84mA/µs) 210nA(58.8µA-84mA/µs) 210nA(58.8µA-0.34mA/µs) 5.88µA/µs-8.4mA/µs 5.88µA/µs-8.4mA/µs 5.88µA/µs-8.4mA/µs 5.88µA/µs-8.4mA/µs 5.88µA/µs-8.4mA/µs 5.88µA/µs-8.4mA/µs 5.88µA/µs-8.4mA/µs	75.6µA/µs-8.397m 756µA/µs-8.397m 75.6µA/µs-8.397m 7.56µA/µs-8.39.7µ 2.7mA(756mA-839.70 2.7µA(75.6mA-8.397m 2.7µA(75.6mA-8.397m 2.7µA(75.6µA-8.397m 2.7µA(75.6µA-8.397m 2.7µA(75.6µA-8.397m 7.56µA/µs-8.397m 7.56µA/µs-8.397m 7.56µA/µs-8.397m 7.56µA/µs-8.397m 7.56µA/µs-8.397m 7.56µA/µs-8.397m
Setting Range (CR Mode) Accuracy of Setting ⁷³ Resolution METER Voltmeter Ammeter DYNAMIC MODE Operation Mode T1 & T2 Accuracy Slew Rate (CC Mode) Slew Rate (CR Mode) Current Accuracy PROTECTION FUNCTIONS GENERAL Input Range	Range H,M Accura Accura	L H M L ,L	16.8μA/μs-8.4mA/μs 16.8μA/μs-8.4mA/μs 16.8μA/μs-8.4mA/μs 16.8μA/μs-8.4mA/μs 16.8μA/μs-8.40μA/μs ±(10 % of set + 25μs) 600μA(16.8mA-840mA/μs) 600μA(16.8mA-84mA/μs) 600μA(16.8mA-8.4mA/μs) 600μA(16.8mA-8.4mA/μs) 600μA(10.680m-8.4mA/μs) 600μA(0.1680m-8.4mA/μs) 600μA(0.1680m-8.4mA/μs) 600μA(0.1680m-8.4mA/μs) 600μA(0.1680m-8.4mA/μs) 16.9μA/μs-8.4mA/μs 16.9μA/μs-8.4mA/μs 16.8μA/μs-8.4mA/μs	25.2μA/μs~8.397mA/μs 25.2μA/μs~8.397mA/μs 25.2μA/μs~8.397mA/μs 25.2μA/μs~8.397mA/μs 25.2μA/μs~83.97mA/μs 25.2μA/μs~83.97mA/μs 900μA(252mA~83.97mA/μs) 90μA(252mA~83.97mA/μs) 900μA(252mA~83.97mA/μs) 900μA(252mA~83.97mA/μs) 900μA(252mA~83.97mA/μs) 900μA(252mA~83.97mA/μs) 900μA(252μA~83.97mA/μs) 900μA(252μA~83.97mA/μs) 900μA(252μA~83.97μA/μs) 6 of f.s) 252μA/μs~83.97mA/μs 252μA/μs~83.97mA/μs 252μA/μs~83.97mA/μs 252μA/μs~83.97mA/μs 25.2μA/μs~83.97mA/μs	33.6µA/µs-8.4mA/µs 33.6µA/µs-8.4mA/µs 33.6µA/µs-8.4mA/µs 33.6µA/µs-8.4mA/µs 33.6µA/µs-8.40µA/µs 1.2mA(336mA-8.40mA/µs) 1.2mA(336mA-8.40mA/µs) 1.2µA(3.36mA-8.40mA/µs) 1.2µA(3.36mA-8.40mA/µs) 1.2µA(3.36µA-8.40mA/µs) 1.2µA(3.36µA-8.40mA/µs) 33.6µA/µs-8.40mA/µs 33.6µA/µs-8.40mA/µs 33.6µA/µs-8.40mA/µs 33.6µA/µs-8.40mA/µs 33.6µA/µs-8.40mA/µs 33.6µA/µs-8.40mA/µs 33.6µA/µs-8.40mA/µs 33.6µA/µs-8.40µA/µs 13.6µA/µs-8.40µA/µs	42μΑ/μs-8.4mA/μs 420μΑ/μs-8.4mA/μs 420μΑ/μs-8.4mA/μs 42μΑ/μs-8.4mA/μs 4.2μΑ/μs-8.4mA/μs 1.5mA(420mA-840mA/μs) 1.5mA(420mA-840mA/μs) 1.5μA(42mA-8.4mA/μs) 1.5μA(420μA-84mA/μs) 1.5μA(420μA-84mA/μs) 1.5μA(420μA-84mA/μs) 1.5μA(42μA-0.84mA/μs) 1.5μA(42μA-0.84mA/μs) 4.2μA/μs-84mA/μs 4.2μA/μs-84mA/μs 4.2μA/μs-8.4mA/μs	25.2μA/μs-8.397mA/μs 25.2μA/μs-8.397mA/μs 25.2μA/μs-8.397mA/μs 25.2μA/μs-8.397mA/μs 2.52μA/μs-83.97mA/μs 900μA(252mA-83.97mA/μs) 900μA(252mA-83.97mA/μs) 900μA(252mA-83.97mA/μs) 900μA(252mA-83.97mA/μs) 900μA(252mA-83.97mA/μs) 900μA(252μA-83.97mA/μs) 25.2μA/μs-83.97mA/μs	42μΑ/μs-8.4mA/μs 420μΑ/μs-8.4mA/μs 42μΑ/μs-8.4mA/μs 42μΑ/μs-8.4mA/μs 1.5mA(420mA-840mA/μs) 1.5mA(420mA-840mA/μs) 1.5μA(42mA-84mA/μs) 1.5μA(42mA-84mA/μs) 1.5μA(42μA-84mA/μs) 1.5μA(42μA-0.84mA/μs) 1.5μA(42μA-0.84mA/μs) 1.5μA(42μA-0.84mA/μs) 1.5μA(42μA-0.84mA/μs) 1.5μA(42μA-0.84mA/μs) 1.5μA(42μA-0.84mA/μs) 4.2μA/μs-84mA/μs 4.2μA/μs-8.4mA/μs	58.8µA/µs-8.4mA/µs 58.8µA/µs-8.4mA/µs 58.8µA/µs-8.4mA/µs 5.88µA/µs-8.40µA/µs 2.1mA(588mA-840mA/µs) 2.1µA(5.88mA-84mA/µs) 2.1µA(5.88mA-8.4mA/µs) 2.1µA(5.88mA-8.4mA/µs) 2.1µA(5.88µA-8.4mA/µs) 2.1µA(5.88µA-8.4mA/µs) 2.1µA(5.88µA-0.84mA/µs) 5.88µA/µs-8.4mA/µs) 5.88µA/µs-8.4mA/µs 5.88µA/µs-8.4mA/µs 5.88µA/µs-8.4mA/µs 5.88µA/µs-8.4mA/µs 5.88µA/µs-8.4mA/µs 5.88µA/µs-8.4mA/µs 5.88µA/µs-8.4mA/µs 5.88µA/µs-8.4mA/µs 5.88µA/µs-8.4mA/µs	75.6µA/µs-8.397n 75.6µA/µs-8.397n 75.6µA/µs-8.397n 7.56µA/µs-8.39.7µ 2.7mA(756mA-839.7u 2.7µA(756mA-8397n 2.7µA(756mA-8397m 2.7µA(7.56µA-8.397m 2.7µA(7.56µA-8.397m 2.7µA(7.56µA-8.397m 7.56µA/µs-8.397n 7.56µA/µs-8.397n 7.56µA/µs-8.397n 7.56µA/µs-8.397n 7.56µA/µs-8.397n 7.56µA/µs-8.397n
Setting Range (CR Mode) Accuracy of Setting* Resolution METER Voltmeter Ammeter DYNAMIC MODE Operation Mode 11 & T2 Accuracy Slew Rate (CC Mode) Slew Rate (CR Mode) Current Accuracy PROTECTION FUNC Functions GENERAL Input Range Power(Max.)	Range H,M Accura Accura	L H M L ,L	16.8μA/μs-8.4mA/μs 16.8μA/μs-8.4mA/μs 16.8μA/μs-8.4mA/μs 16.8μA/μs-8.4mA/μs 16.8μA/μs-8.40μA/μs ±(10 % of set + 25μs) 600μA(16.8mA-840μA/μs) 600μA(16.8mA-84mA/μs) 60μA(10.180mA-84mA/μs) 60μA(10.180mA-84mA/μs) 600πA(0.01680mA-8.4mA/μs) 6πA(0.00168mA-0.34mA/μs) ±(0.1 % of rdg + 0.1 % ±(1.2 % of rdg + 1.1 % CC and CR 0.025mS-10mS/Res 1μS/1ms ± 100ppm 1.68mA/μs-84mA/μs 16.8μA/μs-8.4mA/μs	25.2μA/μs~8.397mA/μs 25.2μA/μs~8.397mA/μs 25.2μA/μs~8.397mA/μs 25.2μA/μs~8.397mA/μs 25.2μA/μs~83.97mA/μs 25.2μA/μs~83.97mA/μs 900μA(252mA~83.97mA/μs) 900μA(252mA~83.97mA/μs) 900μA(252mA~83.97mA/μs) 900μA(252mA~83.97mA/μs) 900μA(252mA~83.97mA/μs) 900μA(252mA~83.97mA/μs) 900μA(252mA~83.97mA/μs) 900μA(252mA~83.97mA/μs) 6 of f.s) 6 of f.s) 7 μs; 10mS~30S/Res 2.52μA/μs~83.97mA/μs 25.2μA/μs~83.97mA/μs	33.6µA/µs-8.4mA/µs 336µA/µs-8.4mA/µs 33.6µA/µs-8.4mA/µs 33.6µA/µs-8.4mA/µs 3.36µA/µs-8.40µA/µs 1.2mA(336mA-8.40mA/µs) 120µA(33.6mA-8.40mA/µs) 120µA(33.6mA-8.40mA/µs) 120µA(33.6mA-8.40mA/µs) 120µA(33.6µs-8.40mA/µs) 12nA(33.6µs-8.40mA/µs) 33.6µA/µs-8.40mA/µs	42μΑ/μs-8.4mA/μs 420μΑ/μs-8.4mA/μs 420μΑ/μs-8.4mA/μs 42μΑ/μs-8.4mA/μs 4.2μΑ/μs-8.4mA/μs 1.5mA(420mA-840mA/μs) 150μA(42mA-84mA/μs) 150μA(42mA-84mA/μs) 150μA(42μA-84mA/μs) 150μA(42μA-84mA/μs) 150μA(42μA-84mA/μs) 4.2mA/μs-84mA/μs 420μΑ/μs-84mA/μs 420μΑ/μs-8.4mA/μs 42μΑ/μs-8.4mA/μs 42μΑ/μs-8.4mA/μs 42μΑ/μs-8.4mA/μs 42μΑ/μs-8.4mA/μs 42μΑ/μs-8.4mA/μs	25.2μA/μs-8.397mA/μs 25.2μA/μs-83.97mA/μs 25.2μA/μs-83.97mA/μs 25.2μA/μs-83.97mA/μs 2.52μA/μs-839.7μA/μs 900μA(252mA-83.97mA/μs) 90μA(252mA-83.97mA/μs) 900πA(252mA-83.97mA/μs) 90πA(252μA-83.97mA/μs) 90πA(252μA-83.97mA/μs) 90πA(252μA-0.8397mA/μs) 9πA(252μA-0.8397mA/μs) 25.2μA/μs-83.97mA/μs 25.2μA/μs-83.97mA/μs 25.2μA/μs-83.97mA/μs 25.2μA/μs-83.97mA/μs 25.2μA/μs-83.97mA/μs 25.2μA/μs-83.97mA/μs 25.2μA/μs-83.97mA/μs 25.2μA/μs-83.97mA/μs	42μA/μs-8.4mA/μs 420μA/μs-8.4mA/μs 420μA/μs-8.4mA/μs 42μA/μs-8.4mA/μs 4.2μA/μs-8.4mA/μs 1.5mA(420mA-840mA/μs) 15μA(42mA-8.4mA/μs) 15μA(42μA-8.4mA/μs) 15μA(42μA-8.4mA/μs) 15μA(42μA-8.4mA/μs) 15μA(42μA-8.4mA/μs) 4.2mA/μs-8.4mA/μs 420μA/μs-8.4mA/μs 420μA/μs-8.4mA/μs 42μA/μs-8.4mA/μs 42μA/μs-8.4mA/μs 42μA/μs-8.4mA/μs 42μA/μs-8.4mA/μs	58.8µA/µs-8.4mA/µs 58.8µA/µs-8.4mA/µs 58.8µA/µs-8.4mA/µs 5.88µA/µs-8.40µA/µs 2.1mA(588mA-840mA/µs) 210µA(58.8mA-84mA/µs) 210µA(58.8mA-84mA/µs) 210nA(58.8µA-84mA/µs) 210nA(58.8µA-84mA/µs) 210nA(58.8µA-0.34mA/µs) 5.88µA/µs-8.4mA/µs 5.88µA/µs-8.4mA/µs 5.88µA/µs-8.4mA/µs 5.88µA/µs-8.4mA/µs 5.88µA/µs-8.4mA/µs 5.88µA/µs-8.4mA/µs 5.88µA/µs-8.4mA/µs	75.6µA/µs-8.397m 756µA/µs-8.397m 75.6µA/µs-8.397m 7.56µA/µs-8.39.7µ 2.7mA(756mA-839.70 2.7µA(75.6mA-8.397m 2.7µA(75.6mA-8.397m 2.7µA(75.6µA-8.397m 2.7µA(75.6µA-8.397m 2.7µA(75.6µA-8.397m 7.56µA/µs-8.397m 7.56µA/µs-8.397m 7.56µA/µs-8.397m 7.56µA/µs-8.397m 7.56µA/µs-8.397m 7.56µA/µs-8.397m
Setting Range (CR Mode) Accuracy of Setting® Resolution METER Voltmeter Ammeter DYNAMIC MODE Operation Mode T1 & T2 Accuracy Slew Rate (CC Mode) Current Accuracy PROTECTION FUNITY Functions GENERAL Input Range Power(Max.) Interface	Range H,M Accura Accura CTION	L H M L ,L	16.8μA/μs~8.4mA/μs 16.8μA/μs~8.4mA/μs 16.8μA/μs~8.4mA/μs 16.8μA/μs~8.4mA/μs 16.8μA/μs~8.40μA/μs ±(10 % of set + 25μs) 600μA(16.8mA~8.4mA/μs) 600μA(16.8mA~8.4mA/μs) 60μA(16.8mA~8.4mA/μs) 60μA(16.8mA~8.4mA/μs) 60μA(16.8mA~8.4mA/μs) 600πA(0.01680mA~8.4mA/μs) 60πA(0.01680mA~8.4mA/μs) 1.2 % of rdg + 0.1 % ±(1.2 % of rdg + 1.1 % 1.2 % of rdg + 1.1 % 1.3 % of rdg + 1.1 % 1.4 % of rdg + 1.1 % 1.5 % of rdg + 1.1 % 1.6 % of rdg + 1.1	25.2μA/μs~8.397mA/μs 25.2μA/μs~8.397mA/μs 25.2μA/μs~8.397mA/μs 25.2μA/μs~8.397mA/μs 25.2μA/μs~83.97mA/μs 25.2μA/μs~83.97mA/μs 900μA(252mA~83.97mA/μs) 90μA(252mA~83.97mA/μs) 90μA(252mA~83.97mA/μs) 90μA(252mA~83.97mA/μs) 90πA(25.2μA~83.97mA/μs) 90πA(25.2μA~83.97mA/μs) 90πA(25.2μA~83.97mA/μs) 9πA(25.2μA~83.97mA/μs) 25.2μA/μs~83.97mA/μs	33.6µA/µs-8.4mA/µs 33.6µA/µs-8.4mA/µs 33.6µA/µs-8.4mA/µs 33.6µA/µs-8.4mA/µs 3.36µA/µs-8.40µA/µs 1.2mA(336mA-840mA/µs) 120µA(33.6mA-8.4mA/µs) 1.2µA(336mA-8.4mA/µs) 1.2µA(336µA-8.4mA/µs) 1.2µA(336µA-8.4mA/µs) 1.2µA(336µA-0.84mA/µs) 200nA(33.6µA-0.84mA/µs) 33.6µA/µs-8.4mA/µs	42μΑ/μs-8.4mA/μs 420μΑ/μs-8.4mA/μs 420μΑ/μs-8.4mA/μs 42μΑ/μs-8.4mA/μs 4.2μΑ/μs-8.4mA/μs 1.5mA(420mA-840mA/μs) 15μA(42mA-84mA/μs) 15μA(42μα-8.4mA/μs) 15μA(42μα-8.4mA/μs) 15μA(42μα-8.4mA/μs) 15μA(42μα-8.4mA/μs) 15μA(42μα-8.4mA/μs) 4.2mA/μs-84mA/μs 420μΑ/μs-8.4mA/μs 420μΑ/μs-8.4mA/μs 42μΑ/μs-8.4mA/μs	25.2µA/µs-8.397mA/µs 25.2µA/µs-8.397mA/µs 25.2µA/µs-8.397mA/µs 25.2µA/µs-8.397mA/µs 2.52µA/µs-839.7µA/µs 900µA(252mA-83.97mA/µs) 90µA(252mA-83.97mA/µs) 900µA(252mA-83.97mA/µs) 900µA(252mA-83.97mA/µs) 900µA(252µA-83.97mA/µs) 900µA(252µA-83.97mA/µs) 900µA(252µA-83.97mA/µs) 25.2µA-0.8397mA/µs) 25.2µA/µs-83.97mA/µs	42μΑ/μs-8.4mA/μs 420μΑ/μs-8.4mA/μs 420μΑ/μs-8.4mA/μs 42μΑ/μs-8.4mA/μs 4.2μΑ/μs-8.4mA/μs 1.5mA(420mA-840mA/μs) 15μA(42mA-8.4mA/μs) 15μA(42μα-8.4mA/μs) 15μA(42μα-8.4mA/μs) 15μA(42μα-8.4mA/μs) 15μA(42μα-8.4mA/μs) 15μA(42μα-8.4mA/μs) 15μA(42μα-8.4mA/μs) 4.2μΑ/μs-8.4mA/μs 420μΑ/μs-8.4mA/μs 420μΑ/μs-8.4mA/μs 42μΑ/μs-8.4mA/μs	58.8µA/µs-8.4mA/µs 58.8µA/µs-8.4mA/µs 58.8µA/µs-8.4mA/µs 58.8µA/µs-8.40µA/µs 2.1mA(588mA-840mA/µs) 210µA(58.8mA-8.4mA/µs) 210µA(58.8mA-8.4mA/µs) 210µA(58.8mA-8.4mA/µs) 210µA(58.8µA-8.4mA/µs) 210µA(58.8µA-8.4mA/µs) 210µA(58.8µA-8.4mA/µs) 58.8µA/µs-8.4mA/µs 68.8µA/µs-8.4mA/µs	75.6µA/µs-8.397m 75.6µA/µs-8.397m 75.6µA/µs-8.397m 7.56µA/µs-8.39.7µ 2.7mA(756mA-839.70µ 2.7µA(756mA-839.70µ 2.7µA(756mA-839.70µ 2.7µA(756µA-839.70µ 2.7µA(756µA-839.70µ 2.7µA(756µA-839.70µ 2.7µA(756µA-839.70µ 2.7µA(756µA-839.70µ 2.7µA(756µA-839.70µ 2.7µA(756µA-839.70µ 2.7µA(756µA-839.70µ 2.7µA(756µA-839.70µ 2.7µA(756µA)µs-839.70µ 2.7µA(740,Sa) 2.7µA(
Setting Range (CR Mode) Accuracy of Setting* Resolution METER Voltmeter Ammeter DYNAMIC MODE Operation Mode 11 & T2 Accuracy Slew Rate (CC Mode) Slew Rate (CR Mode) Current Accuracy PROTECTION FUNC Functions GENERAL Input Range Power(Max.)	Range H,M Accura Accura CTION	L H M L ,L	16.8μA/μs-8.4mA/μs 16.8μA/μs-8.4mA/μs 16.8μA/μs-8.4mA/μs 16.8μA/μs-8.4mA/μs 16.8μA/μs-8.40μA/μs ±(10 % of set + 25μs) 600μA(16.8mA-840μA/μs) 600μA(16.8mA-84mA/μs) 60μA(10.180mA-84mA/μs) 60μA(10.180mA-84mA/μs) 60nA(0.01680mA-8.4mA/μs) 60nA(0.01680mA-8.4mA/μs) ±(0.1 % of rdg + 0.1 % ±(1.2 % of rdg + 1.1 % CC and CR 0.025mS-10mS/Res 1μS/1ms ± 100ppm 1.68mA/μs-84mA/μs 16.8μA/μs-8.4mA/μs	25.2μA/μs~8.397mA/μs 25.2μA/μs~8.397mA/μs 25.2μA/μs~8.397mA/μs 25.2μA/μs~8.397mA/μs 25.2μA/μs~83.97mA/μs 25.2μA/μs~83.97mA/μs 900μA(252mA~83.97mA/μs) 900μA(252mA~83.97mA/μs) 900μA(252mA~83.97mA/μs) 900μA(252mA~83.97mA/μs) 900μA(252mA~83.97mA/μs) 900μA(252mA~83.97mA/μs) 900μA(252mA~83.97mA/μs) 900μA(252mA~83.97mA/μs) 6 of f.s) 6 of f.s) 7 μs; 10mS~30S/Res 2.52μA/μs~83.97mA/μs 25.2μA/μs~83.97mA/μs	33.6µA/µs-8.4mA/µs 336µA/µs-8.4mA/µs 33.6µA/µs-8.4mA/µs 33.6µA/µs-8.4mA/µs 3.36µA/µs-8.40µA/µs 1.2mA(336mA-8.40mA/µs) 120µA(33.6mA-8.40mA/µs) 120µA(33.6mA-8.40mA/µs) 120µA(33.6mA-8.40mA/µs) 120µA(33.6µs-8.40mA/µs) 12nA(33.6µs-8.40mA/µs) 33.6µA/µs-8.40mA/µs	42μΑ/μs-8.4mA/μs 420μΑ/μs-8.4mA/μs 420μΑ/μs-8.4mA/μs 42μΑ/μs-8.4mA/μs 4.2μΑ/μs-8.4mA/μs 1.5mA(420mA-840mA/μs) 1.5mA(420mA-840mA/μs) 1.5μA(42mA-8.4mA/μs) 1.5μA(420μA-84mA/μs) 1.5μA(420μA-84mA/μs) 1.5μA(420μA-84mA/μs) 1.5μA(42μA-0.84mA/μs) 1.5μA(42μA-0.84mA/μs) 4.2μA/μs-84mA/μs 4.2μA/μs-84mA/μs 4.2μA/μs-8.4mA/μs	25.2μA/μs-8.397mA/μs 25.2μA/μs-8.397mA/μs 25.2μA/μs-8.397mA/μs 25.2μA/μs-8.397mA/μs 2.52μA/μs-83.97mA/μs 900μA(252mA-83.97mA/μs) 900μA(252mA-83.97mA/μs) 900μA(252mA-83.97mA/μs) 900μA(252mA-83.97mA/μs) 900μA(252mA-83.97mA/μs) 900μA(252μA-83.97mA/μs) 25.2μA/μs-83.97mA/μs	42μΑ/μs-8.4mA/μs 420μΑ/μs-8.4mA/μs 42μΑ/μs-8.4mA/μs 42μΑ/μs-8.4mA/μs 1.5mA(420mA-840mA/μs) 1.5mA(420mA-840mA/μs) 1.5μA(42mA-84mA/μs) 1.5μA(42mA-84mA/μs) 1.5μA(42μA-84mA/μs) 1.5μA(42μA-0.84mA/μs) 1.5μA(42μA-0.84mA/μs) 1.5μA(42μA-0.84mA/μs) 1.5μA(42μA-0.84mA/μs) 1.5μA(42μA-0.84mA/μs) 1.5μA(42μA-0.84mA/μs) 4.2μA/μs-84mA/μs 4.2μA/μs-8.4mA/μs	58.8µA/µs-8.4mA/µs 58.8µA/µs-8.4mA/µs 58.8µA/µs-8.4mA/µs 5.88µA/µs-8.40µA/µs 2.1mA(588mA-840mA/µs) 2.1µA(5.88mA-84mA/µs) 2.1µA(5.88mA-8.4mA/µs) 2.1µA(5.88mA-8.4mA/µs) 2.1µA(5.88µA-8.4mA/µs) 2.1µA(5.88µA-8.4mA/µs) 2.1µA(5.88µA-0.84mA/µs) 5.88µA/µs-8.4mA/µs) 5.88µA/µs-8.4mA/µs 5.88µA/µs-8.4mA/µs 5.88µA/µs-8.4mA/µs 5.88µA/µs-8.4mA/µs 5.88µA/µs-8.4mA/µs 5.88µA/µs-8.4mA/µs 5.88µA/µs-8.4mA/µs 5.88µA/µs-8.4mA/µs 5.88µA/µs-8.4mA/µs	75.6µA/µs-8.397m 75.6µA/µs-8.397m 75.6µA/µs-8.397m 7.56µA/µs-8.39.7µ 2.7mA(756mA-839.7µ 2.7µA(756mA-839.7µ 2.7µA(756mA-8397m 2.7µA(756µA-8.397m 2.7µA(7.56µA-8.397m 2.7µA(7.56µA-8.397m 2.7µA(7.56µA-8.397m 7.56µA/µs-8.397m 7.56µA/µs-8.397m 7.56µA/µs-8.397m 7.56µA/µs-8.397m 7.56µA/µs-8.397m 7.56µA/µs-8.397m 7.56µA/µs-8.397m

Simply Reliable | Good Will Instrument Co., Ltd. | Simply Reliable

Note: *1. Full scale of H range

- *2. Vin: input terminal voltage of electronic load
- *3. M range applies to the full scale of H range
- *4. Siemens[S] = Input current[A]/Input voltage[V] = $1/\text{resistance}[\Omega]$
- *5. Converted value at the input current. At the input current. It is not applied for the condition of the parallel operation.
- *6. set = Vin/Rset
- *7. At the sensing point during remote sensing under the operating range of the input voltage. It is also applied for the condition of the parallel operation.
- *8. It is not applied for the condition of the parallel operation.
- *9. Time to reach from 10 % to 90 % when the current is varied from 2 % to 100 % (20 % to 100 % in M range) of the rated current.

ORDERING INFORMATION

PEL-3021	(150V/35A/175W) Single-Channel Programmable D.C. Electronic Load
PEL-3041	(150V/70A/350W) Single-Channel Programmable D.C. Electronic Load
PEL-3111	(150V/210A/1050W) Single-Channel Programmable D.C. Electronic Load
PEL-3211	(150V/420A/2100W) Single-Channel Programmable D.C. Electronic Load
PEL-3212	(150V/420A/2100W) Single-Channel Programmable D.C. Electronic Load
PEL-3322	(150V/630A/3150W) Single-Channel Programmable D.C. Electronic Load
PEL-3323	(150V/630A/3150W) Single-Channel Programmable D.C. Electronic Load
PEL-3424	(150V/840A/4200W) Single-Channel Programmable D.C. Electronic Load
PEL-3533	(150V/1050A/5250W) Single-Channel Programmable D.C. Electronic Load
PEL-3535	(150V/1050A/5250W) Single-Channel Programmable D.C. Electronic Load
PEL-3744	(150V/1470A/7350W) Single-Channel Programmable D.C. Electronic Load
PEL-3955	(150V/1890A/9450W) Single-Channel Programmable D.C. Electronic Load
PEL-3021H	(800V/8.75A/175W) Single-Channel Programmable D.C. Electronic Load
PEL-3041H	(800V/17.5A/350W) Single-Channel Programmable D.C. Electronic Load
PEL-3111H	(800V/52.5A/1050W) Single-Channel Programmable D.C. Electronic Load
PEL-3211H	(800V/105A/2100W) Single-Channel Programmable D.C. Electronic Load
PEL-3212H	(800V/105A/2100W) Single-Channel Programmable D.C. Electronic Load
PEL-3322H	(800V/157.5A/3150W) Single-Channel Programmable D.C. Electronic Load
PEL-3323H	(800V/157.5A/3150W) Single-Channel Programmable D.C. Electronic Load
PEL-3424H	(800V/210A/4200W) Single-Channel Programmable D.C. Electronic Load
PEL-3533H	(800V/262.5A/5250W) Single-Channel Programmable D.C. Electronic Load
PEL-3535H	(800V/262.5A/5250W) Single-Channel Programmable D.C. Electronic Load
PEL-3744H	(800V/367.5A/7350W) Single-Channel Programmable D.C. Electronic Load
PEL-3955H	(800V/472.5A/9450W) Single-Channel Programmable D.C. Electronic Load
	. , , , ,

ACCESSORIES

Quick Start Guide

CD (User Manual/Programming Manual)

Power Cord

PEL-011 Load Input Terminal Cover

PEL-012 Terminal Fittings Kits

PEL-013 Flexible Terminal Cover

PEL-014 J1/J2 Protection Plug

Front Terminal Washers

GTL-255 Frame Link Cable 300mm

OPTIONAL ASSESSORIES

CR123A 3V Lithium Battery for Clock.

GRA-413 Rack Mount Bracket for Booster PEL-3211(H) (EIA+JIS)

GRA-414-E Rack Mount Frame for PEL-3021 (H), PEL-3041 (H), PEL-3111 (H)/EIA

GRA-414-J Rack Mount Frame for PEL-3021(H), PEL-3041(H), PEL-3111(H)/JIS

GTL-248 GPIB Cable, 2.0m

GTL-246 USB Cable Type A- Type B

PEL-010 Dust Filter

PEL-004 GPIB Option

PEL-005 Connect Cu Plate PEL-006 Connect Cu Plate

PEL-006 Connect Cu Plate Connect Cu Plate

PEL-008 Connect Cu Plate

PEL-009 Connect Cu Plate

FREE DOWNLOAD

Driver LabView Driver

Specifications subject to change without notice.

PEL-3000/3000HGD1BH

PEL-3000 SERIES

PEL-3212(H)





PEL-3323(H)

PEL-3424(H)

PEL-3535(H)

Good Will Instrument Co., Ltd. | Simply Reliable | Good Will Instrument Co., Ltd. |